

#### OFFICIAL STATEMENT

Dated March 19, 2013

Ratings: S&P: "AAA" Fitch: "AA+"

(see "OTHER INFORMATION

- Ratings" herein)

#### **NEW ISSUE - Book-Entry-Only**

In the opinion of Bond Counsel, interest on the Bonds will be excludable from gross income for federal income tax purposes under statutes, regulations, published rulings and court decisions existing on the date thereof, subject to the matters described under "TAX MATTERS" herein, including the alternative minimum tax on corporations.

# THE BONDS **HAVE NOT BEEN** DESIGNATED AS "QUALIFIED TAX-EXEMPT OBLIGATIONS" FOR FINANCIAL INSTITUTIONS

## \$11,240,000 CITY OF GRAND PRAIRIE, TEXAS (Dallas, Tarrant and Ellis Counties) GENERAL OBLIGATION REFUNDING AND IMPROVEMENT BONDS, SERIES 2013

**Dated Date: April 1, 2013**Interest to accrue from Delivery Date

Due: February 15, as shown on page 2 hereof

PAYMENT TERMS. . . Interest on the \$11,240,000 City of Grand Prairie, Texas, General Obligation Refunding and Improvement Bonds, Series 2013 (the "Bonds", and together with the City of Grand Prairie, Texas, Combination Tax and Revenue Certificates of Obligation, Series 2013 [the "Certificates"] being offered herein, collectively, the "Obligations") will accrue from the "Delivery Date", estimated to be April 18, 2013, will be payable February 15 and August 15 of each year commencing February 15, 2014 until maturity or prior redemption, and will be calculated on the basis of a 360-day year consisting of twelve 30-day months. The definitive Bonds will be initially registered and delivered only to Cede & Co., the nominee of The Depository Trust Company, New York, New York ("DTC") pursuant to the Book-Entry-Only System described herein. Beneficial ownership of the Bonds may be acquired in denominations of \$5,000 or integral multiples thereof within a stated maturity. No physical delivery of the Bonds will be made to the beneficial owners thereof. Principal of, premium, if any, and interest on the Bonds will be payable by the Paying Agent/Registrar to Cede & Co., which will make distribution of the amounts so paid to the participating members of DTC for subsequent payment to the beneficial owners of the Bonds. See "THE OBLIGATIONS - Book-Entry-Only System" herein. The initial Paying Agent/Registrar is The Bank of New York Mellon Trust Company, N.A., Dallas, Texas (see "THE OBLIGATIONS - Paying Agent/Registrar").

**AUTHORITY FOR ISSUANCE.**.. The Bonds are issued pursuant to the Constitution and general laws of the State of Texas (the "State"), including particularly Texas Government Code, Chapters 1207 and 1331, as amended, and an election held on November 6, 2001 and passed by a majority of the participating voters, and are direct obligations of the City of Grand Prairie, Texas (the "City"), payable from a continuing ad valorem tax levied on all taxable property within the City, within the limits prescribed by law, as provided in the ordinance authorizing the Bonds (the "Bond Ordinance") (see "THE OBLIGATIONS - Authority for Issuance of the Bonds").

**PURPOSE...** Proceeds from the sale of the Bonds will be used for (i) refunding a portion of the City's outstanding debt as shown on Schedule I hereto, for a debt service savings, (ii) constructing and improving streets, (iii) constructing, acquiring, improving and equipping of public safety improvements and facilities (police and fire fighting) including ambulances, fire engines, ladder and tank trucks, emergency warning system improvements, communications system improvements and improvements to the City's automobile pound and the acquisition of a site or sites for such public safety improvements and (iv) paying costs of issuing the Bonds.

#### **CUSIP PREFIX: 386138**

## MATURITY SCHEDULE & 9 DIGIT CUSIP

See Schedule on Page 2

SEPARATE ISSUES...The Bonds are being offered by the City concurrently with the Certificates under a common Official Statement. The Bonds and the Certificates are separate and distinct securities offerings being issued and sold independently except for the common Official Statement, and, while the Obligations share certain common attributes, each issue is separate from the other and should be reviewed and analyzed independently, including the type of obligation being offered, its terms for payment, the security for its payment, the rights of the holders, the federal, state or local tax consequences of the purchase, ownership or disposition of the Obligations and other features.

**LEGALITY**... The Bonds are offered for delivery when, as and if issued and received by the initial purchaser of the Bonds (the "Initial Purchaser of the Bonds") and subject to the approving opinion of the Attorney General of Texas and the opinion of Fulbright & Jaworski L.L.P., Bond Counsel, Dallas, Texas (see Appendix C, "Forms of Bond Counsel's Opinions").

DELIVERY... It is expected that the Bonds will be available for delivery through DTC on April 18, 2013.

**BOSC, Inc.**A subsidiary of BOK Financial Corporation

#### MATURITY SCHEDULE

**CUSIP Prefix: 386138** (1)

Principal Amount	Maturity Date	Interest Rate	Initial Yield	CUSIP Suffix <sup>(1)</sup>
\$ 1,470,000	2/15/2014	3.000%	0.250%	KZ3
1,610,000	2/15/2015	3.000%	0.350%	LA7
1,655,000	2/15/2016	1.500%	0.500%	LB5
1,645,000	2/15/2017	3.000%	0.650%	LC3
580,000	2/15/2018	1.500%	0.950%	LD1
485,000	2/15/2019	1.500%	1.250%	LE9
485,000	2/15/2020	2.000%	1.550%	LF6
310,000	2/15/2021	2.000%	1.800%	LG4
315,000	2/15/2022	2.250%	2.050%	LH2
325,000	2/15/2023	2.500%	2.250%	LJ8
330,000	2/15/2024	2.250%	2.450%	LK5
340,000	2/15/2025	2.500%	2.650%	LL3
190,000	2/15/2026	2.750%	2.900%	LM1
195,000	2/15/2027	3.000%	3.050%	LN9
200,000	2/15/2028	3.000%	3.150%	LP4
205,000	2/15/2029	3.000%	3.182%	LQ2
215,000	2/15/2030	3.125%	3.222%	LR0
220,000	2/15/2031	3.125%	3.293%	LS8
230,000	2/15/2032	3.250%	3.340%	LT6
235,000	2/15/2033	3.250%	3.389%	LU3

## (Interest to accrue from delivery date.)

(1) CUSIP is a registered trademark of the American Bankers Association. CUSIP data herein is provided by CUSIP Global Services, managed by Standard & Poor's Financial Services LLC on behalf of the American Bankers Association. This data is not intended to create a database and does not serve in any way as a substitute for the CUSIP Services. The City, the Financial Advisor and the Initial Purchaser take no responsibility for the accuracy of such numbers.

**OPTIONAL REDEMPTION...** The City reserves the right, at its option, to redeem Bonds having stated maturities on and after February 15, 2024, in whole or in part in principal amounts of \$5,000 or any integral multiple thereof, on February 15, 2023, or any date thereafter, at the par value thereof plus accrued interest to the date of redemption (see "THE OBLIGATIONS - Optional Redemption of the Obligations").



#### OFFICIAL STATEMENT

Dated March 19, 2013

Ratings: S&P: "AAA" Fitch: "AA+"

(see "OTHER INFORMATION -

Ratings" herein)

#### **NEW ISSUE - Book-Entry-Only**

In the opinion of Bond Counsel, interest on the Certificates will be excludable from gross income for federal income tax purposes under statutes, regulations, published rulings and court decisions existing on the date thereof, subject to the matters described under "TAX MATTERS" herein, including the alternative minimum tax on corporations.

# THE CERTIFICATES **HAVE NOT BEEN** DESIGNATED AS "QUALIFIED TAX-EXEMPT OBLIGATIONS" FOR FINANCIAL INSTITUTIONS

## \$11,650,000 CITY OF GRAND PRAIRIE, TEXAS (Dallas, Tarrant and Ellis Counties) COMBINATION TAX AND REVENUE CERTIFICATES OF OBLIGATION, SERIES 2013

Dated Date: April 1, 2013 Due: February 15, as shown on page 4 hereof

Interest to accrue from Delivery Date

PAYMENT TERMS. . . Interest on the \$11,650,000 City of Grand Prairie, Texas, Combination Tax and Revenue Certificates of Obligation, Series 2013 (the "Certificates", and together with the City of Grand Prairie, Texas, General Obligation Refunding and Improvement Bonds, Series 2013 [the "Bonds"] being offered herein, collectively the "Obligations") will accrue from the "Delivery Date", estimated to be April 18, 2013, and will be payable February 15 and August 15 of each year commencing February 15, 2014 until maturity or prior redemption, and will be calculated on the basis of a 360-day year consisting of twelve 30-day months. The definitive Certificates will be initially registered and delivered only to Cede & Co., the nominee of The Depository Trust Company, New York, New York ("DTC") pursuant to the Book-Entry-Only System described herein. Beneficial ownership of the Certificates may be acquired in denominations of \$5,000 or integral multiples thereof within a stated maturity. No physical delivery of the Certificates will be made to the beneficial owners thereof. Principal of, premium, if any, and interest on the Certificates will be payable by the Paying Agent/Registrar to Cede & Co., which will make distribution of the amounts so paid to the participating members of DTC for subsequent payment to the beneficial owners of the Certificates. See "THE OBLIGATIONS - Book-Entry-Only System" herein. The initial Paying Agent/Registrar is The Bank of New York Mellon Trust Company, N.A., Dallas, Texas (see "THE OBLIGATIONS - Paying Agent/Registrar").

**AUTHORITY FOR ISSUANCE...** The Certificates are issued pursuant to the Constitution and general laws of the State, particularly Subchapter C of Chapter 271, Texas Local Government Code, as amended, and constitute direct obligations of the City, payable from a combination of (i) the levy and collection of a direct and continuing ad valorem tax, within the limits prescribed by law, on all taxable property located within the City of Grand Prairie, Texas (the "City"), and (ii) a limited pledge of \$2,500 of the net revenues of the City's water and wastewater system, as provided in the ordinance authorizing the Certificates (the "Certificate Ordinance") (see "The Obligations - Authority for Issuance of the Certificates").

**PURPOSE.** . . Proceeds from the sale of the Certificates will be used for the purpose of paying contractual obligations to be incurred for (i) constructing street improvements, including drainage, landscaping, curbs, gutters, sidewalks, signage, traffic signalization and street noise abatement incidental thereto and the acquisition of land and rights-of-way therefor, (ii) acquiring, constructing, improving and equipping municipal park and recreational facilities, police facilities, fire-fighting facilities, library facilities, a municipal animal shelter and the City Hall complex, (iii) acquiring vehicles for the police department and the fire department and (iv) professional services rendered in connection therewith.

## CUSIP PREFIX: 386138

## MATURITY SCHEDULE & 9 DIGIT CUSIP

See Schedule on Page 4

SEPARATE ISSUES...The Certificates are being offered by the City concurrently with the Bonds under a common Official Statement. The Certificates and the Bonds are separate and distinct securities offerings being issued and sold independently except for the common Official Statement, and, while the Obligations share certain common attributes, each issue is separate from the other and should be reviewed and analyzed independently, including the type of obligation being offered, its terms for payment, the security for its payment, the rights of the holders, the federal, state or local tax consequences of the purchase, ownership or disposition of the Obligations and other features.

**LEGALITY...** The Certificates are offered for delivery when, as and if issued and received by the initial purchaser of the Certificates (the "Initial Purchaser of the Certificates") and subject to the approving opinion of the Attorney General of Texas and the opinion of Fulbright & Jaworski L.L.P., Bond Counsel, Dallas, Texas (see Appendix C, "Forms of Bond Counsel's Opinions").

**DELIVERY...** It is expected that the Certificates will be available for delivery through DTC on April 18, 2013.

#### MATURITY SCHEDULE

CUSIP Prefix: 386138<sup>(1)</sup>

	ncipal nount	Maturity Date	Interest Rate	Initial Yield	CUSIP Suffix <sup>(1)</sup>
\$	630,000	2/15/2014	3.000%	0.300%	LV1
,	745,000	2/15/2015	2.000%	0.410%	LW9
,	755,000	2/15/2016	2.000%	0.560%	LX7
,	775,000	2/15/2017	2.000%	0.700%	LY5
,	790,000	2/15/2018	2.000%	1.000%	LZ2
:	805,000	2/15/2019	2.000%	1.200%	MA6
:	830,000	2/15/2020	3.000%	1.500%	MB4
4	405,000	2/15/2021	3.000%	1.750%	MC2
4	420,000	2/15/2022	3.000%	1.950%	MD0
4	430,000	2/15/2023	3.000%	2.100%	ME8
4	445,000	2/15/2024	2.500%	2.500%	MF5
4	455,000	2/15/2025	2.625%	2.700%	MG3
4	470,000	2/15/2026	2.750%	2.900%	MH1
4	480,000	2/15/2027	3.000%	3.000%	MJ7
4	495,000	2/15/2028	3.000%	3.050%	MK4
:	510,000	2/15/2029	3.000%	3.100%	ML2
:	525,000	2/15/2030	3.000%	3.150%	MM0
:	545,000	2/15/2031	3.125%	3.200%	MN8
:	560,000	2/15/2032	3.200%	3.250%	MP3
:	580,000	2/15/2033	3.250%	3.300%	MQ1

## (Interest to accrue from delivery date.)

(1) CUSIP is a registered trademark of the American Bankers Association. CUSIP data herein is provided by CUSIP Global Services, managed by Standard & Poor's Financial Services LLC on behalf of the American Bankers Association. This data is not intended to create a database and does not serve in any way as a substitute for the CUSIP Services. The City, the Financial Advisor and the Initial Purchaser take no responsibility for the accuracy of such numbers.

**OPTIONAL REDEMPTION.** . . The City reserves the right, at its option, to redeem Certificates having stated maturities on and after February 15, 2024, in whole or in part in principal amounts of \$5,000 or any integral multiple thereof, on February 15, 2023, or any date thereafter, at the par value thereof plus accrued interest to the date of redemption (see "THE OBLIGATIONS - Optional Redemption of the Obligations").

This Official Statement, which includes the cover pages, the Schedule of Refunded Obligations, and the Appendices hereto, does not constitute an offer to sell or the solicitation of an offer to buy in any jurisdiction to any person to whom it is unlawful to make such offer, solicitation or sale.

No dealer, broker, salesperson or other person has been authorized to give information or to make any representation other than those contained in this Official Statement, and, if given or made, such other information or representations must not be relied upon as having been authorized by the City or the Initial Purchaser.

The information set forth herein has been obtained from the City and other sources believed to be reliable, but such information is not guaranteed as to accuracy or completeness and is not to be construed as the promise or guarantee of the Financial Advisor or the Initial Purchaser. This Official Statement contains, in part, estimates and matters of opinion which are not intended as statements of fact, and no representation is made as to the correctness of such estimates and opinions, or that they will be realized.

The Obligations are exempt from registration with the United States Securities and Exchange Commission and consequently have not been registered therewith. The registration, qualification, or exemption of the Obligations in accordance with applicable securities law provisions of the jurisdiction in which the Obligations have been registered, qualified, or exempted should not be regarded as a recommendation thereof.

Neither the City, its Financial Advisor, nor the Initial Purchaser make any representation or warranty with respect to the information contained in this Official Statement regarding DTC or its Book-Entry-Only System.

In connection with the offering of the Obligations, the Initial Purchaser may over-allot or effect transactions which stabilize or maintain the market prices of the Obligations at a level above that which might otherwise prevail in the open market. Such stabilizing, if commenced, may be discontinued at any time.

The information and expressions of opinion contained herein are subject to change without notice, and neither the delivery of this Official Statement nor any sale made hereunder shall, under any circumstances, create any implication that there has been no change in the affairs of the City or other matters described herein. See "CONTINUTING DISCLOSURE OF INFORMATION" for a description of the City's undertaking to provide certain information on a continuing basis.

The cover pages contain certain information for general reference only and are not intended as a summary of this offering. Investors should read the entire Official Statement, including the Schedule and all Appendices attached hereto, to obtain information essential to making an informed investment decision.

This Official Statement contains "Forward-Looking" Statements within the meaning of Section 21E of the Securities Exchange Act of 1934, as amended. Such statements may involve known and unknown risks, uncertainties and other factors which may cause the actual results, performance and achievements to be different from future results, performance, and achievements expressed or implied by such Forward-Looking Statements. Investors are cautioned that the actual results could differ materially from those set forth in the Forward-Looking Statements.

#### TABLE OF CONTENTS

OFFICIAL STATEMENT SUMMARY	6
CITY OFFICIALS, STAFF AND CONSULTANTS	9
ELECTED OFFICIALS	9
SELECTED ADMINISTRATIVE STAFF	
CONSULTANTS AND ADVISORS	
INTRODUCTION	
PLAN OF FINANCING	12
THE OBLIGATIONS	12
TAX INFORMATION	17
Table 1 - Valuation, Exemptions and General	
OBLIGATION DEBT	21
TABLE 2 - TAXABLE ASSESSED VALUATIONS BY	
CATEGORY	22
TABLE 3 - VALUATION AND GENERAL OBLIGATION DEBT	
HISTORY	23
TABLE 4 - TAX RATE, LEVY AND COLLECTION HISTORY	
TABLE 5 - TEN LARGEST TAXPAYERS	
TABLE 6 - ESTIMATED OVERLAPPING DEBT	24
DEBT INFORMATION	25
TABLE 7 - GENERAL OBLIGATION DEBT SERVICE	23
REOUIREMENTS	25
TABLE 8 - INTEREST AND SINKING FUND BUDGET	20
Projection	26
TABLE 9 - COMPUTATION OF SELF-SUPPORTING DEBT	
TABLE 10 – OTHER OBLIGATIONS	
TABLE 11 - CHANGE IN NET ASSETS	28
TABLE 12 - GENERAL FUND REVENUES AND EXPENDITURE	
HISTORY	29
TABLE 13 - MUNICIPAL SALES TAX HISTORY	30
TABLE 14 - CURRENT INVESTMENTS	30
TAX MATTERS	36
CONTINUING DISCLOSURE OF INFORMATION	37
OTHER INFORMATION	37
RATINGS	
LITIGATION	
REGISTRATION AND QUALIFICATION OF OBLIGATIONS FOR	5)
SALE	39
LEGAL INVESTMENTS AND ELIGIBILITY TO SECURE PUBLIC	
FUNDS IN TEXAS	39

LEGAL OPINIONS	39
FINANCIAL ADVISOR	40
INITIAL PURCHASER OF THE BONDS	40
INITIAL PURCHASER OF THE CERTIFICATES	40
FORWARD-LOOKING STATEMENTS DISCLAIMER	40
MISCELLANEOUS	41
SCHEDULE OF REFUNDED OBLIGATIONS	Schedule
APPENDICES	
APPENDICES GENERAL INFORMATION REGARDING THE CITY	A
APPENDICES	A

The cover pages hereof, this page, the schedule, the appendices included herein and any addenda, supplement or amendment hereto, are part of the Official Statement.

#### OFFICIAL STATEMENT SUMMARY

This summary is subject in all respects to the more complete information and definitions contained or incorporated in this Official Statement. The offering of the Obligations to potential investors is made only by means of this entire Official Statement. No person is authorized to detach this summary from this Official Statement or to otherwise use it without the entire Official Statement.

THE CITY	The City of Grand Prairie, Texas (the "City") is a political subdivision and home rule municipal corporation of the State of Texas, located in Dallas, Tarrant and Ellis Counties, Texas. The City covers approximately 80 square miles (see "INTRODUCTION - Description of the City").
THE BONDS	The Bonds are issued as \$11,240,000 General Obligation Refunding and Improvement Bonds, Series 2013. The Bonds as serial bonds maturing on February 15 in each of the years 2014 through 2033, unless redeemed in accordance with the provisions described herein, (see "THE OBLIGATIONS – Description of the Obligations" and "THE OBLIGATIONS – Optional Redemption of the Obligations").
THE CERTIFICATES	The Certificates are issued as \$11,650,000 Combination Tax and Revenue Certificates of Obligation, Series 2013. The Certificates are issued as serial certificates maturing on February 15 in each of the years 2014 through 2033, unless redeemed in accordance with the provisions described herein, (see "THE OBLIGATIONS – Description of the Obligations" and "THE OBLIGATIONS – Optional Redemption of the Obligations").
PAYMENT OF INTEREST	Interest on the Obligations accrues from the Delivery Date, estimated to be April 18, 2013, and is payable February 15, 2014, and each August 15 and February 15 thereafter until maturity or prior redemption (see "THE OBLIGATIONS - Description of the Obligations" and "THE OBLIGATIONS - Optional Redemption of the Obligations").
AUTHORITY FOR ISSUANCE FOR THE BONDS	The Bonds are issued pursuant to the Constitution and general laws of the State, including particularly Texas Government Code, Chapters 1207 and 1331, as amended, an election held on November 6, 2001 and passed by a majority of the participating voters and the Bond Ordinance passed by the City Council of the City (see "THE OBLIGATIONS - Authority for Issuance of the Bonds").
AUTHORITY FOR ISSUANCE FOR THE CERTIFICATES	The Certificates are authorized and issued pursuant to the Constitution and general laws of the State, particularly Subchapter C of Chapter 271, Texas Local Government Code, as amended, and the Certificate Ordinance passed by the City Council of the City (see "THE OBLIGATIONS – Authority for Issuance of the Certificates").
SECURITY FOR THE BONDS	The Bonds constitute direct obligations of the City, payable from the levy and collection of a direct and continuing ad valorem tax, within the limits prescribed by law, on all taxable property located within the City, as provided in the Bond Ordinance (see "THE OBLIGATIONS - Security and Source of Payment for the Bonds").
SECURITY FOR THE CERTIFICATES	The Certificates constitute direct obligations of the City, payable from a combination of (i) the levy and collection of a direct and continuing ad valorem tax, within the limits prescribed by law, on all taxable property within the City and (ii) a limited pledge of \$2,500 of the net revenues of the City's water and wastewater system, as provided in the Certificate Ordinance

(see "THE OBLIGATIONS - Security and Source of Payment for the Certificates").

## REDEMPTION OF THE OBLIGATIONS ....... The City reserves the right, at its option, to redeem Obligations having stated maturities on and after February 15, 2024, in whole or in part in principal amounts of \$5,000 or any integral multiple thereof, on February 15, 2023 or any date thereafter, at the par value thereof plus accrued interest to the date of redemption (see "THE OBLIGATIONS - Optional Redemption of the Obligations"). TAX EXEMPTION...... In the opinion of Bond Counsel, the interest on the Obligations will be excludable from gross income for federal income tax purposes under existing law, subject to the matters described under the caption "TAX MATTERS" herein, including the alternative minimum tax on corporations. USE OF PROCEEDS FOR THE BONDS ....... Proceeds from the sale of the Bonds will be used for (i) refunding a portion of the City's outstanding debt as shown on Schedule I hereto for a debt service savings, (ii) constructing and improving streets (iii) constructing, acquiring, improving and equipping of public safety improvements and facilities (police and fire fighting) including ambulances, fire engines, ladder and tank trucks, emergency warning system improvements, communications system improvements and improvements to the City's automobile pound and the acquisition of a site or sites for such public safety improvements and (iv) paying costs of issuing the Bonds. USE OF PROCEEDS FOR THE CERTIFICATES ....... Proceeds from the sale of the Certificates will be used for the purpose of paying contractual obligations to be incurred for (i) constructing street improvements, including drainage, landscaping, curbs, gutters, sidewalks, signage, traffic signalization and street noise abatement incidental thereto and the acquisition of land and rights-of-way therefor, (ii) acquiring, constructing, improving and equipping municipal park and recreational facilities, police facilities, fire-fighting facilities, library facilities, a municipal animal shelter and the City Hall complex, (iii) acquiring vehicles for the police department and the fire department and (iv) professional services rendered in connection therewith. RATINGS ...... The Obligations have been rated "AAA" with a stable outlook by Standard and Poor's Ratings Services, a Standard and Poor's Financial Services LLC business ("S&P") and "AA+" with a stable outlook by Fitch Ratings, Inc. ("Fitch") (see "OTHER INFORMATION - Ratings"). BOOK-ENTRY-ONLY System ...... The definitive Obligations will be initially registered and delivered only to Cede & Co., the nominee of DTC pursuant to the Book-Entry-Only System described herein. Beneficial ownership of the Obligations may be acquired in denominations of \$5,000 or integral multiples thereof. No physical delivery of the Obligations will be made to the beneficial owners thereof. Principal of, premium, if any, and interest on the Obligations will be payable by the Paying Agent/Registrar to Cede & Co., which will make distribution of the amounts so paid to the participating members of DTC for subsequent payment to the beneficial owners of

PAYMENT RECORD ....... The City has not defaulted on its general obligation bonds since 1939 when defaults were corrected without refunding and has never defaulted on its revenue bonds.

the Obligations (see "THE OBLIGATIONS - Book-Entry-Only System").

#### SELECTED FINANCIAL INFORMATION

					Net		Net	Ratio of Net
Fiscal				Taxable	General	G.	O. Tax	G.O. Tax Debt
Year		Taxable		Assessed	Obligation	]	Debt	to Taxable
Ended	Estimated	Assessed		Valuation	(G.O.)		Per	Assessed
9/30	Population <sup>(1)</sup>	Valuation <sup>(2)</sup>	_	Per Capita	Tax Debt <sup>(3)</sup>	C	apita	Valuation
2008	166,650	\$9,209,069,370	(4)	55,260	\$ 146,140,560	\$	877	1.59%
2009	168,500	9,757,597,695	(5)	57,909	161,559,470		959	1.66%
2010	175,396	9,577,719,656	(6)	54,606	158,366,260		903	1.65%
2011	175,960	9,288,255,529	(7)	52,786	152,656,000		868	1.64%
2012	179,476	9,442,941,551	(8)	52,614	142,260,000		793	1.51%
2013	179,476	9,373,823,177	(9)	52,229	144,634,000	(10)	806	1.54%

<sup>(1)</sup> Source: City Staff.

#### GENERAL FUND CONSOLIDATED STATEMENT SUMMARY

For Fiscal Year Ended September 30,

	 2012	 2011	2010	2009	 2008
Beginning Balance	\$ 30,594,003	\$ 30,833,573 (1)	\$ 30,346,057	\$ 24,286,735	\$ 25,452,473
Total Revenue	98,196,707	92,741,014	92,633,990	95,707,181	92,206,669
Total Expenditures	86,813,646	83,386,527	82,479,815	82,944,445	84,899,333
Net Transfers	(14,063,308)	(9,594,057)	(10,398,717)	(6,703,414)	(8,473,074)
Sale of Capital Assets	-	-	-	-	-
Net Funds Available	(2,680,247)	(239,570)	(244,542)	6,059,322	(1,165,738)
Ending Balance	\$ 27,913,756	\$ 30,594,003	\$ 30,101,515	\$ 30,346,057	\$ 24,286,735

<sup>(1)</sup> Restated.

For additional information regarding the City, please contact:

Diana Ortiz, RTA dortiz@GPTX.org Chief Financial Officer City of Grand Prairie 317 College Street Grand Prairie, Texas 75050 (972) 237-8090 Jim S. Sabonis
jim.sabonis@firstsw.com
First Southwest Company
325 N. St. Paul Street, Suite 800
Dallas, Texas 75201
(214) 953-4195

or

<sup>(2)</sup> As reported by the Dallas Central Appraisal District, Tarrant Appraisal District, and Ellis Central Appraisal District on the City's Annual State Property Tax Board Reports; subject to change during the ensuing year.

<sup>(3)</sup> Excludes revenue supported general obligation debt.

<sup>(4)</sup> Includes taxable incremental value of approximately \$671,806,230 that is not available for the City's general use.

<sup>(5)</sup> Includes taxable incremental value of approximately \$855,162,990 that is not available for the City's general use.

<sup>(6)</sup> Includes taxable incremental value of approximately \$875,095,331 that is not available for the City's general use.

 $<sup>(7) \</sup>quad Includes \ taxable \ incremental \ value \ of \ approximately \ \$850,473,176 \ that \ is \ not \ available \ for \ the \ City's \ general \ use.$ 

 $<sup>(8) \</sup>quad Includes \ taxable \ incremental \ value \ of \ approximately \ \$898,821,002 \ that \ is \ not \ available \ for \ the \ City's \ general \ use.$ 

<sup>(9)</sup> Includes taxable incremental value of approximately \$352,024,122 that is not available for the City's general use.

<sup>(10)</sup> Projected net debt outstanding, excluding self-supporting debt. Excludes the Refunded Obligations.

# CITY OFFICIALS, STAFF AND CONSULTANTS

## **ELECTED OFFICIALS**

	Length of	Term	
	Service	Expires	Occupation
Charles England Mayor - At Large	20 Years	May 2013	Agent, State Farm Insurance
Vacant <sup>(1)</sup> Place 1 - District 1		May 2014	
Jim Swafford Place 2 - District 2	14 Years	May 2013	Retired Bank President
Bill Thorn Place 3 - District 3	7 Years	May 2014	Real Estate Broker
Richard Fregoe Place 4 - District 4	18 Years	May 2013	Retired Senior Executive U.S. Army/Air Force Exchange Service
Tony Shotwell Place 5 - District 5	17 Years	May 2015	Machinery Programmer, Rheaco, Inc
Vacant <sup>(1)</sup> Place 6 - District 6		May 2015	
Ruthe Jackson Place 7 - At Large Deputy Mayor Pro-Tem	19 Years	May 2014	Co-owner, Jackson Vending Supply
Greg Giessner Place 8 - At Large	4 Years	May 2015	Agent, Farmers Insurance

<sup>(1)</sup> Council member resigned to run for Mayor.

## SELECTED ADMINISTRATIVE STAFF

Name	Position	Length of Service In Grand Prairie	Total Municipal Government Experience
rvanie	1 OSITION	III Grand France	Government Experience
Tom Hart	City Manager	13 Years	37 Years
Anna Doll	Deputy City Manager	29 Years	30 Years
Tom Cox	Deputy City Manager	11 Years	21 Years
Andrew White	Assistant to City Manager	8 Years	12 Years
Don Postell	City Attorney	14 Years	27 Years
Cathy Dimaggio	City Secretary	12 Years	25 Years
Diana Ortiz, RTA	Chief Financial Officer	6 Years	26 Years
Kathleen Mercer	Budget Director	12 Years	14 Years
Ron McCuller	Public Works Director	15 Years	39 Years
Cathy Patrick, CPA, CIA	Internal Auditor	14 Years	19 Years
Tannie Camarata, CTP	Cash/Debt Manager	22 Years	22 Years
Li Jen Lee, CPA, CIA	Controller	5 Years	24 Years

## CONSULTANTS AND ADVISORS

Auditors	
Bond Counsel	Fulbright & Jaworski L.L.P. Dallas, Texas
Financial Advisor	First Southwest Company Dallas, Texas

#### OFFICIAL STATEMENT

#### RELATING TO

## \$11,240,000 CITY OF GRAND PRAIRIE, TEXAS GENERAL OBLIGATION REFUNDING AND IMPROVEMENT BONDS, SERIES 2013

## \$11,650,000 CITY OF GRAND PRAIRIE, TEXAS COMBINATION TAX AND REVENUE CERTIFICATES OF OBLIGATION, SERIES 2013

#### INTRODUCTION

This Official Statement, which includes Schedule I and the Appendices hereto, provides certain information regarding the issuance of \$11,240,000 City of Grand Prairie, Texas, General Obligation Refunding and Improvement Bonds, Series 2013 (the "Bonds") and the \$11,650,000 City of Grand Prairie, Texas, Combination Tax and Revenue Certificates of Obligation, Series 2013 (the "Certificates"). Capitalized terms used in this Official Statement have the same meanings assigned to such terms in the respective ordinances adopted on the date of sale of the Obligations which authorized the issuance of the respective Obligations, except as otherwise indicated herein (the ordinance authorizing the issuance of the Bonds (the "Bond Ordinance") and the ordinance authorizing the issuance of the Certificates (the "Certificate Ordinance") are sometimes herein referred to jointly as the "Ordinances").

There follows in this Official Statement descriptions of the Obligations and certain information regarding the City of Grand Prairie, Texas (the "City") and its finances. All descriptions of documents contained herein are only summaries and are qualified in their entirety by reference to each such document. Copies of such documents may be obtained from the City's Financial Advisor, First Southwest Company, Dallas, Texas.

**SEPARATE ISSUES.** . . The Bonds and the Certificates are being offered concurrently by the City under a common Official Statement, and such Bonds and Certificates are hereinafter sometimes referred to collectively as the "Obligations". The Bonds and the Certificates are separate and distinct securities offerings being issued and sold independently except for the common Official Statement, and, while the Obligations share certain common attributes, each issue is separate from the other and should be reviewed and analyzed independently, including the type of obligation being offered, its terms for payment, the security for its payment, the rights of holders, and other features.

**DESCRIPTION OF THE CITY...** The City is a political subdivision and home rule municipal corporation of the State of Texas (the "State"), duly organized and existing under the laws of the State, including the City's Home Rule Charter. The City first adopted its Home Rule Charter in 1948. The City operates under a Council/Manager form of government with a City Council comprised of the Mayor and eight Council members who are elected for staggered three-year terms. The City Manager is the chief administrative officer for the City. Some of the services that the City provides are: public safety (police and fire protection), streets, water and sanitary sewer utilities, environmental health services, parks and recreation, public transportation, public facilities, planning and zoning, and general administrative services. The 1970 Census population for the City was 71,462 while the 2010 population was 175,396. The estimated population for 2013 is 179,476. The City covers approximately 80 square miles.

#### PLAN OF FINANCING

**PURPOSE.**.. The Bonds are being issued for the purpose of (i) refunding a portion of the City's outstanding debt (the "Refunded Obligations"), as shown on Schedule I hereto, in order to lower the overall debt service requirements of the City, (ii) constructing and improving streets (iii) constructing, acquiring, improving and equipping of public safety improvements and facilities (police and fire fighting) including ambulances, fire engines, ladder and tank trucks, emergency warning system improvements, communications system improvements and improvements to the City's automobile pound and the acquisition of a site or sites for such public safety improvements and (iv) paying costs of issuing the Bonds. See Schedule I for a detailed listing of the Refunded Obligations and their call date.

The Certificates are being issued for the purpose of paying contractual obligations to be incurred for (i) constructing street improvements, including drainage, landscaping, curbs, gutters, sidewalks, signage, traffic signalization and street noise abatement incidental thereto and the acquisition of land and rights-of-way therefor, (ii) acquiring, constructing, improving and equipping municipal park and recreational facilities, police facilities, fire-fighting facilities, library facilities, a municipal animal shelter and the City Hall complex, (iii) acquiring vehicles for the police department and the fire department and (iv) professional services rendered in connection therewith.

**REFUNDED OBLIGATIONS...** The Refunded Obligations are being redeemed on the date set forth in Schedule I hereto (the "Redemption Date"). The principal and interest due on the Refunded Obligations are to be paid on the Redemption Date from funds to be deposited with The Bank of New York Mellon Trust Company, N.A., Dallas, Texas, the paying agent/registrar for the Refunded Obligations (the "Refunded Obligations Paying Agent"). The Bond Ordinance provides that a portion of the proceeds from the sale of the Bonds, together with funds contributed by the City, will be irrevocably deposited with the Refunded Obligations Paying Agent in an amount sufficient to accomplish the discharge and final payment of the Refunded Obligations on the Redemption Date. Such funds will be held by the Refunded Obligations Paying Agent pending their disbursement to redeem the Refunded Obligations on the Redemption Date.

By the deposit with the Refunded Obligations Paying Agent, the City will have effected the defeasance of the Refunded Obligations in accordance with law and, as a result of such defeasance, the Refunded Obligations will not be deemed as being outstanding obligations of the City payable from ad valorem taxes or other revenues nor for the purpose of applying any limitation on the issuance of debt. The Refunded Obligations Paying Agent, in its capacity as paying agent/registrar for the Refunded Obligations, will certify as to the sufficiency of the amount initially deposited therewith to pay the principal of and interest on the Refunded Obligations on the Redemption Date.

**USE OF BOND PROCEEDS**. Proceeds from the sale of the Bonds, together with the available funds of the City, are expected to be expended as follows:

#### **SOURCES OF FUNDS:**

Par Amount of Bonds	\$11,240,000.00
Net Premium	289,423.88
Transfer from Prior Debt Service Fund	162,793.75
TOTAL SOURCES:	\$11,692,217.63
USES OF FUNDS:	
Deposit with Refunded Obligations Paying Agent	\$ 7,990,595.45
Deposit to Project Fund	3,613,728.00
Costs of Issuance	84,870.18
Deposit to Debt Service Fund	3,024.00
TOTAL USES:	\$11,692,217.63

USE OF CERTIFICATE PROCEEDS. . . Proceeds from the sale of the Certificates are expected to be expended as follows:

#### **SOURCES OF FUNDS:**

TOTAL USES:

Par Amount of Certificates	\$11,650,000.00
Net Premium	179,209.61
TOTAL SOURCES:	\$11,829,209.61
USES OF FUNDS:	
Deposit to Project Fund	\$11,749,017.00
Costs of Issuance	80,129.82
Deposit to Debt Service Fund	62.79

#### THE OBLIGATIONS

\$11,829,209,61

**DESCRIPTION OF THE OBLIGATIONS.** . . The Obligations are dated April 1, 2013, and are scheduled to mature on February 15 in each of the years and in the amounts shown on page 2 hereof with regard to the Bonds and on page 4 hereof with regard to the Certificates. Interest on the Obligations will accrue from the Delivery Date, estimated to be April 18, 2013, will be computed on the basis of a 360-day year of twelve 30-day months, and will be payable on each February 15 and August 15 until maturity or prior redemption, commencing February 15, 2014. The definitive Obligations will be issued only in fully registered form in any integral multiple of \$5,000 for any one maturity and will be initially registered and delivered only to Cede & Co., the nominee of The Depository Trust Company, New York, New York ("DTC") pursuant to the Book-Entry-Only System described herein. **No physical delivery of the Obligations will be made to the beneficial owners thereof.** Principal of, premium, if any, and interest on the Obligations will be payable by the Paying Agent/Registrar to Cede & Co., which will make distribution of the amounts so paid to the participating members of DTC for subsequent payment to the beneficial owners of the Obligations. See "THE OBLIGATIONS - Book-Entry-Only System" herein.

Interest on the Obligations shall be paid to the registered owners appearing on the registration books of the Paying Agent/Registrar at the close of business on the Record Date (hereinafter defined), and such interest shall be paid (i) by check sent United States Mail, first class postage prepaid to the address of the registered owner recorded in the registration books of the Paying Agent/Registrar or (ii) by such other method, acceptable to the Paying Agent/Registrar requested by, and at the risk and expense of, the registered owner. Principal of the Obligations will be paid to the registered owner at their stated maturity or upon earlier redemption upon presentation to designated payment/transfer office of the Paying Agent/Registrar; provided, however, that so long as Cede & Co. (or other DTC nominee) is the registered owner of the Obligations, all payments will be made as described under "THE OBLIGATIONS - Book-Entry-Only System" herein. If the date for any payment on the Obligations shall be a Saturday, Sunday, a legal holiday or a day when banking institutions in the city where the designated payment/transfer office of the Paying Agent/Registrar is located are authorized to close, then the date for such payment shall be the next succeeding day which is not such a day, and payment on such date shall have the same force and effect as if made on the date payment was due.

**AUTHORITY FOR ISSUANCE OF THE BONDS...** The Bonds are being authorized and issued pursuant to the Constitution and general laws of the State, particularly Texas Government Code, Chapters 1207 and 1331, as amended, an election held on November 6, 2001 and passed by a majority of the participating voters and the Bond Ordinance.

**AUTHORITY FOR ISSUANCE OF THE CERTIFICATES.** . . The Certificates are being issued pursuant to the Constitution and general laws of the State, particularly Subchapter C of Chapter 271, Texas Local Government Code, as amended, and the Certificate Ordinance.

SECURITY AND SOURCE OF PAYMENT FOR THE BONDS... All taxable property within the City is subject to a continuing direct annual ad valorem tax levied by the City, within the limits prescribed by law, sufficient to provide for the payment of principal of and interest on the Bonds.

SECURITY AND SOURCE OF PAYMENT FOR THE CERTIFICATES... The Certificates are payable from a combination of (i) a continuing direct annual ad valorem tax levied by the City, within the limits prescribed by law, upon all taxable property within the City and (ii) a limited pledge of \$2,500 of the net revenues of the City's water and wastewater system, as provided in the Certificate Ordinance.

TAX RATE LIMITATION... All taxable property within the City is subject to the assessment, levy and collection by the City of a continuing, direct annual ad valorem tax sufficient to provide for the payment of principal of and interest on all ad valorem tax debt within the limits prescribed by law. Article XI, Section 5, of the Texas Constitution is applicable to the City, and limits its maximum ad valorem tax rate to \$2.50 per each \$100 of Taxable Assessed Valuation for all City purposes. The Home Rule Charter of the City adopts the constitutionally authorized maximum tax rate of \$2.50 per each \$100 of Taxable Assessed

Valuation. Administratively, the Attorney General of the State of Texas will permit allocation of \$1.50 of the \$2.50 maximum tax rate for all general obligation debt, based on a 90% tax collection rate as calculated at the time of issuance.

**OPTIONAL REDEMPTION OF THE OBLIGATIONS.** . . The City reserves the right, at its option, to redeem Obligations having stated maturities on and after February 15, 2024, in whole or in part in principal amounts of \$5,000 or any integral multiple thereof, on February 15, 2023, or any date thereafter, at the par value thereof plus accrued interest to the date of redemption. If less than all of the Obligations are to be redeemed, the City may select the maturities of the Obligations to be redeemed. If less than all of the Obligations of any maturity are to be redeemed, the Paying Agent/Registrar (or DTC while the Obligations are in Book-Entry-Only form) shall determine by lot the Obligations, or portions thereof, within such maturity to be redeemed. If an Obligation (or any portion of the principal sum thereof) shall have been called for redemption and notice of such redemption shall have been given, such Obligation (or the principal amount thereof to be redeemed) shall become due and payable on such redemption date and interest thereon shall cease to accrue from and after the redemption date, provided funds for the payment of the redemption price and accrued interest thereon are held by the Paying Agent/Registrar on the redemption date.

NOTICE OF REDEMPTION. . . Not less than 30 days prior to a redemption date for the Obligations, the City shall cause a notice of redemption to be sent by United States mail, first class, postage prepaid, to the registered owners of the Obligations to be redeemed, in whole or in part, at the address of each registered owner appearing on the registration books of the Paying Agent/Registrar at the close of business on the business day next preceding the date of mailing such notice. ANY NOTICE SO MAILED SHALL BE CONCLUSIVELY PRESUMED TO HAVE BEEN DULY GIVEN, WHETHER OR NOT THE REGISTERED OWNER RECEIVES SUCH NOTICE. NOTICE HAVING BEEN SO GIVEN, THE OBLIGATIONS CALLED FOR REDEMPTION SHALL BECOME DUE AND PAYABLE ON THE SPECIFIED REDEMPTION DATE, AND NOTWITHSTANDING THAT ANY OBLIGATION OR PORTION THEREOF HAS NOT BEEN SURRENDERED FOR PAYMENT, INTEREST ON SUCH OBLIGATION OR PORTION THEREOF SHALL CEASE TO ACCRUE.

With respect to any optional redemption of the Obligations, unless moneys sufficient to pay the principal of and premium, if any, and interest on the Obligations to be redeemed shall have been received by the Paying Agent/Registrar prior to the giving of such notice of redemption, such notice may state that said redemption is conditional upon the receipt of such moneys by the Paying Agent/Registrar on or prior to the date fixed for such redemption, or upon the satisfaction of any prerequisites set forth in such notice of redemption; and, if sufficient moneys are not received, such notice shall be of no force and effect, the City shall not redeem such Obligations and the Paying Agent/Registrar shall give notice, in the manner in which the notice of redemption was given, to the effect that the Obligations have not been redeemed.

DEFEASANCE... The Ordinances provide for the defeasance of the Bonds or the Certificates, as the case may be, when the payment of the principal of and premium, if any, on the Bonds or the Certificates, as the case may be, plus interest thereon to the due date thereof (whether such due date be by reason of maturity, redemption or otherwise), is provided by irrevocably depositing with the Paying Agent/Registrar, or other authorized escrow agent, in trust (1) money sufficient to make such payment or (2) Government Securities to mature as to principal and interest in such amounts and at such times to insure the availability, without reinvestment, of sufficient money to make such payment, and all necessary and proper fees, compensation and expenses of the paying agent for the Bonds or the Certificates, as the case may be. The Ordinances provide that "Government Securities" means (a) direct, noncallable obligations of the United States of America, including obligations that are unconditionally guaranteed by the United States of America, (b) noncallable obligations of an agency or instrumentality of the United States of America, including obligations that are unconditionally guaranteed or insured by the agency or instrumentality and that, on the date of their acquisition or purchase by the City, are rated as to investment quality by a nationally recognized investment rating firm not less than "AAA" or its equivalent, (c) noncallable obligations of a state or an agency or a county, municipality, or other political subdivision of a state that have been refunded and that, on the date of their acquisition or purchase by the City, are rated as to investment quality by a nationally recognized investment rating firm not less than "AAA" or its equivalent, and (d) any other then authorized securities or obligations that may be used to defease obligations such as the Obligations under applicable laws of the State of Texas. The City has the right, subject to satisfying the requirements of (1) and (2) above, to substitute other Government Securities for the Government Securities originally deposited, to reinvest the uninvested moneys on deposit for such defeasance and to withdraw for the benefit of the City moneys in excess of the amount required for such defeasance.

There is no assurance that the current law will not be changed in a manner which would permit investments other than those described above to be made with amounts deposited to defease the Obligations. Because the Ordinances do not contractually limit such investments, registered owners may be deemed to have consented to defeasance with such other investments, notwithstanding the fact that such investments may not be of the same investment quality as those currently permitted under State law. There is no assurance that the ratings for U.S. Treasury securities used as Government Securities or that for any other Government Security will be maintained at any particular rating category.

Upon such deposit as described above, the applicable Obligations shall no longer be regarded to be outstanding or unpaid. After firm banking and financial arrangements for the discharge and final payment of the Obligations have been made as described above, all rights of the City to initiate proceedings to call the Obligations for redemption or take any other action amending the terms of the Obligations are extinguished; provided, however, that the right to call the Obligations for redemption is not extinguished if the City: (i) in the proceedings providing for the firm banking and financial arrangements, expressly reserves the right to call the Obligations for redemption; (ii) gives notice of the reservation of that right to the owners of the Obligations

immediately following the making of the firm banking and financial arrangements; and (iii) directs that notice of the reservation be included in any redemption notices that it authorizes.

AMENDMENTS. . The City may, without the consent of or notice to any Holders of the Bonds or the Certificates, from time to time and at any time, amend the Bond Ordinance or the Certificate Ordinance in any manner not detrimental to the interests of the Holders of the Bonds or the Certificates, as applicable, including the curing of any ambiguity, inconsistency, or formal defect or omission therein. In addition, the City may, with the written consent of Holders of a majority in aggregate principal amount of the Bonds or Certificates, as applicable, then Outstanding, amend, add to, or rescind any of the provisions of the Bond Ordinance or Certificate Ordinance; provided that, without the consent of all Holders of Outstanding Bonds or Certificates, as applicable, no such amendment, addition, or rescission shall (1) extend the time or times of payment of the principal of, premium, if any, and interest on the Obligations, reduce the principal amount thereof, the redemption price, or the rate of interest thereon, or in any other way modify the terms of payment of the principal of, premium, if any, or interest on the Obligations, (2) give any preference to any Bond or Certificate over any other Bond or Certificate, respectively, or (3) reduce the aggregate principal amount of Bonds or Certificates, as applicable, required to be held by Holders for consent to any such amendment, addition, or rescission.

**BOOK-ENTRY-ONLY SYSTEM.**.. This section describes how ownership of the Obligations is to be transferred and how the principal of, premium, if any and interest on the Obligations are to be paid to and credited by DTC while the Obligations are registered in its nominee name. The information in this section concerning DTC and the Book-Entry-Only System has been provided by DTC for use in disclosure documents such as this Official Statement. The City believes the source of such information to be reliable, but takes no responsibility for the accuracy or completeness thereof.

The City cannot and does not give any assurance that (1) DTC will distribute payments of debt service on the Obligations, or redemption or other notices, to DTC Participants, (2) DTC Participants or others will distribute debt service payments paid to DTC or its nominee (as the registered owner of the Obligations), or redemption or other notices, to the Beneficial Owners, or that they will do so on a timely basis, or (3) DTC will serve and act in the manner described in this Official Statement. The current rules applicable to DTC are on file with the Securities and Exchange Commission, and the current procedures of DTC to be followed in dealing with DTC Participants are on file with DTC.

DTC will act as securities depository for the Obligations. The Obligations will be issued as fully-registered securities registered in the name of Cede & Co. (DTC's partnership nominee). One fully-registered certificate will be issued for each maturity of the Obligations in the aggregate principal amount of each such maturity and will be deposited with DTC.

DTC, the world's largest securities depository, is a limited-purpose trust company organized under the New York Banking Law. a "banking organization" within the meaning of the New York Banking Law, a member of the Federal Reserve System, a "clearing corporation" within the meaning of the New York Uniform Commercial Code, and a "clearing agency" registered pursuant to the provisions of Section 17A of the Securities Exchange Act of 1934. DTC holds and provides asset servicing for over 3.5 million issues of U.S. and non-U.S. equity issues, corporate and municipal debt issues, and money market instruments (from over 100 countries) that DTC's participants ("Direct Participants") deposit with DTC. DTC also facilitates the post-trade settlement among Direct Participants of sales and other securities transactions in deposited securities, through electronic computerized book-entry transfers and pledges between Direct Participants' accounts. This eliminates the need for physical movement of securities certificates. Direct Participants include both U.S. and non-U.S. securities brokers and dealers, banks, trust companies, clearing corporations, and certain other organizations. DTC is a wholly-owned subsidiary of The Depository Trust & Clearing Corporation ("DTCC"), DTCC is the holding company for DTC, National Securities Clearing Corporation and Fixed Income Clearing Corporation, all of which are registered clearing agencies. DTCC is owned by the users of its regulated subsidiaries. Access to the DTC system is also available to others such as both U.S. and non-U.S. securities brokers and dealers. banks, trust companies, and clearing corporations that clear through or maintain a custodial relationship with a Direct Participant, either directly or indirectly ("Indirect Participants"). DTC has Standard & Poor's rating of AA+. The DTC Rules applicable to its Participants are on file with the Securities and Exchange Commission. More information about DTC can be found at www.dtcc.com and www.dtc.org.

Purchases of Obligations under the DTC system must be made by or through DTC Participants, which will receive a credit for such purchases on DTC's records. The ownership interest of each actual purchaser of each Obligation ("Beneficial Owner") is in turn to be recorded on the Direct or Indirect Participants' records. Beneficial Owners will not receive written confirmation from DTC of their purchase, but Beneficial Owners are expected to receive written confirmations providing details of the transaction, as well as periodic statements of their holdings, from the Direct or Indirect Participant through which the Beneficial Owner entered into the transaction. Transfers of ownership interest in the Obligations are to be accomplished by entries made on the books of Participants acting on behalf of Beneficial Owners. Beneficial Owners will not receive certificates representing their ownership interests in the Obligations, except in the event that use of the book-entry system described herein is discontinued.

To facilitate subsequent transfers, all Obligations deposited by Direct Participants with DTC are registered in the name of DTC's partnership nominee, Cede & Co., or such other name as may be requested by an authorized representative of DTC. The deposit of Obligations with DTC and their registration in the name of Cede & Co. or such other DTC nominee do not affect any change

in beneficial ownership. DTC has no knowledge of the actual Beneficial Owners of the Obligations; DTC's records reflect only the identity of the Direct Participants to whose accounts such Obligations are credited, which may or may not be the Beneficial Owners. The Direct and Indirect Participants will remain responsible for keeping account of their holdings on behalf of their customers.

Conveyance of notices and other communications by DTC to Direct Participants, by Direct Participants to Indirect Participants, and by Direct Participants and Indirect Participants to Beneficial Owners will be governed by arrangements among them, subject to any statutory or regulatory requirements as may be in effect from time to time. Beneficial Owners of Obligations may wish to take certain steps to augment the transmission to them of notices of significant events with respect to the Obligations, such as redemptions, tenders, defaults, and proposed amendments to the Obligation documents. For example, Beneficial Owners of Obligations may wish to ascertain that the nominee holding the Obligations for their benefit has agreed to obtain and transmit notices to Beneficial Owners. In the alternative, Beneficial Owners may wish to provide their names and addresses to the registrar and request that copies of notices be provided directly to them.

Redemption notices shall be sent to DTC. If less than all of the Obligations within a maturity are being redeemed, DTC's practice is to determine by lot the amount of the interest of each Direct Participant in such maturity to be redeemed.

Neither DTC nor Cede & Co. (nor any other DTC nominee) will consent or vote with respect to the Obligations, unless authorized by a Direct Participant in accordance with DTC's Procedures. Under its usual procedures, DTC mails an Omnibus Proxy to the City as soon as possible after the Record Date (hereinafter defined). The Omnibus Proxy assigns Cede & Co.'s consenting or voting rights to those Direct Participants to whose accounts the Obligations are credited on the Record Date (identified in a listing attached to the Omnibus Proxy).

All payments on the Obligations will be made to Cede & Co. or such other nominee as may be requested by an authorized representative of DTC. DTC's practice is to credit Direct Participants' accounts upon DTC's receipt of funds and corresponding detail information from the City or the Paying Agent/Registrar, on payable date in accordance with their respective holdings shown on DTC's records. Payments by Participants to Beneficial Owners will be governed by standing instructions and customary practices, as is the case with securities held for the accounts of customers in bearer form or registered in "street name," and will be the responsibility of such Participant and not of DTC nor its nominee, the Paying Agent/Registrar or the City, subject to any statutory or regulatory requirements as may be in effect from time to time. Payment of redemption proceeds and principal and interest to Cede & Co. (or such other nominee as may be requested by an authorized representative of DTC) is the responsibility of the City or the Paying Agent/Registrar, disbursement of such payments to Direct Participants shall be the responsibility of DTC, and disbursement of such payments to the Beneficial Owners shall be the responsibility of Direct and Indirect Participants.

DTC may discontinue providing its services as securities depository with respect to one or both series of the Obligations at any time by giving reasonable notice to the City or Paying Agent/Registrar. Under such circumstances, in the event that a successor securities depository is not obtained, Obligations are required to be printed and delivered.

The City may decide to discontinue use of the system of book-entry transfers through DTC (or a successor securities depository). In that event, Obligation certificates will be printed and delivered.

Effect of Termination of Book-Entry-Only System...In the event that the Book-Entry-Only System is discontinued, printed Obligation certificates will be issued to the holders and the Obligations will be subject to transfer, exchange and registration provisions as set forth in the Ordinances and summarized under "THE OBLIGATIONS - Transfer, Exchange and Registration" herein.

Use of Certain Terms in Other Sections of this Official Statement. In reading this Official Statement it should be understood that while the Obligations are in the Book-Entry-Only System, references in other sections of this Official Statement to registered owners should be read to include the person for which the Participant acquires an interest in the Obligations, but (i) all rights of ownership must be exercised through DTC and the Book-Entry-Only System, and (ii) except as described above, notices that are to be given to registered owners under the Ordinances will be given only to DTC.

Information concerning DTC and the Book-Entry-Only System has been obtained from DTC and is not guaranteed as to accuracy or completeness by, and is not to be construed as a representation by the City, the Financial Advisor or the Initial Purchaser.

PAYING AGENT/REGISTRAR... The initial Paying Agent/Registrar is The Bank of New York Mellon Trust Company, N.A., Dallas, Texas. In the Ordinances, the City retains the right to replace the Paying Agent/Registrar. The City covenants to maintain and provide a Paying Agent/Registrar at all times until the Obligations are duly paid, and any successor Paying Agent/Registrar shall be a bank, trust company, financial institution or other entity duly qualified and legally authorized to serve as and perform the duties and services of Paying Agent/Registrar for the Obligations. Upon any change in the Paying Agent/Registrar for the Obligations by United States mail, first class, postage prepaid, which notice shall also give the address of the new Paying Agent/Registrar.

TRANSFER, EXCHANGE AND REGISTRATION... In the event the Book-Entry-Only System should be discontinued with respect to the Bonds or the Certificates, printed Bonds or Certificates, as the case may be, will be delivered to the registered owners thereof, and thereafter the Bonds or Certificates, as the case may be, may be transferred and exchanged on the registration books of the Paying Agent/Registrar only upon presentation and surrender to the Paying Agent/Registrar, and such transfer or exchange shall be without expense or service charge to the registered owner, except for any tax or other governmental charges required to be paid with respect to such registration, exchange and transfer. Obligations may be assigned by the execution of an assignment form on the respective Obligations or by other instrument of transfer and assignment acceptable to the Paying Agent/Registrar. New Obligations will be delivered by the Paying Agent/Registrar, in lieu of the Obligations being transferred or exchanged, at the designated office of the Paying Agent/Registrar, or sent by United States mail, first class, postage prepaid, to the new registered owner or his designee. To the extent possible, new Obligations issued in an exchange or transfer of Obligations will be delivered to the registered owner or assignee of the registered owner in not more than three business days after the receipt of the Obligations to be canceled, and the written instrument of transfer or request for exchange duly executed by the registered owner or his duly authorized agent, in form satisfactory to the Paying Agent/Registrar. New Obligations registered and delivered in an exchange or transfer shall be in any integral multiple of \$5,000 for any one maturity and for a like aggregate principal amount as the Obligations surrendered for exchange or transfer. See "THE OBLIGATIONS - Book-Entry-Only System" herein for a description of the system to be utilized initially in regard to ownership and transferability of the Obligations. Neither the City nor the Paying Agent/Registrar shall be required to transfer or exchange any Obligation called for redemption, in whole or in part, within 45 days of the date fixed for redemption; provided, however, such limitation on transfer shall not be applicable to an exchange by the registered owner of the uncalled balance of an Obligation.

**RECORD DATE FOR INTEREST PAYMENT...** The record date ("Record Date") for the interest payable on the Obligations on any interest payment date means the close of business on the last business day of the preceding month.

In the event of a non-payment of interest on a scheduled payment date, and for 30 days thereafter, a new record date for such interest payment (a "Special Record Date") will be established by the Paying Agent/Registrar, if and when funds for the payment of such interest have been received from the City. Notice of the Special Record Date and of the scheduled payment date of the past due interest (which shall be 15 days after the Special Record Date) shall be sent at least five business days prior to the Special Record Date by United States mail, first class postage prepaid, to the address of each registered owner of an Obligation appearing on the registration books of the Paying Agent/Registrar at the close of business on the last business day next preceding the date of mailing of such notice.

**OBLIGATIONHOLDERS' REMEDIES.** . . If the City defaults in the payment of principal, interest or redemption price, as applicable, on the Obligations when due, or if it fails to make payments into any fund or funds created in the Ordinances, or defaults in the observation or performance of any other covenants, conditions or obligations set forth in the Ordinances, the registered owners may seek a writ of mandamus to compel City officials to carry out their legally imposed duties with respect to the Obligations if there is no other available remedy at law to compel performance of the Obligations or the Ordinances and the City's obligations are not uncertain or disputed. The issuance of a writ of mandamus is controlled by equitable principles, and rests with the discretion of the court, but may not be arbitrarily refused. There is no acceleration of maturity of the Obligations in the event of default and, consequently, the remedy of mandamus may have to be relied upon from year to year. The Ordinances do not provide for the appointment of a trustee to represent the interest of the holders of the Obligations upon any failure of the City to perform in accordance with the terms of the Ordinances, or upon any other condition and, accordingly, all legal actions to enforce such remedies would have to be undertaken at the initiative of, and be financed by, the registered owners. On June 30, 2006, the Texas Supreme Court ruled in Tooke v. City of Mexia, 197 S.W.3d 325 (Tex. 2006) that a waiver of sovereign immunity in a contractual dispute must be provided for by statute in "clear and unambiguous" language. Because it is unclear whether the Texas legislature has effectively waived the City's sovereign immunity from a suit for money damages, holders of the Obligations may not be able to bring such a suit against the City for breach of the Obligations or the covenants in the Ordinances. Even if a judgment against the City could be obtained, it could not be enforced by direct levy and execution against the City's property. Further, the registered owners cannot themselves foreclose on property within the City or sell property within the City to enforce the tax lien on taxable property to pay the principal of and interest on the Obligations. Furthermore, the City is eligible to seek relief from its creditors under Chapter 9 of the U.S. Bankruptcy Code ("Chapter 9"). Although Chapter 9 provides for the recognition of a security interest represented by a specifically pledged source of revenues, the pledge of ad valorem taxes in support of a general obligation of a bankrupt entity is not specifically recognized as a security interest under Chapter 9. Chapter 9 also includes an automatic stay provision that would prohibit, without Bankruptcy Court approval, the prosecution of any other legal action by creditors or holders of the Obligations of an entity which has sought protection under Chapter 9. Therefore, should the City avail itself of Chapter 9 protection from creditors, the ability to enforce would be subject to the approval of the Bankruptcy Court (which could require that the action be heard in Bankruptcy Court instead of other federal or state court); and the Bankruptcy Code provides for broad discretionary powers of a Bankruptcy Court in administering any proceeding brought before it. The opinions of Bond Counsel will note that all opinions relative to the enforceability of the Ordinances and the Obligations are qualified with respect to the customary rights of debtors relative to their creditors.

#### TAX INFORMATION

AD VALOREM TAX LAW... The appraisal of property within the City is the responsibility of the Dallas Central Appraisal District, the Tarrant Appraisal District and the Ellis County Appraisal District (collectively the "Appraisal District"). Excluding agricultural and open-space land, which may be taxed on the basis of productive capacity, the Appraisal District is required under V.T.C.A., Title 1, Tax Code, as amended (the "Property Tax Code"), to appraise all property within the Appraisal District on the basis of 100% of its market value and is prohibited from applying any assessment ratios. In determining the market value of property, different methods of appraisal may be used, including the cost method of appraisal, the income method of appraisal and the market data comparison method of appraisal, and the method considered most appropriate by the chief appraiser is to be used. Effective January 1, 2010, State law requires the appraised value of a residence homestead to be based solely on the property's value as a residence homestead, regardless of whether residential use is considered to be the highest and best use of the property. State law further limits the appraised value of a residence homestead for a tax year to an amount not to exceed the lesser of (1) the property's market value for the most recent tax year in which the market value was determined by the appraisal office or (2) the sum of (a) 10% of the property's appraised value for the preceding tax year, plus (b) the property's appraised value for the preceding tax year, plus (c) the market value of all new improvements to the property. The value placed upon property within the Appraisal District is subject to review by an Appraisal Review Board within each Appraisal District, consisting of members appointed by the Board of Directors of each respective Appraisal District. Each respective Appraisal District is required to review the value of property within each respective Appraisal District at least every three years. The City may require annual review at its own expense, and is entitled to challenge the determination of appraised value of property within the City by petition filed with the appropriate Appraisal Review Board.

Reference is made to the Property Tax Code for identification of property subject to taxation; property exempt or which may be exempted from taxation, if claimed; the appraisal of property for ad valorem taxation purposes; and the procedures and limitations applicable to the levy and collection of ad valorem taxes.

Article VIII of the State Constitution ("Article VIII") and State law provide for certain exemptions from property taxes, the valuation of agricultural and open-space lands at productivity value, and the exemption of certain personal property from ad valorem taxation.

Under Section 1-b, Article VIII, and State law, the governing body of a political subdivision, at its option, may grant an exemption of not less than \$3,000 of the market value of the residence homestead of persons 65 years of age or older and the disabled from all ad valorem taxes thereafter levied by the political subdivision. Once authorized, such exemption may be repealed or decreased or increased in amount (i) by the governing body of the political subdivision or (ii) by a favorable vote of a majority of the qualified voters at an election called by the governing body of the political subdivision, which election must be called upon receipt of a petition signed by at least 20% of the number of qualified voters who voted in the preceding election of the political subdivision. In the case of a decrease, the amount of the exemption may not be reduced to less than \$3,000 of the market value.

The surviving spouse of an individual who qualifies for the foregoing exemption for the residence homestead of a person 65 or older (but not the disabled) is entitled to an exemption for the same property in an amount equal to that of the exemption for which the deceased spouse qualified if (i) the deceased spouse died in a year in which the deceased spouse qualified for the exemption, (ii) the surviving spouse was at least 55 years of age at the time of the death of the individual's spouse and (iii) the property was the residence homestead of the surviving spouse when the deceased spouse died and remains the residence homestead of the surviving spouse.

In addition to any other exemptions provided by the Property Tax Code, the governing body of a political subdivision, at its option, may grant an exemption of up to 20% of the market value of residence homesteads, with a minimum exemption of \$5,000

In the case of residence homestead exemptions granted under Section 1-b, Article VIII, ad valorem taxes may continue to be levied against the value of homesteads exempted where ad valorem taxes have previously been pledged for the payment of debt if cessation of the levy would impair the obligation of the contract by which the debt was created.

State law and Section 2, Article VIII, mandate an additional property tax exemption for disabled veterans or the surviving spouse or children of a deceased veteran who died while on active duty in the armed forces. The exemption applies to either real or personal property with the amount of assessed valuation exempted ranging from \$5,000 a maximum of \$12,000; provided, however, that beginning in the 2009 tax year, a disabled veteran who receives from the from the United States Department of Veterans Affairs or its successor 100 percent disability compensation due to a service-connected disability and a rating of 100 percent disabled or of individual unemployability is entitled to an exemption from taxation of the total appraised value of the veteran's residence homestead. Furthermore, subject to the approval by the voters at the November 8, 2011 election of Senate Joint Resolution 14, effective January 1, 2012, surviving spouses of a deceased veteran who had received a disability rating of 100% will be entitled to receive a residential homestead exemption equal to the exemption received by the deceased spouse until such surviving spouse remarries

Under Article VIII and State law, the governing body of a county, municipality, or junior college district may freeze the total amount of ad valorem taxes levied on the residence homestead of a disabled person or persons 65 years of age or older to the amount of taxes imposed in the year such residence qualified for such exemption. Also, upon receipt of a petition signed by five percent of the registered voters of the county, municipality, or junior college district, an election must be held to determine by majority vote whether

to establish such a limitation on taxes paid on residence homesteads of persons 65 years of age or who are disabled. Upon providing for such exemption, such freeze on ad valorem taxes is transferable to a different residence homestead. Also, a surviving spouse of a taxpayer who qualifies for the freeze on ad valorem taxes is entitled to the same exemption so long as the property was the residence homestead of the surviving spouse when the deceased spouse died and remains the residence homestead of the surviving spouse and the spouse was at least 55 years of age at the time of the death of the individual's spouse. If improvements (other than repairs or improvements required to comply with governmental requirements) are made to the property, the value of the improvements is taxed at the then current tax rate, and the total amount of taxes imposed is increased to reflect the new improvements with the new amount of taxes then serving as the ceiling on taxes for the following years. Once established, the tax rate limitation may not be repealed or rescinded.

Article VIII provides that eligible owners of both agricultural land (Section 1-d) and open-space land (Section 1-d-1), including open-space land devoted to farm or ranch purposes or open-space land devoted to timber production, may elect to have such property appraised for property taxation on the basis of its productive capacity. The same land may not be qualified under both Sections 1-d and 1-d-1.

Nonbusiness personal property, such as automobiles or light trucks, are exempt from ad valorem taxation unless the governing body of a political subdivision elects to tax this property. Boats owned as nonbusiness property are exempt from ad valorem taxation.

Article VIII, Section 1-j, provides for "freeport property" to be exempted from ad valorem taxation. Freeport property is defined as goods detained in Texas for 175 days or less for the purpose of assembly, storage, manufacturing, processing or fabrication. Decisions to continue to tax may be reversed in the future; decisions to exempt freeport property are not subject to reversal.

Effective for tax years 2008 and thereafter, Article VIII, Section 1-n of the Texas Constitution provides for an exemption from taxation for "goods-in-transit," which are defined as personal property acquired or imported into the State and transported to another location inside or outside the State within 175 days of the date the property was acquired or imported into the State. The exemption excludes oil, natural gas, petroleum products, aircraft and special inventory, including motor vehicle, vessel and outboard motor, heavy equipment and manufactured housing inventory. After holding a public hearing, a taxing unit may take action by January 1 of the year preceding a tax year to tax goods-in-transit during the following year. A taxpayer may obtain only a freeport exemption or a goods-in-transit exemption, but not both, for items of personal property.

A city or a county may utilize tax increment financing ("TIF"), pursuant to the Tax Increment Financing Act, Texas Tax Code, Chapter 311, to encourage development and redevelopment within a designated reinvestment zone. Taxes collected from increases in valuation above the base value (the "captured appraised value") by each taxing unit that levies ad valorem taxes on real property in the reinvestment zone may be used to pay costs of infrastructure or other public improvements in the reinvestment zone and to supplement or act as a catalyst for private development in the defined area of the reinvestment zone. The tax increment base value for a taxing unit is the total appraised value of all real property taxable by the taxing unit and located in the reinvestment zone as of January 1 of the year in which the city created the reinvestment zone. Each taxing unit can choose to dedicate all, any portion or none of its taxes collected from the captured appraised value to the costs of improvements in the reinvestment zone. The amount of a taxing unit's tax increment for a year is the amount of property taxes levied by the taxing unit for that year on the captured appraised value of real property taxable by the taxing unit and located in the reinvestment zone, multiplied by the taxing unit's percentage level of participation.

The City also may enter into tax abatement agreements to encourage economic development. Under the agreements, a property owner agrees to construct certain improvements on its property. The City in turn, agrees not to levy a tax on all or part of the increased value attributable to the improvements until the expiration of the agreement. The abatement agreement could last for a period of up to 10 years.

The City is also authorized, pursuant to Chapter 380, Texas Local Government Code, as amended ("Chapter 380"), to establish programs to promote state or local economic development and to stimulate business and commercial activity in the City. In accordance with a program established pursuant to Chapter 380, the City may make loans or grants of public funds for economic development purposes, however no obligations secured by ad valorem taxes may be issued for such purposes unless approved by voters of the City. The City may contract with the federal government, the State, another political subdivision, a nonprofit organization or any other entity, including private entities, for the administration of such a program.

**EFFECTIVE TAX RATE AND ROLLBACK TAX RATE...** By each September 1 or as soon thereafter as practicable, the City Council adopts a tax rate per \$100 taxable value for the current year. The City Council will be required to adopt the annual tax rate for the City before the later of September 30 or the 60<sup>th</sup> day after the date the certified appraisal roll is received by the City. If the City Council does not adopt a tax rate by such required date the tax rate for that tax year is the lower of the effective tax rate calculated for that tax year or the tax rate adopted by the City for the preceding tax year. The tax rate consists of two components: (1) a rate for funding of maintenance and operation expenditures, and (2) a rate for debt service.

Under the Property Tax Code, the City must annually calculate and publicize its "effective tax rate" and "rollback tax rate". A tax rate cannot be adopted by the City Council that exceeds the lower of the rollback tax rate or the effective tax rate until two public hearings are held on the proposed tax rate following a notice of such public hearings (including the requirement that

notice be posted on the City's website if the City owns, operates or controls an internet website and public notice be given by television if the City has free access to a television channel) and the City Council has otherwise complied with the legal requirements for the adoption of such tax rate. If the adopted tax rate exceeds the rollback tax rate the qualified voters of the City by petition may require that an election be held to determine whether or not to reduce the tax rate adopted for the current year to the rollback tax rate.

"Effective tax rate" means the rate that will produce last year's total tax levy (adjusted) from this year's total taxable values (adjusted). "Adjusted" means lost values are not included in the calculation of last year's taxes and new values are not included in this year's taxable values.

"Rollback tax rate" means the rate that will produce last year's maintenance and operation tax levy (adjusted) from this year's values (adjusted) multiplied by 1.08 plus a rate that will produce this year's debt service from this year's values (unadjusted) divided by the anticipated tax collection rate.

The Property Tax Code provides that certain cities and counties in the State may submit a proposition to the voters to authorize an additional one-half cent sales tax on retail sales of taxable items. If the additional tax is levied, the effective tax rate and the rollback tax rate calculations are required to be offset by the revenue that will be generated by the sales tax in the current year.

Reference is made to the Property Tax Code for definitive requirements for the levy and collection of ad valorem taxes and the calculation of the various defined tax rates.

**PROPERTY ASSESSMENT AND TAX PAYMENT...** Property within the City is generally assessed as of January 1 of each year. Business inventory may, at the option of the taxpayer, be assessed as of September 1. Oil and gas reserves are assessed on the basis of a valuation process which uses an average of the daily price of oil and gas for the prior year. Taxes become due October 1 of the same year, and become delinquent on February 1 of the following year. Taxpayers 65 years old or older are permitted by State law to pay taxes on homesteads in four installments with the first due on February 1 of each year and the final installment due on August 1.

PENALTIES AND INTEREST. . . Charges for penalty and interest on the unpaid balance of delinquent taxes are made as follows:

Cumulative	Cumulative	
Penalty	Interest (1)	Total
6%	1%	7%
7	2	9
8	3	11
9	4	13
10	5	15
32 (2)	6	38
	Penalty  6%  7  8  9 10	Penalty Interest (1)  6% 7 2 8 3 9 4 10 5 22(2)

<sup>(1)</sup> Interest continues to accrue after July 1 at the rate of 1% per month until paid.

After July, the penalty remains at 12%, and interest accrues at a rate of one percent (1%) for each month or portion of a month the tax remains unpaid. A delinquent tax continues to accrue interest as long as the tax remains unpaid, regardless of whether a judgment for the delinquent tax has been rendered. The purpose of imposing such interest penalty is to compensate the taxing unit for revenue lost because of the delinquency. In addition, if an account is delinquent in July, an attorney's collection fee of up to 20% may be added to the total tax, penalty and interest charge. Under certain circumstances, taxes which become delinquent on the homestead of a taxpayer 65 years old or older incur a penalty of 8% per annum with no additional penalties or interest assessed. In general, property subject to the City's lien may be sold, in whole or in parcels, pursuant to court order to collect the amounts due. Federal law does not allow for the collection of penalty and interest against an estate in bankruptcy. Federal bankruptcy law provides that an automatic stay of action by creditors and other entities, including governmental units, goes into effect with the filing of any petition in bankruptcy. The automatic stay prevents governmental units from foreclosing on property and prevents liens for post-petition taxes from attaching to property and obtaining secured creditor status unless, in either case, an order lifting the stay is obtained from the bankruptcy court. In many cases post-petition taxes are paid as an administrative expense of the estate in bankruptcy or by order of the bankruptcy court.

<sup>(2)</sup> Includes an amount of up to 20% which may be assessed after July 1 to defray attorney expenses. Since 1987, the City has employed an outside attorney to collect its delinquent ad valorem taxes.

**CITY APPLICATION OF TAX CODE** . . . The City grants an exemption to the market value of the residence homestead of persons 65 years of age or older of \$45,000; the disabled are also granted an exemption of \$30,000.

The City has granted an additional exemption of 1% of the market value of residence homesteads; minimum exemption of \$5,000.

See Table 1 for a listing of the amounts of the exemptions described above.

The City has adopted the tax freeze for citizens who are disabled or are 65 years of age or older, which became a local option and subject to local referendum on January 1, 2004.

Ad valorem taxes are not levied by the City against the exempt value of residence homesteads for the payment of debt.

The City does not tax nonbusiness personal property; and Dallas County collects taxes for the City by contract.

The City does permit split payments, and discounts are not allowed.

The City does not tax freeport property.

The City does not collect the additional one-half cent sales tax for reduction of ad valorem taxes.

The City has adopted partial tax abatement guidelines. The City granted partial tax abatements to eleven companies.

## TABLE 1 - VALUATION, EXEMPTIONS AND GENERAL OBLIGATION DEBT

2012/2013 Market Valuation Established by Appraisal District (excluding totally exempt property) \$11,415,350,471 Less Exemptions/Reductions \$ 154,657,325 Homestead Over 65 & Disabled 288,301,948 Disabled Veterans 28,993,759 Agricultural Use Reductions 78,606,107 Non-Taxable/Totally Exempt 686,428,709 Tax Abatements 35,688,958 Freeport Property 671,326,982 Pollution Control 1,223,060 Under \$500 40,369 Com HSE DEV 22,181,850 Foreign Trade Zone 71,668,749 2,409,478 Capped Value Loss \$ 2,041,527,294 2012/2013 Taxable Assessed Valuation \$ 9,373,823,177 Outstanding General Obligation Debt (1) (as of March 1, 2013) 196,330,000 The Bonds 11,240,000 The Certificates 11,650,000 Total Oustanding General Obligation Debt as of March 1, 2013 219,220,000 Less Self-Supporting General Obligation Debt 1,695,000 Airport Tax Increment Financing Districts (1) 27,391,000 Public Improvement District 1,520,000 Crime Control Prevention District 40,895,000 The Bonds (TIFs) 265,000 The Certificates (TIFs) 2,820,000 Subtotal 74,586,000 Net General Obligation Debt Payable for Ad Valorem Taxes as of 3/1/2013 144,634,000 Interest and Sinking Fund Property Taxes as of 9/30/2012 7,578,472 Ratio General Obligation Tax Debt to Taxable Assessed Valuation 1.54% 2013 Estimated Population -179,476 Per Capita Taxable Assessed Valuation -\$52,229 Per Capita Net GO Debt Payable from Ad Valorem Taxes -\$806

<sup>(1)</sup> Excludes the refunded obligations.

TABLE 2 - TAXABLE ASSESSED VALUATIONS BY CATEGORY

	Taxable Appraised Value for Fiscal Year Ended September 30,									
	2013		2012		2011					
		% of		% of		% of				
Category	Amount	Total	Amount	Total	Amount	Total				
Real, Residential, Single-Family	\$ 4,907,374,219	42.99%	\$ 4,914,418,257	43.03%	\$ 4,901,553,132	43.99%				
Real, Residential, Multi-Family	687,729,927	6.02%	664,974,745	5.82%	630,524,235	5.66%				
Real, Vacant Platted Lots/Tracts	166,995,243	1.46%	182,455,984	1.60%	193,059,178	1.73%				
Real, Acreage (Land Only)	109,970,398	0.96%	113,445,291	0.99%	115,446,546	1.04%				
Real, Commercial and Industrial	2,056,760,918	18.02%	2,006,919,886	17.57%	1,981,084,770	17.78%				
Oil, Gas Mineral Reserve	40,126,590	0.35%	107,657,967	0.94%	49,254,590	0.44%				
Real and Tangible Personal, Utilities	153,338,958	1.34%	158,662,109	1.39%	148,331,951	1.33%				
Tangible Personal, Business	2,285,159,453	20.02%	2,320,251,917	20.31%	2,197,744,995	19.72%				
Tangible Personal, Other	54,256,543	0.48%	52,815,713	0.46%	48,310,087	0.43%				
Special Inventory	21,681,820	0.19%	19,733,380	0.17%	34,623,600	0.31%				
Certified values in dispute	245,527,693	2.15%	199,170,855	1.74%	157,535,940	1.41%				
Non-Taxable Property	686,428,709	6.01%	681,350,546	5.97%	684,901,800	6.15%				
Total Appraised Value Before Exemptions	\$ 11,415,350,471	100.00%	\$ 11,421,856,650	100.00%	\$11,142,370,824	100.00%				
Less Exemptions:										
Homestead	\$ 154,657,325		\$ 156,016,489		\$ 155,289,202					
Over 65 and Disabled	288,301,948		275,716,360		267,439,636					
Disabled Veterans	28,993,759		26,511,146		23,037,958					
Agricultural/Open Space	78,606,107		80,695,791		85,652,550					
Non-Taxable	686,428,709		681,350,546		684,901,800					
Tax Abatement	35,688,958		28,670,461		20,692,425					
Freeport Property	671,326,982		641,412,998		515,732,084					
Pollution Control	1,223,060		3,348,122		3,729,761					
Under \$500	40,369		31,160		31,440					
Com HSE DEV	22,181,850		17,261,197		24,495,344					
Foreign Trade Zone	71,668,749		64,653,280		69,514,820					
Capped Value Loss	2,409,478		3,247,549		3,598,275					
Total Exemptions	2,041,527,294		1,978,915,099		1,854,115,295					
Taxable Assessed Value	\$ 9,373,823,177		\$ 9,442,941,551		\$ 9,288,255,529					

	Taxable Appraised Value for Fiscal Year Ended September 30,								
		2010		2009					
			% of			% of			
Category		Amount	Total		Amount	Total			
Real, Residential, Single-Family	\$	4,937,670,046	43.19%	\$	5,028,167,345	44.52%			
Real, Residential, Multi-Family		665,413,011	5.82%		739,830,796	6.55%			
Real, Vacant Platted Lots/Tracts		187,328,468	1.64%		182,753,787	1.62%			
Real, Acreage (Land Only)		130,934,415	1.15%		133,474,311	1.18%			
Real, Farm and Ranch Improvements		2,112,486,209	18.48%		2,095,036,616	18.55%			
Real, Commercial and Industrial		-	0.00%		-	0.00%			
Real and Tangible Personal, Utilities		116,528,337	1.02%		155,285,015	1.37%			
Tangible Personal, Business		2,163,448,490	18.93%		1,940,808,303	17.18%			
Tangible Personal, Other		70,153,691	0.61%		95,749,519	0.85%			
Special Inventory		45,730,230	0.40%		34,826,210	0.31%			
Certified values in dispute		402,245,019	3.52%		327,074,325	2.90%			
Non-Taxable Property		599,565,933	5.24%		561,625,303	4.97%			
Total Appraised Value Before Exemptions	\$	11,431,503,849	100.00%	\$	11,294,631,530	100.00%			
Less Exemptions:	\$	150,554,618							
Homestead		255,709,113		\$	145,575,775				
Over 65 and Disabled		11,127,788			243,982,524				
Disabled Veterans		81,163,367			7,021,626				
Agricultural/Open Space		599,565,933			84,093,269				
Non-Taxable		27,160,150			561,625,303				
Tax Abatements		625,313,388			13,246,625				
Freeport Property		952,143			437,013,331				
Pollution Control		30,330			1,155,823				
Under 500		16,058,905			31,082				
Com HSE DEV		81,056,189			27,253,914.00				
Foreign Trade Zone		5,092,360			-				
Capped Value Loss		1,853,784,284			16,052,560				
Total Exemptions					1,537,051,832				
Taxable Assessed Value	\$	9,577,719,565		\$	9,757,579,698				

NOTE: Valuations shown are certified taxable assessed values reported by the Dallas, Tarrant and Ellis County Appraisal Districts to the State Comptroller of Public Accounts. Certified values are subject to change throughout the year as contested values are resolved and the Appraisal District updates records.

TABLE 3 - VALUATION AND GENERAL OBLIGATION DEBT HISTORY

					Net		Net	Ratio of Net
Fiscal			-	Γaxable	General	G.0	O. Tax	G.O. Tax Debt
Year		Taxable	A	ssessed	Obligation	I	Debt	to Taxable
Ended	Estimated	Assessed	V	<sup>r</sup> aluation	(G.O.)		Per	Assessed
9/30	Population <sup>(1)</sup>	Valuation <sup>(2)</sup>	Pe	er Capita	Tax Debt <sup>(3)</sup>	C	apita	Valuation
2008	166,650	\$9,209,069,370	(4)	55,260	\$ 146,140,560	\$	877	1.59%
2009	168,500	9,757,597,695	(5)	57,909	161,559,470		959	1.66%
2010	175,396	9,577,719,656	(6)	54,606	158,366,260		903	1.65%
2011	175,960	9,288,255,529	(7)	52,786	152,656,000		868	1.64%
2012	179,476	9,442,941,551	(8)	52,614	142,260,000		793	1.51%
2013	179,476	9,373,823,177	(9)	52,229	144,634,000	(10)	806	1.54%

<sup>(1)</sup> Source: City Staff.

TABLE 4 - TAX RATE, LEVY AND COLLECTION HISTORY

Fiscal			Interest			
Year			and			
Ended	Tax	General	Sinking		% Current	% Total
9/30	Rate	Fund	Fund	Tax Levy	Collections	Collections
2008	\$ 0.669998	0.484892	0.185106	\$ 61,700,580	97.50%	99.29%
2009	0.669998	0.484892	0.185106	65,375,589	97.69%	99.53%
2010	0.669998	0.484892	0.185106	64,170,530	99.71%	100.21%
2011	0.669998	0.484892	0.185106	62,231,126	98.30%	98.30%
2012	0.669998	0.484892	0.185106	63,267,520	98.78%	99.85%
2013	0.669998	0.484892	0.185106	62,804,428	90.98%	1) 91.36% <sup>(1)</sup>

<sup>(1)</sup> Collections through 2/28/2013.

TABLE 5 - TEN LARGEST TAXPAYERS

		2013	% of Total
		Taxable	Taxable
		Assessed	Assessed
Name of Taxpayer	Nature of Property	Valuation	Valuation
Bell Helicopter -Textron	Helicopter Transmissions	\$112,686,821	1.20%
Oncor Electric Delivery	Electric Utility	75,714,431	0.81%
Republic Beverage	Beverage Distribution	72,807,551	0.78%
Poly America LP	Manufacturing	52,886,190	0.56%
Lockheed Martin Missles & Fire	Defense Industry	51,933,864	0.55%
Duke Realty LTD PS	Real Estate	49,711,770	0.53%
Catellus Development	Real Estate	41,187,640	0.44%
Mars Partners LTD	Real Estate	39,927,513	0.43%
Cardinal Health 200 LLC	Medical Products and Services	37,825,531	0.40%
Walmart	Retail	37,689,354	0.40%
		\$ 572,370,665	6.11%

<sup>(1)</sup> Source: Dallas Central Appraisal District, Tarrant Appraisal District and the Ellis Central Appraisal District.

<sup>(2)</sup> As reported by the Dallas Central Appraisal District, Tarrant Appraisal District, and Ellis Central Appraisal District on the City's Annual State Property Tax Board Reports; subject to change during the ensuing year.

<sup>(3)</sup> Excludes revenue supported general obligation debt.

<sup>(4)</sup> Includes taxable incremental value of approximately \$671,806,230 that is not available for the City's general use.

<sup>(5)</sup> Includes taxable incremental value of approximately \$855,162,990 that is not available for the City's general use.

<sup>(6)</sup> Includes taxable incremental value of approximately \$875,095,331 that is not available for the City's general use.

<sup>(7)</sup> Includes taxable incremental value of approximately \$850,473,176 that is not available for the City's general use.

<sup>(8)</sup> Includes taxable incremental value of approximately \$898,821,002 that is not available for the City's general use.

 $<sup>(9) \</sup>quad Includes \ taxable \ incremental \ value \ of \ approximately \ \$352,024,122 \ that \ is \ not \ available \ for \ the \ City's \ general \ use.$ 

<sup>(10)</sup> Projected net debt outstanding, excluding self-supporting debt. Excludes the Refunded Obligations.

**GENERAL OBLIGATION DEBT LIMITATION**... No general obligation debt limitation is imposed on the City under current State law or the City's Home Rule Charter (see "THE OBLIGATIONS – Tax Rate Limitation").

## TABLE 6 - ESTIMATED OVERLAPPING DEBT

Expenditures of the various taxing entities within the territory of the City are paid out of ad valorem taxes levied by such entities on properties within the City. Such entities are independent of the City and may incur borrowings to finance their expenditures. This statement of direct and estimated overlapping ad valorem tax debt ("Tax Debt") was developed from information contained in "Texas Municipal Reports" published by the Municipal Advisory Council of Texas. Except for the amounts relating to the City, the City has not independently verified the accuracy or completeness of such information, and no person should rely upon such information as being accurate or complete. Furthermore, certain of the entities listed may have issued Tax Debt since the date hereof, and such entities may have programs requiring the issuance of substantial amounts of Tax Debt, the amount of which cannot be determined. The following table reflects the estimated share of overlapping Tax Debt of the City.

	2012/13									
	Taxable		G.O.	Estimated						
	Assessed	2012/13	Debt as of	%	Overlapping					
Taxing Body	Valuation (1)	Tax Rate (1)	3/1/2013	Overlapping (1)	G.O. Debt					
Arlington Independent School District	\$ 19,771,839,578	\$ 1.3010	\$ 465,377,451	17.23%	\$ 80,184,535					
Cedar Hill Independent School District	2,540,617,628	1.4400	94,857,477	3.48%	3,301,040					
Dallas County	157,908,256,062	0.2530	121,605,000	2.85%	3,465,743					
Dallas County Community College District	165,159,472,596	0.1194	374,265,000	2.85%	10,666,553					
Dallas County Flood Control District #1	159,610,993	2.9000	30,035,000	1.31%	393,459					
Dallas County Hospital District	158,093,223,620	0.2710	705,000,000	2.85%	20,092,500					
Ellis County	10,386,783,061	0.3801	56,541,262	0.21%	118,737					
Grand Prairie Independent School District	4,659,327,959	1.4650	489,890,763	89.92%	440,509,774					
Irving Independent School District	9,107,044,610	1.4650	554,091,600	0.76%	4,211,096					
Mansfield Independent School District	8,934,701,008	1.5400	722,444,963	9.84%	71,088,584					
Midlothian Independent School District	2,787,358,255	1.5400	234,173,926	0.60%	1,405,044					
Tarrant County	124,676,098,060	0.2640	317,725,000	3.75%	11,914,688					
Tarrant County Community College District	125,092,633,012	0.1490	22,705,000	3.75%	851,438					
Tarrant County Hospital District	124,838,781,318	0.2279	26,285,000	3.75%	985,688					
			\$4,214,997,442		\$ 649,188,876					
City of Grand Prairie	\$ 9,373,823,177	\$ 0.6699	\$ 219,220,000 (2)	100.00%	\$ 219,220,000					
Total Direct and Overlapping Debt					\$ 868,408,876					
Total Direct and Overlapping Debt to City's Taxable Assessed Value										

<sup>(1)</sup> As reported by the Municipal Advisory Council of Texas.

<sup>(2)</sup> Includes the Obligations, excludes the Refunded Obligations.

## **DEBT INFORMATION**

TABLE 7 - GENERAL OBLIGATION DEBT SERVICE REQUIREMENTS

Fiscal										Total	Less:	Net	
Year										General	Self-	General	% of
Ending	Outst	anding Debt Ser	vice <sup>(1)(2)</sup>		The Bonds			The Certificat	es	Obligation	Supporting	Obligation	Principal
9/30	Principal	Interest	Total D/S	Principal	Interest	Total D/S	Principal	Interest	Total D/S	Debt Service	Debt Service <sup>(3)</sup>	Debt Service	Retired
2013	\$ 15,595,000	\$14,218,491	\$ 29,813,491	\$ -	\$ -	\$ -	\$ -	\$ -	\$ -	\$ 29,813,491	\$ 15,078,289	\$ 14,735,202	
2014	14,630,000	13,164,342	27,794,342	1,470,000	350,962	1,820,962	630,000	399,902	1,029,902	30,645,206	15,373,292	15,271,915	
2015	15,190,000	12,165,067	27,355,067	1,610,000	213,269	1,823,269	745,000	282,595	1,027,595	30,205,931	15,185,035	15,020,896	
2016	15,820,000	11,117,927	26,937,927	1,655,000	176,706	1,831,706	755,000	267,595	1,022,595	29,792,228	14,962,604	14,829,624	
2017	16,590,000	9,957,357	26,547,357	1,645,000	139,619	1,784,619	775,000	252,295	1,027,295	29,359,271	14,672,016	14,687,254	38.18%
2018	18,085,000	8,699,402	26,784,402	580,000	110,594	690,594	790,000	236,645	1,026,645	28,501,641	14,187,700	14,313,941	
2019	18,915,000	7,344,081	26,259,081	485,000	102,606	587,606	805,000	220,695	1,025,695	27,872,382	13,840,730	14,031,652	
2020	18,310,000	5,925,321	24,235,321	485,000	94,119	579,119	830,000	200,195	1,030,195	25,844,635	13,079,394	12,765,241	
2021	17,775,000	4,447,777	22,222,777	310,000	86,169	396,169	405,000	181,670	586,670	23,205,616	10,945,067	12,260,548	
2022	15,985,000	2,969,419	18,954,419	315,000	79,525	394,525	420,000	169,295	589,295	19,938,239	8,379,314	11,558,925	79.55%
2023	7,905,000	1,706,893	9,611,893	325,000	71,919	396,919	430,000	156,545	586,545	10,595,356	576,450	10,018,906	
2024	7,615,000	1,383,214	8,998,214	330,000	64,144	394,144	445,000	144,533	589,533	9,981,891	539,175	9,442,716	
2025	6,390,000	1,087,804	7,477,804	340,000	56,181	396,181	455,000	132,998	587,998	8,461,984	223,813	8,238,171	
2026	6,240,000	816,964	7,056,964	190,000	49,319	239,319	470,000	120,564	590,564	7,886,847	224,775	7,662,072	
2027	5,745,000	547,878	6,292,878	195,000	43,781	238,781	480,000	106,901	586,901	7,118,560	210,125	6,908,435	95.54%
2028	3,065,000	338,583	3,403,583	200,000	37,856	237,856	495,000	92,276	587,276	4,228,715	210,125	4,018,590	
2029	3,000,000	187,975	3,187,975	205,000	31,781	236,781	510,000	77,201	587,201	4,011,958	-	4,011,958	
2030	1,420,000	80,750	1,500,750	215,000	25,347	240,347	525,000	61,676	586,676	2,327,773	-	2,327,773	
2031	1,050,000	24,413	1,074,413	220,000	18,550	238,550	545,000	45,286	590,286	1,903,248	-	1,903,248	
2032	-	-	-	230,000	11,375	241,375	560,000	27,810	587,810	829,185	-	829,185	99.89%
2033		-		235,000	3,819	238,819	580,000	9,425	589,425	828,244		828,244	100.00%
	\$209,325,000	\$96,183,657	\$ 305,508,657	\$11,240,000	\$1,767,641	\$13,007,641	\$11,650,000	\$3,186,102	\$14,836,102	\$333,352,399	\$ 137,687,903	\$ 195,664,497	

<sup>(1)</sup> Excludes the Refunded Obligations.

<sup>(2)</sup> Interest on the Combination Tax & Tax Increment Revenue Certificates of Obligation, Series 2001; the Combination Tax & Revenue Certificates of Obligation, Series 2007A; and the Combination Tax & Revenue Certificates of Obligation, Series 2008 calculated at the maximum rate of 15%.

<sup>(3)</sup> Includes the self-supporting portion of the Bonds and the Certificates.

#### TABLE 8 - INTEREST AND SINKING FUND BUDGET PROJECTION

TABLE 9 - COMPUTATION OF SELF-SUPPORTING DEBT

		Airport Fund	TIF #1	TIF #2	Crime Control District		PID15	PID 1
Net Revenues Available for Debt Service from Systems	<b>.</b>	052 225	A 2 505 550	A		_	125.024	<b>*</b> 1.55.500
Operations, Fiscal Year Ended 9/30/2012 Less: Revenue Bond Requirements, Fiscal Year Ended 9/30/13	\$	972,335	\$ 2,595,668	\$6,614,901	\$5,625,008	\$	125,824	\$ 165,699
Balance Available for Other Purposes General Obligation Bonds, and Certificates of Obligation	\$	972,335	\$ 2,595,668	\$6,614,901	\$5,625,008	\$	125,824	\$ 165,699
Fiscal Year Ended 9/30/13		204,789	1,491,770	1,099,415	5,999,119		149,400	188,369
Balance	\$	767,546	\$ 1,103,898	\$5,515,486	\$ (374,111)	\$	(23,576)	\$ (22,670)
Percentage of System General Obligation Bonds, and Certificates of Obligation Self-Supporting		100.00%	100.00%	100.00%	93.76%		84.22%	87.97%

TABLE 10 - AUTHORIZED BUT UNISSUED GENERAL OBLIGATION BONDS

	Date	Amount	Amount Previously	Amount Being	Authorized but
Purpose	Authorized	Authorized	Issued	Issued	Unissued
Solid Waste	12/8/1990	\$180,000.00	\$75,000.00	\$ -	\$105,000.00
Streets/Signal	11/6/2001	56,000,000.00	50,345,885.60	3,387,420.00	2,266,694.40
Storm Drainage	11/6/2001	8,200,000.00	6,576,573.00	-	1,623,427.00
Public Safety	11/6/2001	11,800,000.00	11,534,749.94	265,250.06 (1)	-
	_	\$76,180,000.00	\$68,532,208.54	\$3,652,670.06	\$3,995,121.40

<sup>(1)</sup> Includes premium on the Bonds in the amount of \$14,455.35 deposited to the project fund and applied against voted authorization.

ANTICIPATED ISSUANCE OF ADDITIONAL GENERAL OBLIGATION DEBT... The City does not anticipate issuing any additional tax supported debt within the next twelve months.

**OTHER OBLIGATIONS**... The City has no other tax supported debt outstanding as of the date of this Official Statement except as described herein.

**RETIREMENT PLAN...** All eligible employees of the City are members of the Texas Municipal Retirement System ("TMRS"). Members can retire at ages 60 and above with 5 or more years of service or with 25 years of service regardless of age. The Plan also provides death and disability benefits. A member is vested after 5 years, but he must leave his accumulated contributions in the Plan. If a member withdraws his own money, he is not entitled to the employer-financed monetary credits, even if he was vested. The Plan provisions are adopted by the governing body of the City, within the options available in the State statutes governing TMRS and within the actual constraints also in the statutes.

The contribution rate for the employees is 7%, and the City matching percent is currently 200% of employee contributions, or 14%, both as adopted by the governing body of the City. Under the State law governing TMRS, the City contribution rate is annually determined by the actuary. Part of the City contribution rate (the normal cost) is to fund the currently accruing monetary credits, with the other part (the prior service contribution rate) calculated as the level percent of payroll needed to amortize the unfunded actuarial liability over the remainder of the Plan's 25-year amortization period. When the City periodically adopts updated service credits and increases in annuities in effect, the increased unfunded actuarial liability is to be amortized over a new 25-year period. Currently, the unfunded actuarial liability is being amortized over the 25-year period which began January 2008. The unit credit actuarial cost method is used for determining the City contribution rate. Contributions are made monthly by both the employees and the City. Since the City needs to know its contribution rate in advance to budget for it, there is a one-year lag between the actuarial valuation that is the basis for the rate and the calendar year when the rate goes into effect.

The book value of assets is amortized cost for bonds and original cost for short-term securities and stocks. The actuarial assumptions used to compute the actuarially determined City contribution rate are the same as those used to compute the pension benefit obligation. The numbers below reflect the adoption of changes in the Plan since the previous actuarial valuation.

				Unfunded		Unfunded Pension
	Net Assets	Pension		Pension	Annual	Benefit Obligation
Fiscal	Available	Benefit	Percentage	Benefit	Covered	as a Percentage of
Year	for Benefits	Obligation	Funded	Obligation	Payroll	Covered Payroll
2008	\$174,692,032	\$ 221,792,477	78.80%	\$47,100,445	\$61,880,950	126.34%
2009	184,115,536	270,661,623	68.02%	86,546,087	67,018,137	129.14%
2010	195,807,917	283,654,428	69.00%	87,846,511	66,030,734	133.00%
2011	299,459,271	365,426,666	81.95%	65,967,395	65,426,278	100.83%
2012	323,972,818	385,345,197	84.07%	61,372,379	64,693,060	94.87%

#### OTHER POST-EMPLOYMENT BENEFITS

In addition to providing pension benefits through the Texas Municipal Retirement System, the City has opted to provide eligible retired employees with the following post-employment benefits:

Eligible retirees may purchase health insurance from the City's healthcare provider. The cost of insurance varies based on date retired, plan selected, and years of Grand Prairie service. The cost of coverage is shared between the City and the retiree in varying increments based on the above factors.

Eligible retirees may purchase health insurance from the City's healthcare provider at the City's cost to cover current employees for dependents if the dependents were covered consecutively during the past two years prior to the retirement date. The cost of insurance varies based on date retired, plan selected, and years of Grand Prairie service. The cost of coverage is shared between the City and the retiree in varying increments based on the above factors.

The City recognizes its share of the costs of providing these benefits when paid, on a "pay-as-you-go" basis. These payments are budgeted annually. The appropriation for the fiscal year ending September 30, 2012 was \$1,421,514.

In fiscal 2007, the City implemented GASB Statement No. 45 "Accounting and Financial Reporting by Employers for Post-employment Benefits Other Than Pensions." The City has performed an actuarial valuation of its post-retirement benefit liability. It has engaged an independent actuarial firm to prepare a valuation. The City reviewed the study and plans to comply with legal requirements to perform additional studies in the future at the required intervals. The actuarial liability is estimated at \$29,395,343 at September 30, 2012.

For more information concerning the City's post-employment benefits, see the financial statements of the City, and the notes thereto.

TABLE 11 - CHANGE IN NET ASSETS

Revenues	Fiscal Year Ending, September 30,							
Program Revenues:	2012	2011	2010	2009	2008			
Charges for Services	\$ 32,877,033	\$ 39,243,610	\$ 35,277,584	\$ 35,205,336	\$ 28,036,193			
Operating Grants and Contributions	31,329,503	37,588,585	31,232,753	28,333,421	37,482,689			
Capital Grants and Contributions	6,290,285	2,664,489	9,112,664	5,795,714	10,007,768			
General Revenues:								
Property Taxes	\$ 70,153,052	\$ 71,554,937	\$ 75,091,425	\$ 76,687,029	\$ 69,813,294			
Sales Taxes	45,457,902	41,713,795	39,891,881	40,376,226	39,665,104			
Other Taxes and Assessments	1,332,259	1,332,984	1,232,928	1,231,899	1,414,822			
Franchise Fees	12,902,516	13,492,977	12,060,211	12,531,556	11,847,401			
Investment Income	1,004,777	1,341,476	1,844,371	6,688,474	8,869,199			
Other			367,154		(375,147)			
Total Revenues	\$ 201,347,327	\$ 208,932,853	\$ 206,110,971	\$ 206,849,655	\$ 206,761,323			
Expenses								
Support Services	\$ 17,928,238	\$ 19,100,748	\$ 17,278,851	\$ 17,647,031	\$ 19,829,891			
Public Safety	72,934,513	88,336,343	81,872,640	70,728,042	76,192,160			
Recreation and Leisure	24,071,732	22,368,768	21,517,961	24,302,491	20,548,092			
Development and Other Services	84,171,972	74,251,224	58,153,994	56,491,002	50,685,940			
Interest on Long-Term Debt	9,227,798	9,817,549	10,618,864	12,141,929	10,329,775			
	\$ 208,334,253	\$ 213,874,632	\$ 189,442,310	\$ 181,310,495	\$ 177,585,858			
Increase in Net Assets Before Transfers	\$ (6,986,926)	\$ (4,941,779)	\$ 16,668,661	\$ 25,539,160	\$ 29,175,465			
Transfers, Net	3,288,547	5,625,851	(1,542,012)	(1,112,837)	2,553,428			
Increase (Decrease) in Net Assets	\$ (3,698,379)	\$ 684,072	\$ 15,126,649	\$ 24,426,323	\$ 31,728,893			
Prior Period Adjustments	-	(338,226)	-	-	(766,786)			
Net Assets - Beginning	425,907,961	425,562,115	410,435,466	386,009,143	355,047,037			
Net Assets - Ending	\$422,209,582	\$425,907,961	\$ 425,562,115	\$410,435,466	\$ 386,009,143			

TABLE 12 - GENERAL FUND REVENUES AND EXPENDITURE HISTORY

Fiscal Year Ended September 30, 2012 2011 2010 2009 2008 Revenues: Property Taxes \$42,719,247 \$41,235,958 \$40,552,706 \$42,598,742 \$43,417,147 Sales Taxes 22,544,649 20,651,345 19,844,420 20,011,334 21,100,484 Franchise Fees 12,902,516 13,041,940 12,060,211 12,473,798 11,847,401 Charges for Services 4,488,395 4,876,764 4,688,438 4,531,231 4,981,472 Fines and Forfeitures 5,961,650 5,112,430 5,569,652 5,554,341 5,116,428 Licenses and Permits 2,258,224 2,228,316 1,879,236 2,264,955 2,316,295 Interest 248,021 1,238,374 991,537 232,135 1,471,102 Other 6,272,418 6,015,470 5,396,190 6,368,992 4,421,597 **Total Revenues** 98,196,707 92,741,014 \$92,633,990 \$95,707,181 \$ 92,206,669 Expenditures: Administrative Services \$11,555,552 \$10,405,522 \$9,932,982 \$10,333,344 \$ 11,176,252 Public Safety Services 61,169,275 59,400,698 58,308,024 57,385,178 57,495,086 12,425,883 Development Service and Other 11,500,744 11,324,201 11,633,268 13,148,455 Recreation and Leisure Services 1,682,121 1,650,855 1,946,463 2,058,771 2,063,500 Capital Outlays 905,954 605,251 659,078 741,269 1,016,040 Total Expenditures 86,813,646 83,386,527 \$82,479,815 \$82,944,445 \$ 84,899,333 Excess (Deficiency) of Revenues Over Expenditures \$ 11,383,061 9,354,487 \$10,154,175 \$12,762,736 \$ 7,307,336 Transfer in (Out) Net (14,063,308)(9,594,057) (10,398,717)(6,703,414) (8,473,074) Prior Period Adjustment 732,058 Beginning Fund Balance 30,594,003 30,101,515 30,346,057 24,286,735 25,452,473 \$ 30,594,003 **Ending Fund Balance** \$ 27,913,756 \$30,101,515 \$30,346,057 \$ 24,286,735

#### TABLE 13 - MUNICIPAL SALES TAX HISTORY

The City has adopted the Municipal Sales and Use Tax Act, V.T.C.A., Tax Code, Chapter 321, which grants the City the power to impose and levy a 1% Local Sales and Use Tax within the City; the proceeds are credited to the General Fund and are not pledged to the payment of the Obligations. Collections and enforcements are effected through the offices of the Comptroller of Public Accounts, State of Texas, who remits the proceeds of the tax, after deduction of a 2% service fee, to the City monthly.

Fiscal								City Equivalent
Year	City Financial Statements						of Total	
Ended		Parks and		Baseball	Senior	Crime		Ad Valorem
9/30	City	Recreation	Streets	Stadium (1)	Center (1)	Control (1)	Total	Tax Rate
2008	\$21,100,484	\$5,488,686	\$5,488,686	\$2,744,343	\$ 2,744,343	\$4,842,905	\$42,409,447	\$0.2162
2009	20,011,334	5,193,338	5,193,338	2,596,668	2,596,668	4,784,879	40,376,225	0.2051
2010	19,844,420	5,136,774	5,136,774	2,568,387	2,568,387	4,637,138	39,891,880	0.2137
2011	20,651,345	5,313,584	5,313,584	2,656,792	2,656,793	5,121,697	41,713,795	0.2187
2012	22,544,649	5,762,747	5,762,748	2,881,375	2,881,375	5,625,008	45,457,902	0.2387
2013 (2)	6,357,011	1,589,253	1,589,253	794,626	794,626	1,513,593	12,638,362	n/a

<sup>(1)</sup> Sports Corporation debt paid off in September 2007.

#### SALES TAX ELECTION

The voters approved a one-half cent ( $\frac{1}{2}$ ¢) local sales and use tax at an election held on January 18, 1992 under Section 4B of the Development Corporation Act of 1979. The additional sales tax receipts were used exclusively for costs associated with a horse racetrack. The City began collecting the tax in April 1993. The sales tax authorized by the January 18, 1992 election is not pledged to or available for payment on the Obligations. The bonds payable from said sales tax were paid off September 15, 2007 and the sales tax was stopped on September 30, 2007.

The voters approved a one-fourth cent ( $^{14}\phi$ ) local sales and use tax rate at an election held on November 2, 1999 under Section 334.021 of Chapter 334, Local Government Code. The additional sales tax receipts will be used exclusively for costs associated with the municipal parks and recreation system as defined in Section 334.001(4)(D). The City began collecting the tax in April 2000. The sales tax authorized by the November 2, 1999 election is not pledged to or available for payment on the Obligations.

The voters approved a one-fourth cent ( $^{1/4}$ ¢) local sales and use tax rate at an election held on November 6, 2001 under Chapter 327 Subtitle C, Title 3, Tax Code. The additional sales tax receipts will be used exclusively for street repair maintenance. The  $^{1/4}$  cent sales tax has a life of 4 years unless re-approved by the voters. The sales tax authorized by the November 6, 2001 election is not pledged to or available for payment of the Obligations. The sales tax was reauthorized in May 2009. The City will be having an election on May 11, 2013 to reauthorize.

On May 12, 2007 voters approved three new uses for the half cent sales tax previously used by the Grand Prairie Sports Facilities Development Corporation. The new projects and tax information are as follows:

- -A one-fourth cent (1/4 cent) local sales and use tax under Section 363.054 of Chapter 363, Local Government Code for Crime Control and Prevention District to fund a new Police Center.
- -A one-eighth cent (1/8 cent) local sales and use tax under Section 334.021 of Chapter 334, Local Government Code for a new Senior Center.
- -A one eighth cent (1/8 cent) local sales and use tax under Section 334.021 of Chapter 334, Local Government Code for a minor league baseball stadium.

The additional sales tax receipts will be exclusively for costs associated with each of the projects. The City began collecting the tax on October 1, 2007.

<sup>(2)</sup> Collections through February 2013.

#### **DEVELOPMENT FEES**

The new impact fees will be used for water improvements and wastewater improvements and are not pledged to the payment of the debt service requirements of the Obligations. Impact fees for roadway improvements were eliminated in 2001. Each of the two types of fees are developed separately based upon excess capacity of existing infrastructure and projected construction of capital improvements over the next 10 years. Revenues generated by impact fees can only be used to finance the improvements identified in an adopted Capital Improvements Plan. The City must update land use assumptions and capital improvements plans every three years.

	Impact Fee				
FYE	Water	W	Wastewater		
2008	\$ 1,799,483	\$	492,364		
2009	838,401		235,288		
2010	913,598		261,095		
2011	791,558		226,221		
2012	888,838		195,667		

The City created a storm water utility under the Texas Municipal Drainage Utility Systems Act. Such Act provides for the creation of a storm water utility to provide storm water services including planning, operations, maintenance, and capital improvements for storm water runoff. Such Act also provides for collection of user fees based on storm water runoff volumes.

#### COMPENSATED ABSENCES

The City's accrued unfunded compensated absences liability is approximately \$13,906,501 as of September 30, 2012.

#### RISK MANAGEMENT

Property, liability, safety, workers' compensation and health and wellness insurance are accounted for in the Risk Management Fund, an internal service fund. Expenses of these programs in 2012/13 were \$2,567,847 for property, liability and workers' compensation and \$16,059,740 for employee health and wellness insurance.

Beginning October 1, 1991, the City placed all of its property, liability and workers' compensation coverage with Texas Municipal League Intergovernmental Risk Pool. The limits of liability and retention vary according to type of coverage provided.

The operating funds are charged premiums for property, liability, workers' compensation and employee health coverage by the Risk Management Fund. Employees pay for dependent health coverage independently. The incurred but unreported claims for these programs as of September 30, 2012 were \$2,728,668.

The City allows retired employees to continue participating in its group health insurance program after retirement with all premiums paid by the retirees.

## FINANCIAL MANAGEMENT POLICIES

The City Council and staff make financial decisions throughout the year based upon financial guidelines. The Financial Management Policies (FMP) provides a framework, or master plan, within which to make operating and capital budget decisions, as well as other financial decisions. The primary objective of the FMP is to enable the City to achieve a long-term stable and positive financial condition.

The policies which were originally approved by City Council resolution on February 9, 1988 and are updated annually address the following subjects: accounting, auditing and financial reporting, internal controls, operating budget, capital budget and program, revenue management, expenditure control, asset management, financial condition and reserves, debt management, and staffing and training. Significant issues addressed by the policies include the following:

**BASIS OF ACCOUNTING** . . . The City policy is to adhere to the accounting principles established by the Governmental Accounting Standards Board, as amended.

GENERAL FUND BALANCE . . . The City's goal is to maintain between 50 and 60 days of expenditures of the General Fund expenditures budget in the General Fund resources balance.

**DEBT SERVICE FUND BALANCE** . . . The City policy is to maintain balances of no greater than one month of principal and interest requirements except that the City's revenue bond policy and bond ordinance requirement are to maintain revenue supported debt service reserves at the level of the average annual debt service plus an amount accrued for the debt service payment.

USE OF BOND PROCEEDS, GRANTS, ETC... The City policy is to use bond proceeds only for major assets with expected lives which equal or exceed the average life of the debt issue.

**BUDGETARY PROCEDURES** . . . The City policy is to pay for current expenditures with certain revenues and to utilize reserves only for emergencies. The annual operating budget shall provide for operation and maintenance of capital plant.

**FUND INVESTMENTS** . . . The City policy is to invest its cash with three objectives in mind listed in order of priority: safety, liquidity and yield. Unrestricted idle cash is pooled for short-term investment in government securities, money market mutual funds and local government investment pools. The mix and term of investments is determined based on the City's liquidity needs and the yield curve.

**TAX ABATEMENT** . . . The City policy is to grant tax abatement for the development of new facilities or the expansion of existing facilities for which the life of the facility exceeds the life of the abatement. For properties not in an enterprise zone, total investment must exceed \$5,000,000, total job creation must exceed 25 permanent positions, the abatement period may not exceed 10 years and the abatement percentage may not exceed 75%.

#### INVESTMENTS

The City invests its investable funds in investments authorized by State law in accordance with investment policies approved by the City Council. Both State law and the City's investment policies are subject to change.

LEGAL INVESTMENTS... Under State law, the City is authorized to invest in (1) obligations of the United States or its agencies and instrumentalities, including letters of credit, (2) direct obligations of the State or its agencies and instrumentalities; (3) collateralized mortgage obligations directly issued by a federal agency or instrumentality of the United States, the underlying security for which is guaranteed by an agency or instrumentality of the United States; (4) other obligations, the principal and interest of which are guaranteed or insured by or backed by the full faith and credit of, the State or the United States or their respective agencies and instrumentalities, including obligations that are fully guaranteed or insured by the Federal Deposit Insurance Corporation or by the explicit full faith and credit of the United States; (5) obligations of states, agencies, counties, cities, and other political subdivisions of any state rated as to investment quality by a nationally recognized investment rating firm not less than A or its equivalent; (6) bonds issued, assumed or guaranteed by the State of Israel; (7) certificates of deposit and share certificates meeting the requirements of the Public Funds Investment Act (Chapter 2256 of the Texas Government Code, as amended (the "PFIA")) (i) that are issued by an institution that has its main office or a branch office in the State of Texas and are guaranteed or insured by the Federal Deposit Insurance Corporation or the National Credit Union Share Insurance Fund, or are secured as to principal by obligations described in clauses (1) through (6) or in any other manner and amount provided by law for City deposits, or (ii) that are invested by the City through a depository institution that has its main office or a branch office in the State of Texas and otherwise meet the requirements of the PFIA; (8) fully collateralized repurchase agreements that have a defined termination date, are fully secured by a combination of cash and obligations described in clause (1) which are pledged to the City, held in the City's name, and deposited at the time the investment is made with the City or with a third party selected and approved by the City and are placed through a primary government securities dealer, as defined by the Federal Reserve, or a financial institution doing business in the State; (9) securities lending programs if (i) the securities loaned under the program are 100% collateralized, a loan made under the program allows for termination at any time and a loan made under the program is either secured by (a) obligations that are described in clauses (1) through (6) above, (b) irrevocable letters of credit issued by a state or national bank that is continuously rated by a nationally recognized investment rating firm at not less than A or its equivalent or (c) cash invested in obligations described in clauses (1) through (6) above, clauses (11) through (13) below, or an authorized investment pool; (ii) securities held as collateral under a loan are pledged to the City, held in the City's name and deposited at the time the investment is made with the City or a third party designated by the City; (iii) a loan made under the program is placed through either a primary government securities dealer or a financial institution doing business in the State of Texas; and (iv) the agreement to lend securities has a term of one year or less; (10) certain bankers' acceptances with the remaining term of 270 days or less, if the short-term obligations of the accepting bank or its parent are rated at least A-1 or P-1 or the equivalent by at least one nationally recognized credit rating agency; (11) commercial paper with a stated maturity of 270 days or less that is rated at least A-1 or P-1 or the equivalent by either (a) two nationally recognized credit rating agencies or (b) one nationally recognized credit rating agency if the paper is fully secured by an irrevocable letter of credit issued by a U.S. or state bank; (12) no-load money market mutual funds registered with and regulated by the Securities and Exchange Commission that have a dollar weighted average stated maturity of 90 days or less and include in their investment objectives the maintenance of a stable net asset value of \$1 for each share; and (13) no-load mutual funds registered with the Securities and Exchange Commission that have an average weighted maturity of less than two years, invest exclusively in obligations described in this paragraph, and are continuously rated as to investment quality by at least one nationally recognized investment rating firm of not less than AAA or its equivalent. In addition, bond proceeds may be invested in guaranteed investment contracts that have a defined termination date and are secured by obligations of the United States or its agencies and instrumentalities in an amount at least equal to the amount of bond proceeds invested under such contract, other than the prohibited obligations described in the next succeeding paragraph.

The City may invest in such obligations directly or through government investment pools that invest solely in such obligations provided that the pools are rated no lower than AAA or AAAm or an equivalent by at least one nationally recognized rating service. The City may also contract with an investment management firm registered under the Investment Advisers Act of 1940 (15 U.S.C.

Section 80b-1 et seq.) or with the State Securities Board to provide for the investment and management of its public funds or other funds under its control for a term up to two years, but the City retains ultimate responsibility as fiduciary of its assets. In order to renew or extend such a contract, the City must do so by order, ordinance, or resolution. The City is specifically prohibited from investing in: (1) obligations whose payment represents the coupon payments on the outstanding principal balance of the underlying mortgage-backed security collateral and pay no principal; (2) obligations whose payment represents the principal stream of cash flow from the underlying mortgage-backed security and bear no interest; (3) collateralized mortgage obligations that have a stated final maturity of greater than 10 years; and (4) collateralized mortgage obligations the interest rate of which is determined by an index that adjusts opposite to the changes in a market index.

INVESTMENT POLICIES... Under State law, the City is required to invest its funds under written investment policies that primarily emphasize safety of principal and liquidity; that address investment diversification, yield, maturity, and the quality and capability of investment management; and that includes a list of authorized investments for City funds, maximum allowable stated maturity of any individual investment, the maximum average dollar-weighted maturity allowed for pooled fund groups, methods to monitor the market price of investments acquired with public funds, a requirement for settlement of all transactions, except investment pool funds and mutual funds, on a delivery versus payment basis, and procedures to monitor rating changes in investments acquired with public funds and the liquidation of such investments consistent with the Public Funds Investment Act. All City funds must be invested consistent with a formally adopted "Investment Strategy Statement" that specifically addresses each funds' investment. Each Investment Strategy Statement will describe its objectives concerning: (1) suitability of investment type, (2) preservation and safety of principal, (3) liquidity, (4) marketability of each investment, (5) diversification of the portfolio; and (6) yield.

Under State law, City investments must be made "with judgment and care, under prevailing circumstances, that a person of prudence, discretion, and intelligence would exercise in the management of the person's own affairs, not for speculation, but for investment, considering the probable safety of capital and the probable income to be derived." At least quarterly the investment officers of the City shall submit an investment report detailing: (1) the investment position of the City, (2) that all investment officers jointly prepared and signed the report, (3) the beginning market value, the ending market value and the fully accrued interest during the reporting period of each pooled fund group, (4) the book value and market value of each separately listed asset at the end of the reporting period, (5) the maturity date of each separately invested asset, (6) the account or fund or pooled fund group for which each individual investment was acquired, and (7) the compliance of the investment portfolio as it relates to: (a) adopted investment strategy statements and (b) state law. No person may invest City funds without express written authority from the City Council.

ADDITIONAL PROVISIONS... Under State law, the City is additionally required to: (1) annually review its adopted policies and strategies; (2) adopt a rule, order, ordinance or resolution stating that it has reviewed its investment policy and investment strategies and records any changes made to either its investment policy or investment strategy in the respective rule, order, ordinance or resolution; (3) require any investment officers with personal business relationships or relatives with firms seeking to sell securities to the City to disclose the relationship and file a statement with the Texas Ethics Commission and the City Council; (4) require the qualified representative of firms offering to engage in an investment transaction with the City to: (a) receive and review the City's investment policy, (b) acknowledge that reasonable controls and procedures have been implemented to preclude investment transactions conducted between the City and the business organization that are not authorized by the City's investment policy (except to the extent that this authorization is dependent on an analysis of the makeup of the City's entire portfolio and requires an interpretation of subjective investment standards) and (c) deliver a written statement in a form acceptable to the City and the business organization attesting to these requirements; (5) perform an annual audit of the management controls on investments and adherence to the City's investment policy; (6) provide specific investment training for the City's designated Investment Officer; (7) restrict reverse repurchase agreements to not more than 90 days and restrict the investment of reverse repurchase agreement funds to no greater than the term of the reverse purchase agreement; (8) restrict the investment in no-load mutual funds in the aggregate to no more than 15% of the City's monthly average fund balance, excluding bond proceeds and reserves and other funds held for debt service; (9) require local government investment pools to conform to the new disclosure, rating, net asset value, yield calculation, and advisory board requirements; and (10) at least annually review, revise, and adopt a list of qualified brokers that are authorized to engage in investment transactions with the City.

The City Manager designated the Chief Financial Officer as the City's investment officer. The Chief Financial Officer is responsible for the City's comprehensive cash management program, including the administration of the City's investment policies. The Chief Financial Officer is also responsible for considering the quality and capability of staff involved in investment management and procedures. In addition, the Chief Financial Officer is responsible for authorizing investments and the cash/debt manager shall account for investments and pledged collateral in order to maintain appropriate internal controls. The accounting manager shall be responsible for recording investments on the accounting records. The internal audit staff shall review and audit the accounting records for compliance with these policies.

#### INVESTMENT COMMITTEE

An Investment Committee consisting of the cash and debt analyst, cash/debt manager, Controller, Chief Financial Officer, and Deputy City Manager shall meet as frequently as necessary to review the City's investment portfolio. The Committee shall also meet as necessary to add or delete a financial institution or broker/dealer from the list of institutions with which the City may do business or to conduct other business. The committee shall also meet to review prospectuses, financial statements and other performance data on money market mutual funds and shall formulate recommendations on the advisability of investing in specific funds for the consideration of the City Council.

Any three of the five Investment Committee members constitute a quorum. The cash/ debt manager shall serve as chairman of the committee, and written record of Investment Committee meetings shall be maintained.

#### A. Authorized Investments

The City may invest in:

- 1. Obligations of the United States or its agencies and instrumentalities (except for mortgage pass-through securities).
- Repurchase agreements whose underlying collateral consists of U.S. Treasury Bills or Notes with a remaining maturity of three years or less.
- 3. Municipal Securities (State, city, county, school and road district general obligation or revenue bonds) (out-of-state bonds shall only be general obligation bonds) with a remaining maturity of three years or less which have received a rating by at least two nationally recognized credit rating agencies, of at least A or its equivalent.
- 4. Public Funds Investment Pool consisting of the above securities plus the following securities created under the Interlocal Cooperation Act which has entered into a contract approved (by resolution) by the City Council to provide investment services to the City.
  - a. Commercial paper with a stated maturity of 90 days or less from the date of its issuance that either:
    - is rated not less than A-1, P-1, or the equivalent by at least two nationally recognized credit rating agencies, or
    - is rated at least A-1, P-1, or the equivalent by at least one nationally recognized credit rating agency and is fully secured by an irrevocable letter of credit issued by a bank organized and existing under the laws of the United States or any state thereof.
  - b. Prime domestic bankers' acceptances meaning a bankers' acceptance with a stated maturity of 270 days or less from the date of its issuance that will be, in accordance with its terms, liquidated in full at maturity, that is eligible for collateral for borrowing from a Federal Reserve Bank, and that is accepted by a bank organized and existing under the laws of the United States or any state the short-term obligation of which (or of a bank holding company of which the bank is the largest subsidiary) is rated at least A-1, P-1, or the equivalent by at least one nationally recognized credit rating agency.
- 5. An SEC-registered, no-load money market mutual fund approved (by resolution) by the City Council with a dollar-weighted average portfolio maturity of 90 days or less whose assets consist exclusively of the obligations that are described in section 1-3 plus 4a and 4b and whose investment objectives include seeking to maintain a stable net asset value of \$1 per share. By State law, the City is not authorized to invest in the aggregate more than 80% of its monthly average fund balance, excluding bond proceeds, in money market mutual funds described in this subsection or to invest its funds or funds under its control, excluding bond proceeds, in any one money market mutual fund in an amount that exceeds 20% of the total assets of the money market mutual funds.
- 6. Collateralized or insured certificates of deposit and other evidences of deposit at federally insured banks in the State.

The investment maturity schedule shall correspond with the City's projected cash flow needs. Remaining maturities on investments purchased shall be no longer than three years, except in the case of revenue bond reserve accounts which may be invested for longer terms with specific City Council approval by resolution. An average remaining maturity of 365 days or less shall be maintained on bond proceeds subject to arbitrage rebate restriction, and the total portfolio average remaining maturity shall not exceed one year.

## B. Diversification

Investments shall be diversified to reduce the risk of loss resulting from over-concentration of investments in a specific maturity, a specific issue, or a specific class of securities.

The asset mix of the City's portfolio is expressed in terms of maximum commitment so as to allow flexibility to take advantage of market conditions.

The asset mix requirements are as follows:

	% Maximum
1. U.S. Treasury Bills and Notes	100
2. U.S. Agency or Instrumentality Obligations (each type)	25 *
3. Repurchase Agreements	20
4. Municipal Securities (total)	40
5. Municipal Securities (out-of-state)	20
6. Certificates of Deposit (per institution)	20
7. Money Market Mutual Fund	50 **
8. Public Funds Investment Pool	50

<sup>\*</sup> Total Agency investments limited to no more than 100% of the total portfolio.

## C. Qualifying Institutions

Financial institutions (Federally insured banks) with and through which the City invests in certificates of deposit shall be located in the State of Texas. Broker/dealers through whom the City purchases U.S. Government securities may include only those dealers reporting to the Market Reports Division of the Federal Reserve Bank of New York, also known as the "primary government securities dealers" and First Southwest Company except that repurchase agreements shall not be executed through First Southwest Company. In addition, other regional brokers/dealers may be considered by the Investment Committee.

#### D. Collateral Securities for Certificates of Deposit and Demand Accounts

The City will accept as collateral for its certificates of deposit and demand accounts and other evidences of deposit the following securities:

- FDIC Coverage
- U.S. Treasury Bills
- U.S. Treasury Notes and Bonds
- State, city, county, school, or road district general obligation or revenue bonds\*, except that out-of-state bonds shall be limited to general obligation bonds
- City of Grand Prairie revenue bonds or general obligation bonds, time warrants, and certificates of obligation
- U.S. Government Agency and Instrumentality obligations (except for mortgage pass-through securities).

Collateral securities shall have a remaining life of no more than five years. The securities shall be marked-to-market no less frequently than monthly, and the ratio of collateral market value to amount invested plus accrued interest shall be no less than 105%

## TABLE 14 - CURRENT INVESTMENTS

As of January 31, 2013, the City's investable funds were invested in the following categories:

Type of Investment	Percentage	Total Cost
Local Government Pool and Money Market Funds	49.12%	\$114,868,304
Federal Agency and Instrumentality Notes	50.88%	118,993,250
	100.00%	\$ 233,861,554

<sup>\*\*</sup> Limited by State law to 80% of monthly average fund balance, excluding bond proceeds.

<sup>\*</sup>The securities must be rated at least "A" by one of the nationally recognized rating services. Collateral consisting of outof-state bonds shall be limited to 10% of the total collateral pledged by a financial institution.

#### TAX MATTERS

TAX EXEMPTION . . . The delivery of the Obligations are subject to the opinions of Bond Counsel to the effect that interest on the Obligations for federal income tax purposes (1) will be excludable from gross income, as defined in section 61 of the Internal Revenue Code of 1986, as amended to the date of such opinion (the "Code"), pursuant to section 103 of the Code and existing regulations, published rulings, and court decisions, and (2) will not be included in computing the alternative minimum taxable income of the owners thereof who are individuals or, except as hereinafter described, corporations. Forms of Bond Counsel's opinions relating to the Bonds and the Certificates are reproduced as Appendix C. The statutes, regulations, rulings, and court decisions on which such opinions are based are subject to change.

Interest on the Obligations owned by a corporation will be included in such corporation's adjusted current earnings for purposes of calculating the alternative minimum taxable income of such corporation, other than an S corporation, a qualified mutual fund, a real estate investment trust, a real estate mortgage investment conduit, or a financial asset securitization investment trust ("FASIT"). A corporation's alternative minimum taxable income is the basis on which the alternative minimum tax imposed by Section 55 of the Code will be computed.

In rendering the foregoing opinions, Bond Counsel will rely upon representations and certifications of the City made in certificates dated the date of delivery of the Obligations pertaining to the use, expenditure, and investment of the proceeds of the Obligations and will assume continuing compliance by the City with the provisions of the Ordinances subsequent to the issuance of the Obligations. The Ordinances contain covenants by the City with respect to, among other matters, the use of the proceeds of the Obligations and the facilities financed therewith by persons other than state or local governmental units, the manner in which the proceeds of the Obligations are to be invested, the periodic calculation and payment to the United States Treasury of arbitrage "profits" from the investment of proceeds, and the reporting of certain information to the United States Treasury. Failure to comply with any of these covenants may cause interest on the Obligations to be includable in the gross income of the owners thereof from the date of the issuance of the Obligations.

Bond Counsel's opinions are not guarantees of a result, but represent its legal judgment based upon its review of existing statutes, regulations, published rulings and court decisions and the representations and covenants of the City described above. No ruling has been sought from the Internal Revenue Service (the "IRS") with respect to the matters addressed in the opinion of Bond Counsel, and Bond Counsel's opinions are not binding on the IRS. The IRS has an ongoing program of auditing the tax-exempt status of the interest on tax-exempt obligations. If an audit of the Obligations is commenced, under current procedures the IRS is likely to treat the City as the "taxpayer," and the owners of the Obligations would have no right to participate in the audit process. In responding to or defending an audit of the tax-exempt status of the interest on the Obligations, the City may have different or conflicting interests from the owners of the Obligations. Public awareness of any future audit of the Obligations could adversely affect the value and liquidity of the Obligations during the pendency of the audit, regardless of its ultimate outcome.

Except as described above, Bond Counsel expresses no other opinion with respect to any other federal, state or local tax consequences under present law, or proposed legislation, resulting from the receipt or accrual of interest on, or the acquisition or disposition of, the Obligations. Prospective purchasers of the Obligations should be aware that the ownership of tax-exempt obligations such as the Obligations may result in collateral federal tax consequences to, among others, financial institutions, life insurance companies, property and casualty insurance companies, certain foreign corporations doing business in the United States, S corporations with subchapter C earnings and profits, individual recipients of Social Security or Railroad Retirement benefits, individuals otherwise qualifying for the earned income tax credit, owners of an interest in a FASIT, and taxpayers who may be deemed to have incurred or continued indebtedness to purchase or carry, or who have paid or incurred certain expenses allocable to, tax-exempt obligations. Prospective purchasers should consult their own tax advisors as to the applicability of these consequences to their particular circumstances.

Existing law may change to reduce or eliminate the benefit to bondholders of the exclusion of interest on the Obligations from gross income for federal income tax purposes. Any proposed legislation or administrative action, whether or not taken, could also affect the value and marketability of the Obligations. Prospective purchasers of the Obligations should consult with their own tax advisors with respect to any proposed or future changes in tax law.

TAX ACCOUNTING TREATMENT OF DISCOUNT AND PREMIUM ON CERTAIN OBLIGATIONS. . . The initial public offering price of certain Obligations (the "Discount Obligations") may be less than the amount payable on such Obligations at maturity. An amount equal to the difference between the initial public offering price of a Discount Obligation (assuming that a substantial amount of the Discount Obligations of that maturity are sold to the public at such price) and the amount payable at maturity constitutes original issue discount to the initial purchaser of such Discount Obligation. A portion of such original issue discount allocable to the holding period of such Discount Obligation by the initial purchaser will, upon the disposition of such Discount Obligation (including by reason of its payment at maturity), be treated as interest excludable from gross income, rather than as taxable gain, for federal income tax purposes, on the same terms and conditions as those for other interest on the Obligations described above under "Tax Exemption." Such interest is considered to be accrued actuarially in accordance with the constant interest method over the life of a Discount Obligation, taking into account the semiannual compounding of accrued interest, at the yield to maturity on such Discount Obligation and generally will be allocated to an initial purchaser in a different amount from the amount of the payment denominated as interest actually received by the initial purchaser during the tax year.

However, such interest may be required to be taken into account in determining the alternative minimum taxable income of a corporation, for purposes of calculating a corporation's alternative minimum tax imposed by Section 55 of the Code, and the amount of the branch profits tax applicable to certain foreign corporations doing business in the United States, even though there will not be a corresponding cash payment. In addition, the accrual of such interest may result in certain other collateral federal income tax consequences to, among others, financial institutions, life insurance companies, property and casualty insurance companies, S corporations with "subchapter C" earnings and profits, individual recipients of Social Security or Railroad Retirement benefits, individuals otherwise qualifying for the earned income tax credit, owners of an interest in a FASIT, and taxpayers who may be deemed to have incurred or continued indebtedness to purchase or carry, or who have paid or incurred certain expenses allocable to, tax-exempt obligations. Moreover, in the event of the redemption, sale or other taxable disposition of a Discount Obligation by the initial owner prior to maturity, the amount realized by such owner in excess of the basis of such Discount Obligation in the hands of such owner (adjusted upward by the portion of the original issue discount allocable to the period for which such Discount Obligation was held) is includable in gross income.

Owners of Discount Obligations should consult with their own tax advisors with respect to the determination of accrued original issue discount on Discount Obligations for federal income tax purposes and with respect to the state and local tax consequences of owning and disposing of Discount Obligations. It is possible that, under applicable provisions governing determination of state and local income taxes, accrued interest on Discount Obligations may be deemed to be received in the year of accrual even though there will not be a corresponding cash payment.

The initial public offering price of certain Obligations (the "Premium Obligations") may be greater than the amount payable on such Obligations at maturity. An amount equal to the difference between the initial public offering price of a Premium Obligation (assuming that a substantial amount of the Premium Obligations of that maturity are sold to the public at such price) and the amount payable at maturity constitutes premium to the initial purchaser of such Premium Obligations. The basis for federal income tax purposes of a Premium Obligation in the hands of such initial purchaser must be reduced each year by the amortizable Obligation premium, although no federal income tax deduction is allowed as a result of such reduction in basis for amortizable bond premium. Such reduction in basis will increase the amount of any gain (or decrease the amount of any loss) to be recognized for federal income tax purposes upon a sale or other taxable disposition of a Premium Obligation. The amount of premium which is amortizable each year by an initial purchaser is determined by using such purchaser's yield to maturity.

Purchasers of the Premium Obligations should consult with their own tax advisors with respect to the determination of amortizable bond premium on Premium Obligations for federal income tax purposes and with respect to the state and local tax consequences of owning and disposing of Premium Obligations.

#### CONTINUING DISCLOSURE OF INFORMATION

In the Ordinances, the City has made the following agreement for the benefit of the registered and beneficial owners of each series of the Obligations. The City is required to observe the agreements for so long as it remains obligated to advance funds to pay the Obligations. Under the agreement, the City will be obligated to provide certain updated financial information and operating data annually, and timely notice of specified events, to the Municipal Securities Rulemaking Board (the "MSRB").

**ANNUAL REPORTS...** The City will provide certain updated financial information and operating data to the MSRB annually. The information to be updated includes all quantitative financial information and operating data with respect to the City of the general type included in this Official Statement under Tables numbered 1 through 5 and 7 through 14 and in Appendix B. The City will update and provide this information within six months after the end of each fiscal year ending in or after 2013.

The financial information and operating data to be provided may be set forth in full in one or more documents or may be included by specific reference to any document available to the public on the MSRB's Internet Web site or filed with the Securities and Exchange Commission (the "SEC"), as permitted by SEC Rule 15c2-12 (the "Rule"). The updated information will include audited financial statements, if the City commissions an audit and it is completed by the required time. If audited financial statements are not available by the required time, the City will provide unaudited financial information of the general type described in the preceding paragraph by the required time, and audited financial statements when and if such audited financial statements become available. Any such financial statements will be prepared in accordance with the accounting principles described in Appendix B or such other accounting principles as the City may be required to employ from time to time pursuant to State law or regulation.

The City's current fiscal year end is September 30. Accordingly, it must provide updated information by March 31 in each year, unless the City changes its fiscal year. If the City changes its fiscal year, it will notify the MSRB of the change.

NOTICE OF CERTAIN EVENTS...The City will also provide timely notices of certain events to the MSRB. The City will provide notice of any of the following events with respect to the Obligations to the MSRB in a timely manner (but not in excess of ten business days after the occurrence of the event): (1) principal and interest payment delinquencies; (2) non-payment related defaults, if material; (3) unscheduled draws on debt service reserves reflecting financial difficulties; (4) unscheduled draws on credit enhancements reflecting financial difficulties; (5) substitution of credit or liquidity providers, or their failure to perform;

(6) adverse tax opinions, the issuance by the Internal Revenue Service of proposed or final determinations of taxability, Notices of Proposed Issue (IRS Form 5701-TEB), or other material notices or determinations with respect to the tax status of the Obligations, or other material events affecting the tax status of the Obligations; (7) modifications to rights of holders of the Obligations, if material; (8) Obligation calls, if material, and tender offers; (9) defeasances; (10) release, substitution, or sale of property securing repayment of the Obligations, if material; (11) rating changes; (12) bankruptcy, insolvency, receivership, or similar event of the City, which shall occur as described below; (13) the consummation of a merger, consolidation, or acquisition involving the City or the sale of all or substantially all of its assets, other than in the ordinary course of business, the entry into of a definitive agreement to undertake such an action or the termination of a definitive agreement relating to any such actions, other than pursuant to its terms, if material; and (14) appointment of a successor or additional trustee or the change of name of a trustee, if material. In addition, the City will provide timely notice of any failure by the City to provide annual financial information in accordance with their agreement described above under "Annual Reports".

For these purposes, any event described in (12) in the immediately preceding paragraph is considered to occur when any of the following occur: the appointment of a receiver, fiscal agent, or similar officer for the City in a proceeding under the United States Bankruptcy Code or in any other proceeding under state or federal law in which a court or governmental authority has assumed jurisdiction over substantially all of the assets or business of the City, or if such jurisdiction has been assumed by leaving the existing governing body and officials or officers in possession but subject to the supervision and orders of a court or governmental authority, or the entry of an order confirming a plan of reorganization, arrangement, or liquidation by a court or governmental authority having supervision or jurisdiction over substantially all of the assets or business of the City.

**AVAILABILITY OF INFORMATION...** The City has agreed to provide the foregoing financial and operating information only as described above. Investors may access continuing disclosure information filed with the MSRB free of charge at <a href="https://www.emma.msrb.org">www.emma.msrb.org</a>.

LIMITATIONS AND AMENDMENTS. . . The City has agreed to update information and to provide notices of certain specified events only as described above. The City has not agreed to provide other information that may be relevant or material to a complete presentation of its financial results of operations, condition or prospects or agreed to update any information that is provided, except as described above. The City makes no representation or warranty concerning such information or concerning its usefulness to a decision to invest in or sell Obligations at any future date. The City disclaims any contractual or tort liability for damages resulting in whole or in part from any breach of its continuing disclosure agreement or from any statement made pursuant to its agreement, although the registered and beneficial owners of Obligations may seek a writ of mandamus to compel the City to comply with its agreement.

The City may amend its continuing disclosure agreements from time to time to adapt to changed circumstances that arise from a change in legal requirements, a change in law, or a change in the identity, nature, status or type of operations of the City, if (i) the agreement, as amended, would have permitted an underwriter to purchase or sell Obligations in the offering described herein in compliance with the Rule, taking into account any amendments or interpretations of the Rule to the date of such amendment, as well as such changed circumstances, and (ii) either (a) the registered and beneficial owners of a majority in aggregate principal amount of the outstanding Obligations consent to the amendment or (b) any person unaffiliated with the City (such as nationally recognized bond counsel) determines that the amendment will not materially impair the interests of the registered and beneficial owners of the Obligations. The City may also amend or repeal the provisions of its continuing disclosure agreements if the SEC amends or repeals the applicable provisions of the Rule or a court of final jurisdiction enters judgment that such provisions of the Rule are invalid, but only if and to the extent that the provisions of this sentence would not prevent an underwriter from lawfully purchasing or selling Obligations in the primary offering of the Obligations. If the City so amends the continuing disclosure agreements, it has agreed to include with the next financial information and operating data provided in accordance with its agreement described above under "Annual Reports" an explanation, in narrative form, of the reasons for the amendment and of the impact of any change in the type of financial information and operating data so provided.

**COMPLIANCE WITH PRIOR UNDERTAKINGS.** . . During the last five years, the City has complied in all material respects with all continuing disclosure agreements made by it in accordance with the Rule.

(THE REMAINDER OF THIS PAGE LEFT BLANK INTENTIONALLY)

#### OTHER INFORMATION

#### **RATINGS**

The Obligations have been rated "AAA" with a Stable outlook by Standard and Poor's Ratings Services, a Standard and Poor's Financial Services LLC business ("S&P") and "AA+" with a Stable outlook by Fitch Ratings, Inc. ("Fitch") without regard to credit enhancement. An explanation of the significance of such ratings may be obtained from the company furnishing the rating. The ratings reflect only the respective views of such organizations and the City makes no representation as to the appropriateness of the ratings. There is no assurance that such ratings will continue for any given period of time or that they will not be revised downward or withdrawn entirely by either or both of such rating companies, if in the judgment of either or both companies, circumstances so warrant. Any such downward revision or withdrawal of such ratings, or either of them, may have an adverse effect on the market price of the Obligations.

#### LITIGATION

City staff believes there is no pending litigation against the City that would have a material adverse financial impact upon the City or its operations.

#### REGISTRATION AND QUALIFICATION OF OBLIGATIONS FOR SALE

The sale of the Obligations has not been registered under the Federal Securities Act of 1933, as amended, in reliance upon the exemption provided thereunder by Section 3(a)(2); and the Obligations have not been qualified under the Securities Act of Texas in reliance upon various exemptions contained therein; nor have the Obligations been qualified under the securities acts of any jurisdiction. The City assumes no responsibility for qualification of the Obligations under the securities laws of any jurisdiction in which the Obligations may be sold, assigned, pledged, hypothecated or otherwise transferred. This disclaimer of responsibility for qualification for sale or other disposition of the Obligations shall not be construed as an interpretation of any kind with regard to the availability of any exemption from securities registration provisions.

#### LEGAL INVESTMENTS AND ELIGIBILITY TO SECURE PUBLIC FUNDS IN TEXAS

Section 1201.041 of the Public Security Procedures Act (V.T.C.A., Chapter 1201, Government Code, as amended) provides that the Obligations are negotiable instruments, investment securities governed by V.T.C.A., Chapter 8, Business and Commerce Code, as amended, and are legal and authorized investments for insurance companies, fiduciaries, trustees, or for the sinking funds of municipalities or other political subdivisions or public agencies of the State. With respect to investment in the Obligations by municipalities or other political subdivisions or public agencies of the State, the Public Funds Investment Act, V.T.C.A., Government Code, Chapter 2256, as amended, requires that the Obligations be assigned a rating of not less than "A" or its equivalent as to investment quality by a national rating agency. See "OTHER INFORMATION – Ratings" herein. In addition, various provisions of the Texas Finance Code provide that, subject to a prudent investor standard, the Obligations are legal investments for state banks, savings banks, trust companies with capital of one million dollars or more, and savings and loan associations. The Obligations are eligible to secure deposits of any public funds of the State, its agencies, and its political subdivisions, and are legal security for those deposits to the extent of their market value. No review by the City has been made of the laws in other states to determine whether the Obligations are legal investments for various institutions in those states. No representation is made that the Obligations will be acceptable to public entities to secure their deposits or acceptable to such institutions for investment purposes.

The City made no investigation of other laws, rules, regulations or investment criteria which might apply to such institutions or entities or which might limit the suitability of the Obligations for any of the foregoing purposes or limit the authority of such institutions or entities to purchase or invest in the Obligations for such purposes.

## LEGAL OPINIONS AND NO LITIGATION CERTIFICATE

The City will furnish the Purchaser complete transcripts of proceedings had incident to the authorization and issuance of the Obligations, including the unqualified approving legal opinions of the Attorney General of Texas approving the Initial Bond and the Initial Certificate and to the effect that the Obligations are valid and legally binding obligations of the City and, based upon examination of such transcripts of proceedings, the approving legal opinions of Bond Counsel, to like effect and to the effect that the interest on the Obligations will be excludable from gross income for federal income tax purposes under Section 103(a) of the Code, subject to the matters described under "TAX MATTERS" herein, including the alternative minimum tax on corporations. The customary closing papers, including a certificate of the City as described under "OTHER INFORMATION - Certification of the Official Statement" will also be furnished to the Purchaser. Though it represents the Financial Advisor and investment banking firms such as the Purchaser from time to time in matters unrelated to the issuance of the Obligations, Bond Counsel has been engaged by and only represents the City in connection with the issuance of the Obligations. Bond Counsel was not requested to participate, and did not take part, in the preparation of the Notice of Sale and Bidding Instructions, the Official Bid Form and the Official Statement, and such firm has not assumed any responsibility with respect thereto or undertaken

independently to verify any of the information contained therein, except that, in its capacity as Bond Counsel, such firm has reviewed the information describing the Obligations in the Official Statement to verify that such description conforms to the provisions of the Ordinances. The legal fee to be paid Bond Counsel for services rendered in connection with the issuance of the Obligations is contingent on the sale and delivery of the Obligations.

The various legal opinions to be delivered concurrently with the delivery of the Obligations express the professional judgment of the attorneys rendering the opinions as to the legal issues explicitly addressed therein. In rendering a legal opinion, the attorney does not become an insurer or guarantor of the expression of professional judgment, of the transaction opined upon, or of the future performance of the parties to the transaction. Nor does the rendering of an opinion guarantee the outcome of any legal dispute that may arise out of the transaction.

#### FINANCIAL ADVISOR

First Southwest Company is employed as Financial Advisor to the City in connection with the issuance of the Obligations. The Financial Advisor's fee for services rendered with respect to the sale of the Obligations is contingent upon the issuance and delivery of the Obligations. First Southwest Company, in its capacity as Financial Advisor, does not assume any responsibility for the information, covenants and representations contained in any of the legal documents with respect to the federal income tax status of the Obligations, or the possible impact of any present, pending or future actions taken by any legislative or judicial bodies.

The Financial Advisor to the City has provided the following sentence for inclusion in this Official Statement. The Financial Advisor has reviewed the information in this Official Statement in accordance with, and as part of, its responsibilities to the City and, as applicable, to investors under the federal securities laws as applied to the facts and circumstances of this transaction, but the Financial Advisor does not guarantee the accuracy or completeness of such information.

#### INITIAL PURCHASER OF THE BONDS

After requesting competitive bids for the Bonds, the City accepted the bid of BOSC, Inc. (the "Initial Purchaser of the Bonds") to purchase the Bonds at the interest rates shown on page 2 of the Official Statement at a price of par plus a cash premium of \$289,423.88. The Initial Purchaser of the Bonds can give no assurance that any trading market will be developed for the Bonds after their sale by the City to the Initial Purchaser of the Bonds. The City has no control over the price at which the Bonds are subsequently sold and the initial yields at which the Bonds will be priced and reoffered will be established by and will be the responsibility of the Initial Purchaser of the Bonds.

## INITIAL PURCHASER OF THE CERTIFICATES

After requesting competitive bids for the Certificates, the City accepted the bid of Robert W. Baird & Co., Inc. (the "Initial Purchaser of the Certificates" and, together with the Initial Purchaser of the Bonds, the "Purchaser" or "Initial Purchaser") to purchase the Certificates at the interest rates shown on page 4 of the Official Statement at a price of par plus a cash premium of \$179,209.61. The Initial Purchaser of the Certificates can give no assurance that any trading market will be developed for the Certificates after their sale by the City to the Initial Purchaser of the Certificates. The City has no control over the price at which the Certificates are subsequently sold and the initial yields at which the Certificates will be priced and reoffered will be established by and will be the responsibility of the Initial Purchaser of the Certificates.

#### FORWARD-LOOKING STATEMENTS DISCLAIMER

The statements contained in this Official Statement, and in any other information provided by the City, that are not purely historical, are forward-looking statements, including statements regarding the City's expectations, hopes, intentions, or strategies regarding the future. Readers should not place undue reliance on forward-looking statements. All forward-looking statements included in this Official Statement are based on information available to the City on the date hereof, and the City assumes no obligation to update any such forward-looking statements. The City's actual results could differ materially from those discussed in such forward-looking statements.

The forward-looking statements included herein are necessarily based on various assumptions and estimates and are inherently subject to various risks and uncertainties, including risks and uncertainties relating to the possible invalidity of the underlying assumptions and estimates and possible changes or developments in social, economic, business, industry, market, legal, and regulatory circumstances and conditions and actions taken or omitted to be taken by third parties, including customers, suppliers, business partners and competitors, and legislative, judicial, and other governmental authorities and officials. Assumptions related to the foregoing involve judgments with respect to, among other things, future economic, competitive, and market conditions and future business decisions, all of which are difficult or impossible to predict accurately and many of which are beyond the control of the City. Any of such assumptions could be inaccurate and, therefore, there can be no assurance that the forward-looking statements included in this Official Statement will prove to be accurate.

#### CERTIFICATION OF THE OFFICIAL STATEMENT

At the time of payment for and delivery of the Obligations, the City will furnish the Purchaser a certificate, executed by an authorized representative of the City, acting in such person's representative capacity, to the effect that to the best of such person's knowledge and belief: (a) the descriptions and statements of or pertaining to the City contained in the Official Statement, and any addenda, supplement or amendment thereto, on the date of the Official Statement, on the date of sale of the Obligations and the acceptance of the best bid therefor, and on the date of the delivery, were and are true and correct in all material respects; (b) insofar as the City and its affairs, including its financial affairs, are concerned, the Official Statement did not and does not contain an untrue statement of a material fact or omit to state a material fact required to be stated therein or necessary to make the statements therein, in light of the circumstances under which they were made, not misleading in any material respect; (c) insofar as the descriptions and statements, including financial data, of or pertaining to entities, other than the City, and their activities contained in the Official Statement are concerned, such statements and data have been obtained from sources which the City believes to be reliable and the City has no reason to believe that they are untrue in any material respect; and (d) there has been no material adverse change in the financial condition of the City since the date of the last audited financial statements of the City.

The respective Ordinances authorizing the issuance of the Obligations approved the form and content of this Official Statement, and any addenda, supplement or amendment thereto, and authorized its further use in the reoffering of the Obligations by the Purchaser.

Charles England
Mayor
City of Grand Prairie, Texas

ATTEST:

Cathy Dimaggio
City Secretary
City of Grand Prairie, Texas



## SCHEDULE OF REFUNDED OBLIGATIONS

General Obligation Bonds, Series 2005A

Original	Original	Interest	
Dated Date	Maturity Date	Rates	 Amount
9/1/2005	2/15/2014	4.000%	\$ 100,000
	2/15/2015	3.750%	105,000
	2/15/2016	3.750%	110,000
	2/15/2017	3.750%	 110,000
			\$ 425,000

Combination Tax and Tax Increment Certificates of Obligation, Series 2005A (Reinvestment Zone Number 2)

Original	Original	Interest	
Dated Date	Maturity Date	Rates	 Amount
3/15/2005	2/15/2014	4.000%	\$ 50,000
	2/15/2015	4.000%	50,000
	2/15/2016	4.000%	50,000
	2/15/2017	4.000%	55,000
	2/15/2018	4.500%	20,000
	2/15/2019	4.500%	25,000
	2/15/2020	4.500%	 25,000
			\$ 275,000

The Series 2005A Bonds and the Series 2005A Certificates will be redeemed on April 22, 2013 at a price of par plus accrued interest to the redemption date.

## SCHEDULE OF REFUNDED OBLIGATIONS

Combination Tax and Revenue Certificates of Obligation, Series 2005

Original	Original	Interest	
Dated Date	Maturity Date	Rates	 Amount
3/15/2005	2/15/2014	4.000%	\$ 110,000
	2/15/2015	4.000%	115,000
	2/15/2016	4.000%	115,000
	2/15/2017	4.000%	125,000
	2/15/2018	4.500%	50,000
	2/15/2019	4.500%	55,000
	2/15/2020	4.500%	55,000
	2/15/2021	4.500%	60,000
	2/15/2022	4.500%	60,000
	2/15/2023	4.500%	65,000
	2/15/2024	4.500%	65,000
	2/15/2025	4.500%	70,000
			\$ 945,000

General Obligation Refunding and Improvement Bonds, Series 2005

		•	
Original	Original	Interest	
Dated Date	Maturity Date	Rates	Amount
3/15/2005	2/15/2014	4.000%	\$ 1,180,000
	2/15/2015	4.000%	1,230,000
	2/15/2016	4.000%	1,290,000
	2/15/2017	4.000%	1,295,000
	2/15/2018	4.500%	350,000
	2/15/2019	4.500%	240,000
	2/15/2020	4.500%	250,000
	2/15/2021	4.500%	80,000
	2/15/2022	4.500%	85,000
	2/15/2023	4.500%	90,000
	2/15/2024	4.500%	95,000
	2/15/2025	4.500%	100,000
			\$ 6,285,000

The Series 2005 Certificates and the Series 2005 Bonds will be redeemed on April 22, 2013 at a price of par plus accrued interest to the redemption date.

# APPENDIX A

GENERAL INFORMATION REGARDING THE CITY



#### THE CITY

#### LOCATION

The City of Grand Prairie, Texas (the "City"), is centrally located amid the estimated 6 million people in the Dallas/Fort Worth Area. The community, with an estimated population of 175,396 (Census 2010), stretches 28 miles long by about eight miles at its widest point. The City covers about 80 square miles.

#### TRANSPORTATION

The City has access to four major interstate highway systems - I-20, I-30, I-35 & I-45 - five state highway systems - SH 360, SH 180, SH 303, Loop 12 and FM 1382 - and U.S. 287 run through the City, or are within 15-30 minutes of the City's boundaries.

- > IH 20: an eight-lane east-west expressway that passes through south of the City, linking the City to Dallas and Fort Worth. West of Fort Worth, IH 20 leads to Abilene and Odessa. Eastward destinations on IH 20 are Tyler, Longview and Shreveport, La.
- > IH 30: a six-lane east-west expressway that passes through north of the City and also links the City to Dallas and Fort Worth. IH 30 links to IH 20 in west Fort Worth. Eastward destinations on IH 30 are Greenville, Texarkana and Arkansas.
- > SH 360: a six-lane north-south expressway running along the western edge of the city, a key route to Dallas-Fort Worth International Airport.
- > SH 161: a four and six-lane north-south tollway to run 10.5 miles through Grand Prairie from the northern City limits to I-20. The frontage of the highway is under construction.

The City's Municipal Airport serves small piston planes to large business turboprop aircraft and helicopters. The airport has a 4,000-foot-long, 75-foot-wide lighted, concrete runway, repair service and cargo handling, a helipad, dining facilities, and support facilities for training, private aviation and business flying activities. The airport is designated in the FAA National Plan of Integrated Airport System and the Texas Aeronautical Facilities Plan. Hangar space is available for nearly 233 aircraft, with tie-down space and FBO services available.

The Dallas/Fort Worth International Airport, the 3<sup>rd</sup> largest airport in the world in terms of operations (8<sup>th</sup> in terms of passengers), lies about five miles north of the City's northern border. It serves 57 million passengers and provides nonstop service to 191 domestic and international destinations (www.dfwairport.com).

#### POPULATION

The estimated population for 2013 is 175,960. From the 1990 Census to the 2010 Census, the City's population increased 38 percent.

#### DEMOGRAPHICS

2010 Census estimates of the City Non-Hispanic population breakdown were 29.1 percent white, 19.6 percent black, 6.5 percent Asian and Pacific Islander, 0.4 percent American Indian, 1.7 percent other, Hispanic of any race comprises 42.7% of the populaton.

About 42.7 percent of the population was estimated to be of Hispanic origin in 2010.

In the 2000 Census, the composition was 47.2 percent white, 13.3 percent black, 0.53 percent American Indian, 4.4 percent Asian or Pacific Islander and 1.57 percent other race, 33 percent were of Hispanic origin.

Age distribution estimates of residents, according to the 2010 Census, are 64.7 percent ages 21 and older, 6.9 percent older than 65, and 30.9 percent younger than 18.

The 2010 median household income was estimated to be \$51,368 (American Community Survey Census).

## INDUSTRIAL BASE

Wholesale trade (distribution), manufacturing and retail trade companies are the largest industrial sectors in the City.

## INDUSTRY PROFILE, 2012

Industry	Percent of Total gross sales
Construction	5.4%
Finance, Insurance	0.1%
M anufacturing	30.4%
Retail	21.9%
Other Services (Ex Public Administration)	1.8%
Transportation, Warehousing	0.5%
Wholesale Trade	20.2%
Ag, forestry, fishing	0.0%
Mining	0.0%
Utilities	0.0%
Information	0.2%
Real Estate, Rental, Leasing	3.6%
Professional, Scientific, Tech Svcs	0.9%
Management of Companies, Enterprises	2.2%
Administrative, Support, Waste Mgmt, Remediation Svcs	1.4%
Educational Services	0.3%
Health Care, Social Assistance	0.7%
Arts, Entertainment, Recreation	0.7%
Accommodation, Food Services	7.8%

Source: Texas Comptroller.

## LABOR FORCE

The City's Household Employment Annual Averages

Year	Civilian Labor Force	Employ ment	Unemployment	Unemployment Rate
2008	76,722	72,697	4,025	5.2%
2009	77,806	71,406	6,400	8.2%
2010	87,796	80,443	7,353	8.4%
2011	88,814	81,889	6,925	7.8%
2012 (1)	90,401	84,754	5,647	6.2%

Source: Texas Workforce Commission.

(1) 2012 based on average through November 2012.

#### **EMPLOYERS**

		Estimated
Company	Product-Service	Employees
Grand Prairie ISD	Administration of Education Programs	3,300
Lockheed Martin Missiles and Fire Control	Research & Development in the Physical, Engineering & Sciences	3,000
Poly-America Inc	Unsupported Plastics Packaging Firm and Sheet Manufacturing	1,800
Bell Helicopter-Textron	Aircraft Manufacturing	1,300
Lone Star Park at Grand Prairie	Racetracks	1,100
City of Grand Prairie	Public Administration	1,200
Triumph Aero Structures - Vought	Aircraft Engine and Engine Parts Manufacturing	700
Siemens Energy & Automation	Switchgear and Switchboard Apparatus Manufacturing	500
American Eurocopter	Aircraft Manufacturing	500
Hanson Pipe & Products	Concrete Pipe Manufacturing	400
Wal-Mart	Warehouse, Clubs and Superstores	400
Office Depot	Retail	400

#### RECREATION

Recreational facilities include the 7,500-acre Joe Pool Lake, championship-level Tangle Ridge Golf Club, Lone Star Park at Grand Prairie and more than 52 public parks on 4,900 acres.

Parks and Recreation facilities include an extreme skate park, two multipurpose recreation centers, an active adult center, a senior center, indoor pool, three outdoor pools, five softball and baseball complexes, two golf courses, 32 tennis courts, a soccer complex, a central park and the recently acquired lake parks on Joe Pool Lake.

Ripley's Believe It Or Not, The Palace of Wax and Trader's Village in the City are popular entertainment and shopping locations. Nearby are Six Flags over Texas in Arlington and zoos, art museums, symphonies and ballet in Dallas and Fort Worth.

- One of three Class 1 horse-racing tracks in Texas, Lone Star Park at Grand Prairie opened for live races in April 1997. The track's simulcast pavilion opened in mid-1996.
- Professional Sports: the Dallas Cowboys of the National Football League, the Texas Rangers of Major League Baseball, the Dallas Mavericks of the National Basketball Association, the Dallas Stars of the National Hockey League, the FC Dallas of Major League Soccer and the Grand Prairie Air Hogs of the American Associate of Independent Baseball. All have home games within 5-25 minutes of the City.
- NCAA-event schools: Southern Methodist University and Texas Christian University in Dallas and Fort Worth.

Cedar Hill State Park, just east of south of the City, offers 355, mostly wooded campsites in the Dallas-Fort Worth hill country. Among park facilities are two lighted fishing jetties and boat access to Joe Pool Lake.

#### **EDUCATION**

Seven public universities and eight independent universities, including health related education facilities, in the region totaled enrollment of 139,860 in 2010 (Texas Higher Education Coordinating Board). The universities, among them University of Texas campuses (Arlington and Dallas), offer programs from engineering to business and degrees from bachelor's to medical doctorates.

The Dallas and Tarrant counties public community colleges - the nearest of them Mountain View in Dallas, North Lake in Irving, Cedar Valley in Lancaster, the Southeast campus of Tarrant County College in Arlington, and El Centro in Dallas - counted over 140,000 students in 2010 (Texas Higher Education Coordinating Board). Additionally, three technically oriented post-secondary schools are within 30 minutes of the City.

In addition to their degree programs, many of these colleges and universities offer business consulting, employee training specific to a company's skill demands, community health care services, economic and land development research, computer and information services and library facilities open to the community.

Grand Prairie Independent School District (the "GPISD") and the Arlington Independent School District (the "AISD") predominate among the six school districts with boundaries in the City.

GPISD comprises 24 elementary schools, seven middle schools, two ninth grade centers, four senior high schools, one alternative education school and one early childhood center. Students whose residences are on the Dallas County side of the City attend GPISD.

Students who reside in Tarrant County and Grand Prairie attend AISD, which comprises of nine high schools, 13 junior high schools, and 52 elementary schools (six in the City). AISD has no junior high schools or high schools in the City.

# APPENDIX B

## EXCERPTS FROM THE

## CITY OF GRAND PRAIRIE, TEXAS

## ANNUAL FINANCIAL REPORT

For the Year Ended September 30, 2012

The information contained in this Appendix consists of excerpts from the City of Grand Prairie, Texas Annual Financial Report for the Year Ended September 30, 2012, and is not intended to be a complete statement of the City's financial condition. Reference is made to the complete Report for further information.





#### INDEPENDENT AUDITOR'S REPORT

Honorable Mayor and Members of the City Council City of Grand Prairie, Texas

We have audited the accompanying financial statements of the governmental activities, the business-type activities, the discretely presented component units, each major fund and the aggregate remaining fund information of the City of Grand Prairie (the City) as of and for the year ended September 30, 2012, which collectively comprise the City's basic financial statements, as listed in the table of contents. These basic financial statements are the responsibility of the City's management. Our responsibility is to express an opinion on these basic financial statements based on our audit. We did not audit the component unit financial statements for the Grand Prairie Housing Finance Corporation (a discretely presented component unit). Those financial statements were audited by other auditors in accordance with auditing standards generally accepted in the United States of America, whose report thereon has been furnished to us, and our opinion, insofar as it relates to the amounts included for the Grand Prairie Housing Finance Corporation is based on the report of other auditors.

We conducted our audit in accordance with auditing standards generally accepted in the United States of America and *Government Auditing Standards*, issued by the Comptroller General of the United States. Those standards require that we plan and perform the audit to obtain reasonable assurance about whether the financial statements are free of material misstatement. An audit includes examining, on a test basis, evidence supporting the amounts and disclosures in the financial statements. An audit also includes assessing the accounting principles used and significant estimates made by management, as well as evaluating the overall financial statement presentation. We believe that our audit and the report of other auditors provide a reasonable basis for our opinions.

In our opinion, based on our audit and the report of other auditors, the financial statements referred to above present fairly, in all material respects, the financial position of the governmental activities, the business-type activities, the discretely presented component units, each major fund, and the aggregate remaining fund information of the City of Grand Prairie as of September 30, 2012, and the respective changes in financial position and cash flows, where applicable, thereof, for the year then ended in conformity with accounting principles generally accepted in the United States of America.

In accordance with *Government Auditing Standards*, we have also issued our report dated February 28, 2013 on our consideration of the City's internal control over financial reporting and on our tests of its compliance with certain provisions of laws, regulations, contracts, and grant agreements and other matters. The purpose of that report is to describe the scope of our testing of internal control over financial reporting and compliance and the results of that testing, and not to provide an opinion on the internal control over financial reporting or on compliance. That report is an integral part of an audit performed in accordance with *Government Auditing Standards* and should be considered in assessing the results of our audit.

City of Grand Prairie, Texas

Page 2

Accounting principles generally accepted in the United States of America require that the management's discussion and analysis, budget to actual schedules for the General Fund and Section 8 Fund, Texas Municipal Retirement System – Schedule of Funding Progress, and Other Post Employment Benefits – Schedule of Funding Progress be presented to supplement the basic financial statements. Such information, although not a part of the basic financial statements, is required by the Governmental Accounting Standards Board, who considers it to be an essential part of financial reporting for placing the basic financial statements in an appropriate operational, economic, or historical context. We have applied certain limited procedures to the required supplementary information in accordance with auditing standards generally accepted in the United States of America, which consisted of inquiries of management about the methods of preparing the information and comparing the information with management's responses to our inquiries, to the basic financial statements and other knowledge we obtained during our audit of the basic financial statements. We do not express an opinion or provide any assurance on the information because the limited procedures do not provide us with sufficient evidence to express an opinion or provide any assurance.

Our audit was conducted for the purpose of forming opinions on the basic financial statements that collectively comprise the City's financial statements as a whole. The introductory section, combining and individual fund financial statements and schedules and statistical tables listed in the table of contents are presented for purposes of additional analysis and are not a required part of the basic financial statements of the City. The combining and individual fund financial statements and schedules are the responsibility of management and were derived from and relate directly to the underlying accounting and other records used to prepare the financial statements. The information has been subjected to the auditing procedures applied in the audit of the financial statements and certain additional procedures, including comparing and reconciling such information directly to the underlying accounting and other records used to prepare the financial statements or to the financial statements themselves, and other additional procedures in accordance with auditing standards generally accepted in the United States of America. In our opinion, the information is fairly stated in all material respects in relation to the financial statements as a whole. The introductory section and statistical tables have not been subjected to the auditing procedures applied in the audit of the basic financial statements and, accordingly, we express no opinion on such data.

WEAVER AND TIDWELL, L.L.P.

Wenn and Didwer do

Dallas, Texas February 28, 2013



# CITY OF GRAND PRAIRIE, TEXAS MANAGEMENT'S DISCUSSION AND ANALYSIS FOR THE FISCAL YEAR ENDED SEPTEMBER 30, 2012 (Unaudited)

As management of the City of Grand Prairie, Texas ("the City"), we offer to readers of the City's financial statements this narrative overview and analysis of the financial activities of the City for the fiscal year ended September 30, 2012. We encourage readers to consider the information presented here in conjunction with additional information that we have furnished in our letter of transmittal. Also, unless otherwise indicated, all amounts presented are for the City's primary government and exclude any component unit.

#### FINANCIAL HIGHLIGHTS

- The assets of the City exceeded its liabilities (net assets) at September 30, 2012, by \$637,782,620. Of this amount, \$119,822,569 may be used to meet the government's ongoing obligations to citizens and creditors (unrestricted net assets).
- The City's net assets increased by \$1,773,496 for the fiscal year ended September 30, 2012. Capital contributions from private developers for improvements to the City's infrastructure accounted for \$809,186 or 45.6% of the increase in the City's net assets.
- The City's governmental funds reported combined ending fund balances of \$124,640,700 at September 30, 2012, a decrease of \$30,208,786 in comparison with restated beginning combined fund balances. Of the governmental funds reported combined fund balances, \$25,938,708 or 20.8% is available for spending within City guidelines (unassigned fund balance).
- The City's unassigned fund balance for the general fund was \$25,938,708 at year end or 29.9% of total general fund expenditures for the reported fiscal year.
- The City's total long-term liabilities of \$344,883,172 decreased by \$26,752,131 or 7.2% during the reported fiscal year. In fiscal year 2012, the City issued general obligation, certificates of obligation, water and wastewater revenue, a combined \$48,565,000.

## **OVERVIEW OF THE FINANCIAL STATEMENTS**

This discussion and analysis is intended to serve as an introduction to the City's basic financial statements. The City's basic financial statements comprise of three components: 1) government-wide financial statements, 2) fund financial statements, and 3) notes to the financial statements. This report also contains other supplementary information in addition to the basic financial statements themselves. Such supplementary information is unaudited and is presented to provide the reader with additional information for further analysis.

**Government-wide financial statements.** The government-wide financial statements are designed to provide readers with a broad overview of the City's finances in a manner similar to that of a private-sector business.

The statement of net assets presents information on all of the City's assets and liabilities, with the difference between the two reported as net assets. Over time, increases and decreases in net assets may serve as a useful indicator of whether the financial position of the City is improving or deteriorating.

The statement of activities presents information showing how the government's net assets changed during the most recent fiscal year. All changes in net assets are reported as soon as the underlying event giving rise to the change occurs, regardless of the timing of related cash flows. Thus, revenues and expenses are reported in this statement for some items that will only result in cash flows in future fiscal periods (e.g. uncollected taxes and earned but unused vacation leave).

Both of the government-wide financial statements distinguish functions of the City that are principally supported by taxes and intergovernmental revenues (government activities) from other functions that are intended to recover all or a significant portion of their costs through user fees and charges (business-type activities). The governmental activities of the City include public safety, recreation and leisure, development services, and the general government support services. Development services includes among other services the City's planning, public works, transportation, housing, and community development activities. The business-type activities of the City include water and wastewater system, a solid waste sanitary landfill, a storm water drainage utility system, a municipal airport, and municipal golf courses.

The government-wide financial statements include not only the City itself (known as the primary government), but also the Grand Prairie Sports Facilities Development Corporation, Inc. (the "Sports Corporation") and the Grand Prairie Housing Finance Corporation ("HFC") as component units. Both are legally, financially, and administratively autonomous separate corporations. HFC issues tax exempt revenue bonds to supply mortgage financing for low income home buyers and multi-family developments, and engages in other affordable housing activities. The Sports Corporation oversees the Lone Star Park at Grand Prairie horse track facility.

The Crime Control and Prevention District is a legally separate entity that is financially accountable to the City. A blended presentation has been used to report the financial information of this component unit.

The government-wide financial statements can be found on pages 15-17 of this report.

**Fund financial statements.** A fund is a grouping of related accounts that is used to maintain control over resources that have been segregated for specific activities or objectives. The City, like other state and local governments, uses fund accounting to ensure and demonstrate compliance with finance-related legal requirements. All of the funds of the City can be divided into two categories: governmental funds and proprietary funds. The City does not have any funds that are used to account for resources held for the benefit of parties outside the government (fiduciary funds).

**Governmental funds.** Governmental funds are used to account for essentially the same functions reported as governmental activities in the government-wide financial statements. However, unlike government-wide financial statements, governmental fund financial statements focus on near-term inflows and outflows of spendable resources, as well as on balances of spendable resources available at the end of the fiscal year. Such information may be useful in evaluating a government's near-term financing requirements.

Because the focus of governmental funds is narrower than that of the government-wide financial statements, it is useful to compare the information presented for governmental funds with similar information presented for governmental activities in the government-wide financial statements. By doing so, readers may better understand the long-term impact of the government's near-term financing decisions. Both the governmental fund balance sheet and the governmental fund statement of revenues, expenditures, and changes in fund balances provide a reconciliation to facilitate this comparison between governmental funds and governmental activities.

The City has four major governmental funds: General Fund, Section 8 Fund, Street Improvements Fund and Debt Service Fund. Information is presented separately in the governmental fund balance sheet and in the governmental fund statement of revenues, expenditures, and changes in fund balances for each of the major governmental funds. Data from the other governmental funds are combined into a single, aggregated presentation. Individual fund data for each of these non-major governmental funds is provided in the form of combining statements elsewhere in this report.

The City adopts an annual appropriating budget for its General Fund and certain other governmental funds of significance to governance. Budgetary comparison schedules have been provided for the General Fund and Section 8 Fund to demonstrate compliance with this budget.

The basic governmental fund financial statements can be found on pages 18-21 of this report.

**Proprietary funds.** The City maintains two different types of proprietary funds, enterprise funds and internal service funds. Enterprise funds are used to report the same functions presented as business-type activities of the government-wide financial statements. The City uses enterprise funds to account for its respective water and wastewater system, solid waste sanitary landfill, storm water utility, municipal airport, and municipal golf courses operating, investing, and financing activities. Internal service funds are an accounting device used to accumulate and allocate costs internally among the City's various functions. The City uses internal service funds to account for vehicle and equipment maintenance and the premiums, deductibles, and claims for all insurance programs (e.g. employee health, workers compensation, general liability, etc.). Because these services benefit both governmental and business-type functions, they have been allocated to both activities in the government-wide financial statements in proportion to services received.

Proprietary funds provide the same type of information as the government-wide financial statements, only in more detail. The City has five enterprise funds of which one is a major enterprise fund, the Water Wastewater Fund. Data from the other enterprise funds are combined into a single, aggregated presentation in the proprietary fund financial statements. Individual fund data for each of these non-major enterprise funds is provided in the form of combining statements elsewhere in this report. The City's two internal service funds are combined into a single, aggregated presentation in the proprietary fund financial statements. Individual fund data for the City's internal service funds is provided in the form of combining statements elsewhere in this report.

The basic proprietary fund financial statements can be found on pages 22-24 of this report.

**Notes to the financial statements.** The notes provide additional information that is essential to a full understanding of the data provided in the government-wide and fund financial statements. The notes to the financial statements can be found on pages 25-80 of this report.

**Other information.** In addition to the basic financial statements and accompanying notes, this report also presents certain required supplementary information concerning the City's progress in funding its obligation to provide pension benefits to its employees. Required supplementary information can be found on pages 81-86 of this report.

The combining statements referred to earlier in connection with non-major governmental funds, non-major enterprise funds, and internal service funds are presented immediately following the required supplementary information. Combining and individual fund statements and schedules can be found on pages 87-116 of this report.

#### **GOVERNMENT-WIDE FINANCIAL ANALYSIS**

As noted earlier, net assets may serve over time as a useful indicator of a government's financial position. In the case of the City, assets exceeded liabilities by \$637,782,620 at year end. The City had total assets at year-end of \$1,011,657,893. The City's pooled cash and investments totaling \$218,631,047 and capital assets (e.g., land, buildings, equipment, infrastructure, and construction in progress), net of accumulated depreciation totaling \$762,562,134 represented 21.6% and 75.4%, respectively, of total government assets.

The City's investment in capital assets, less any related debt used to acquire those assets that is still outstanding, totaled \$450,091,214 and represented 70.6% of the City's total net assets at year end. The City uses its capital assets to provide services to citizens; consequently, these assets are not available for future spending. Although the City's investment in its capital assets is reported net of related debt, it should be noted that the resources needed to repay this must be provided from other sources, since the capital assets themselves cannot be used to liquidate these liabilities. Table 1 below is a summary of the City's net assets at year end compared to the prior year.

Table 1
Net Assets

	Governmental Activities			Business-Type Activities		Total Primary Government	
	9/30/2011	9/30/2012	9/30/2011	9/30/2012	9/30/2011	9/30/2012	
Cash & investments Other assets Capital assets, net Total assets	\$ 169,661,941 20,393,821 552,291,879 742,347,641	\$ 136,086,846 21,056,830 558,512,637 715,656,313	\$ 76,732,385 9,284,496 207,540,329 293,557,210	\$ 82,544,201 9,407,882 204,049,497 296,001,580	\$ 246,394,326 29,678,317 759,832,208 1,035,904,851	\$ 218,631,047 30,464,712 762,562,134 1,011,657,893	
Current liabilities Long-term bonded debt	21,160,930 279,252,720	21,272,463 254,793,872	7,099,494 70,658,546	7,719,638 66,694,315	28,260,424 349,911,266	28,992,101 321,488,187	
Other noncurrent liabilities Total liabilities	16,026,030 316,439,680	17,380,396 293,446,731	5,698,007 83,456,047	6,014,589 80,428,542	21,724,037 399,895,727	23,394,985 373,875,273	
Net assets: Invested in capital assets,							
net of related debt	279,371,594	311,048,653	137,253,007	139,042,561	416,624,601	450,091,214	
Restricted Unrestricted	83,793,231 62,743,136	63,267,418 47,893,511	3,988,491 68,859,665	4,601,419 71,929,058	87,781,722 131,602,801	67,868,837 119,822,569	
Total net assets	\$ 425,907,961	\$ 422,209,582	\$ 210,101,163	\$ 215,573,038	\$ 636,009,124	\$ 637,782,620	

A portion of the City's net assets totaling \$67,868,837 or 10.6% represents resources that are subject to external restrictions on how they may be used. The remaining balance of unrestricted net assets may be used to meet the government's ongoing obligations to citizen's and creditors.

At the fiscal year end, the City is able to report positive balances in all three categories of net assets, for both governmental and business-type activities.

The City's net assets increased by \$1,773,496 in fiscal year 2012. As previously mentioned, \$809,186 or 45.6% of the increase is attributable to the revenue recognition of private developer capital contributions for improvements to the City's infrastructure. The remaining increase represents the degree to which revenues have exceeded expenses.

# The fiscal year 2012 compared to fiscal 2011 changes in the City's net assets were as follows:

Table 2
Changes in Net Assets

	Governmental Activities			ss-Type vities	Total Primary Government	
	9/30/2011	9/30/2012	9/30/2011	9/30/2012	9/30/2011	9/30/2012
Revenues:						
Program revenues:						
Charges for services	\$ 39,243,610	\$ 32,877,033	\$ 75,796,675	\$ 78,760,951	\$ 115,040,285	\$ 111,637,984
Operating grants and						
contributions	37,588,585	31,329,503	-	-	37,588,585	31,329,503
Capital grants and						
contributions	2,664,489	6,290,285	1,792,377	2,465,951	4,456,866	8,756,236
General revenues:						
Property tax	71,554,937	70,153,052	-	-	71,554,937	70,153,052
Sales tax	41,713,795	45,457,902	-	-	41,713,795	45,457,902
Other tax	1,332,984	1,332,259	-	-	1,332,984	1,332,259
Franchise fees	13,492,977	12,902,516	-	-	13,492,977	12,902,516
Investment income	1,341,476	1,004,777	6,343	5,579	1,347,819	1,010,356
Total revenues	208,932,853	201,347,327	77,595,395	81,232,481	286,528,248	282,579,808
Expenses:						
Support services	19,100,748	17,928,238	-	-	19,100,748	17,928,238
Public safety services	88,336,343	72,934,512	-	-	88,336,343	72,934,512
Recreation and leisure services	22,368,768	24,071,731	-	-	22,368,768	24,071,731
Development services and other	74,251,224	84,171,971	-	-	74,251,224	84,171,971
Interest on long-term debt	9,817,549	9,227,801	-	-	9,817,549	9,227,801
Water and wastewater	-	-	52,658,416	55,186,501	52,658,416	55,186,501
Municipal airport	-	-	2,809,039	2,650,503	2,809,039	2,650,503
Municipal golf course	-	-	3,521,660	3,527,637	3,521,660	3,527,637
Storm water	-	-	1,537,846	1,617,905	1,537,846	1,617,905
Solid waste			9,079,737	9,489,513	9,079,737	9,489,513
Total expenses	213,874,632	208,334,253	69,606,698	72,472,059	283,481,330	280,806,312
Increase (decrease) in net						
assets before transfers	(4,941,779)	(6,986,926)	7,988,697	8,760,422	3,046,918	1,773,496
Transfers	5,625,851	3,167,893	(5,625,851)	(3,167,893)	-	-
Capital assets reassignments		120,654		(120,654)		
Change in net assets	684,072	(3,698,379)	2,362,846	5,471,875	3,046,918	1,773,496
Net assets - beginning of year	,-	(-,,,	, ,-	-, ,	-,,-	, -,
-as previously stated	425,562,115	425,907,961	207,400,091	210,101,163	632,962,206	636,009,124
Change in accounting principle	(338,226)	-	338,226	-, -, ,	-	
Net assets - end of year	\$ 425,907,961	\$ 422,209,582	\$ 210,101,163	\$ 215,573,038	\$ 636,009,124	\$ 637,782,620
•						

The changes in the City's general revenues from prior year excluding contributions and transfers were as follows:

Table 3

General Revenue Comparison for the Year End

	Fiscal Year 9/30/2011	Fiscal Year 9/30/2012	Increase (Decrease)
Governmental activities:			
Property taxes	\$ 71,554,937	\$ 70,153,052	\$ (1,401,885)
Sales taxes	41,713,795	45,457,902	3,744,107
Other taxes	1,332,984	1,332,259	(725)
Franchise fees	13,492,977	12,902,516	(590,461)
Investment income	1,341,476	1,004,777	(336,699)
Total governmental activities	129,436,169	130,850,506	1,414,337
Business-type activities:			
Investment income	6,343	5,579	(764)
Total business-type activities	6,343	5,579	(764)
Total general revenues	\$ 129,442,512	\$ 130,856,085	\$ 1,413,573

**Governmental activities.** Governmental activities remained sluggish due to the slow pace of the economic recovery. There was a decrease in net assets of \$3,698,379 in comparison with beginning net assets. Total revenue for governmental activities (excluding transfers from business-type activities) decreased from the previous year by \$7,585,526. General Revenue which is primarily made up of property taxes, sales taxes, and franchise fees had a net increase of \$1,414,337. Property tax revenue declined by \$1,401,885 due to a portion of the Tax Increment Financing Districts being eliminated; however, net property tax values increased by 1.67%. Sales tax collections increased by \$3,744,107. Franchise fee revenue decreased \$590,461 as a result of lower gross revenues realized in the seasonally sensitive, utility industry. In addition, investment income continued to decrease by \$336,699 primarily due to the very low, market interest rates.

Net assets of governmental operations account for 66.2% of total net assets. Program revenues of the City include charges for service, operating grants and contributions, and, capital grants and contributions. Two revenue categories, charges for service and operating grants and contributions experienced a decrease from prior year totaling \$12,625,659.

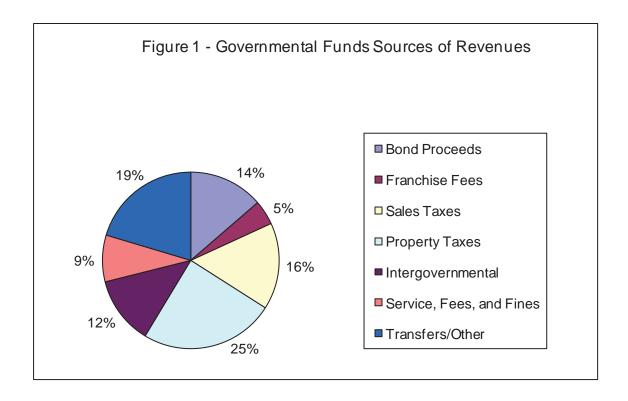
**Business-type activities.** Business-type activities increased the City's net assets by \$5,471,875 in comparison with beginning net assets. Total revenue for the business-type activities increased from the previous year by \$3,637,086 due to sound fiscal management, increased user rates and a harsh, drought year. This increase provided for a healthy, positive change in net assets before transfers. Of the increase, impact fees by private developers to the City's water and wastewater system infrastructure totaled \$1,084,505. Net assets for business type activities represent 33.8% of total primary government net assets. Table 2 summarizes the changes in business-type activities net assets.

## FINANCIAL ANALYSIS OF THE CITY'S FUNDS

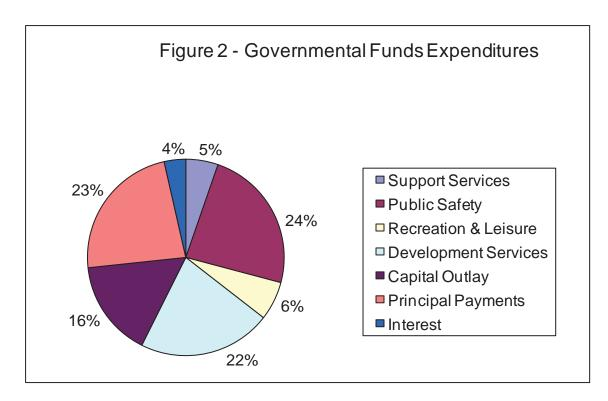
As noted earlier, the City uses fund accounting to ensure and demonstrate compliance with finance-related legal requirements.

**Governmental funds.** The focus of City's governmental funds is to provide information on near-term inflows, outflows, and balances of spendable resources. Such information is useful in assessing the City's financing requirements. In particular, unreserved fund balance may serve as a useful measure of a government's net resources available for spending at the end of the fiscal year.

For fiscal year 2012, the City's governmental funds (excluding internal service funds) reported combined ending fund balances of \$124,640,700, a decrease of \$30,208,786 in comparison with the prior year. The unassigned fund balance portion is 20.8% and is available for spending at the government's discretion. The remainder is reserved to indicate that it is not available for new spending because it is non-spendable inventories (\$99,508); restricted by statutory, bond covenant or granting agency (\$70,226,080) for either debt service payments, grant-related use, special taxing districts or for capital projects; committed (\$26,927,227) by City Council; or, assigned by City Manager (\$1,449,177). Figures 1 and 2 that follow show the distribution of governmental funds' sources of revenues and expenditures, \$286,177,671 and \$316,386,457, respectively, for fiscal year 2012.



Other sources of revenues include General Fund general and administrative charges, transfers, gain on sale of capital assets, and other operating revenues.



The General Fund is the chief operating fund of the City. At fiscal year-end, unassigned fund balance of the General Fund was \$25,938,708, while total fund balance was \$27,913,756. As a measure of the General Fund's liquidity, it may be useful to compare both unassigned fund balance and total fund balance to total fund expenditures. Unassigned fund balance represents 29.9% of total general fund operating expenditures, while total fund balance represents 32.2% of that same amount. General Fund's fund balance decreased slightly (planned reduction) in the amount of \$2,680,247 from the prior fiscal year.

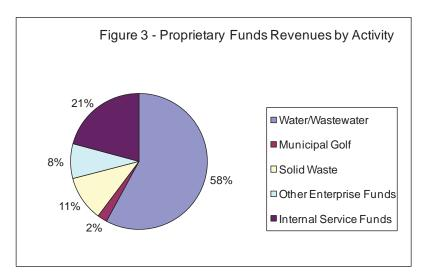
Fund balances of several other governmental funds changed significantly. Debt Service Fund balance increased by \$762,942 due to a combination of bond defeasance and refunding which reduced debt requirements. The fund balance total for non-major governmental funds decreased by \$16,674,980. This decrease in change to fund balance is comprised of special revenues' and capital projects' activities totaling \$9,948,881 and \$6,726,099, respectively.

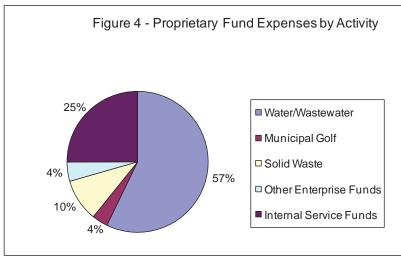
Special revenue funds with significant changes to fund balance are the Senior Center, Baseball Stadium and Public Safety Building where extra debt service payments were made to reduce the amount of outstanding debt for principal and interest in fiscal year 2012. Surplus sales tax proceeds were accumulated in these funds in anticipation of making these early payments for debt service, thus also reducing the time frame for paying off their respective debt. In addition, the Tax Increment Fund (TIF) incurred a negative change to their fund balance as a disbursement for a mall project was realized. The Street Maintenance Sales Tax fund received large amounts of transfers in for projects that were not completed by the end of fiscal year. Grant funds received significant revenues for various transportation projects that are in progress.

Capital project funds also experienced positive changes to some of the projects' fund balances including Drainage, Municipal Facilities, Capital Lending and Others. These changes are primarily a result of project completion efforts and timing.

**Proprietary funds.** The City's proprietary funds provide the same type of information found in the government-wide financial statements, but in more detail.

The net assets of the City's enterprise funds and internal service funds were \$213,934,145 and \$9,092,854, respectively, at September 30, 2012. The enterprise funds' amount invested in capital assets, net of related debt represented 65% of total enterprise fund's net assets. The internal service funds' amount invested in capital assets, net of related debt represented 10.1% of total internal service funds' net assets. The enterprise funds' unrestricted net assets were 32.9% of their total net assets, and, internal service funds' unrestricted net assets were 89.9% of their total funds' net assets. The City's enterprise funds reported a sizable income before contributions and transfers of \$6,792,697 while the internal service funds reported a loss of \$3,333,848. The loss was primarily attributable to the Risk Management and Employee Insurance funds that managed premiums but incurred large claims towards fiscal year end. However, the City maintained a fund balance level that meets the City's financial policy targets. Other factors concerning the finances of the proprietary funds have already been addressed in the discussion of the government-wide financial statements and business-type activities. The following Figures 3 and 4 show the proprietary funds revenues of \$99,470,923 and expenses of \$96,012,074 (excluding transfers and capital contributions) by activity.





## **General Fund Budgetary Highlights**

For the reported fiscal year, revenues exceeded budgetary estimates by \$4,348,504. Expenditures were under budgetary estimates by \$1,440,036 resulting from continued city-wide efforts in cost containment and reductions in expenditures as the sluggish economy continued. These measures served the city well as the fund realized a nominal decrease in fund balance of \$2,680,247. The City traditionally budgets revenue conservatively and this practice frequently results in positive budgetary variances.

## **Capital Asset and Debt Administration**

**Capital assets.** The City's investment in capital assets, net of accumulated depreciation, for its governmental and business-type activities at fiscal year-end amounted to \$762,562,134. This investment includes land, buildings, improvements other than buildings (includes infrastructure), machinery and equipment, and construction in progress. The City's capital assets increased from prior year by \$2,729,926 primarily due to continued growth and development.

Major capital asset events occurring during the fiscal year included the following:

- Completed the renovation of City Council Chambers;
- Added retail with the completion of Paragon Outlets and approximately 100 brand name retailers opening their doors;
- Opened State Highway 161 south of Interstate 30 and completed Sara Jane Parkway providing a route from SH 161 to the Outlet Mall;
- Opened Forum Drive and Crossland Boulevard across SH 161;
- Continued with the extension and expansion of Lake Ridge Parkway;
- Opened the new Parkland/Grand Prairie Health Center; and
- Began construction of the Dallas County Courthouse.

The City's capital assets, net of accumulated depreciation, at fiscal year-end was as follows:

Table 4
Capital Assets\*

	Governmental		Business-Type		Total Primary	
	Activities		Activities		Government	
	9/30/2011	9/30/2012	9/30/2011	9/30/2012	9/30/2011	9/30/2012
Land Construction in progress Depreciable capital assets Accumulated depreciation	\$ 34,262,571	\$ 35,824,385	\$ 4,113,384	\$ 4,156,706	\$ 38,375,955	\$ 39,981,091
	37,359,555	51,821,889	8,807,010	12,359,914	46,166,565	64,181,803
	749,736,766	773,101,322	345,088,883	351,769,149	1,094,825,649	1,124,870,471
	(269,067,013)	(302,234,959)	(150,468,948)	(164,236,272)	(419,535,961)	(466,471,231)
Total capital assets, net	\$ 552,291,879	\$ 558,512,637	\$ 207,540,329	\$ 204,049,497	\$ 759,832,208	\$ 762,562,134

<sup>\*</sup>See note 3.a.2.) for more detailed information on the City's capital assets.

**Long-term debt.** At September 30, 2012, the City had the following long-term liabilities:

Table 5

Long-Term Debt

	Governmental Activities		Business-Type Activities		Total Primary Government	
	9/30/2011	9/30/2012	9/30/2011	9/30/2012	9/30/2011	9/30/2012
Bonded debt	\$ 279,252,720	\$ 254,793,872	\$ 70,658,546	\$ 66,694,315	\$349,911,266	\$ 321,488,187
Accrued compensated absences	13,154,156	13,508,230	380,014	398,351	13,534,170	13,906,581
Other Post Employment Benefit	2,824,044	3,709,278	-	-	2,824,044	3,709,278
Pollution liability	47,830	162,888	-	-	47,830	162,888
Closure and post closure liability			5,317,993	5,616,238	5,317,993	5,616,238
Total long-term debt	\$ 295,278,750	\$272,174,268	\$ 76,356,553	\$ 72,708,904	\$371,635,303	\$344,883,172
Long-term debt to net assets percentage	69%	64%	36%	34%	58%	54%

Of the total bonded debt, \$217,120,001 or 67.5% is debt backed by the full faith and credit of the government with a property tax pledge.

During the reported fiscal year, the City issued \$48,565,000 in new bonded debt and repaid principal on bonds totaling \$79,299,996. The City's interest expense on its bonded debt was \$12,075,430 for the reported fiscal year.

Additional information is detailed in the Notes to Basic Financial Statements, section 3. b. 2.), pages 55-68.

The City's bond ratings by Moody's, Fitch IBCA, and Standard & Poor's are currently as follows:

	Moody's	Fitch IBCA	Standard & Poor's
General obligation bonds	n/a	AA+	AA+
Sales tax revenue bonds	A1	AA	n/a
Water and wastewater revenue bonds	n/a	AA+	AAA

#### **Economic Factors and Next Year's Budgets and Rates**

The City's elected and appointed officials considered many factors when setting the fiscal year 2013 budget, tax rates and fees that will be charged for the business-type activities. One of the biggest factors continued to be the national economy. Building and development growth rates remained sluggish in the residential sector while commercial type permitting increased. Although the City is largely built out and mature, there are still several areas available mainly in higher end, residential growth including a 1,000 acre peninsula on Joe Pool Lake. Also, due to the future construction of frontage roads along the interstates and the extension of a toll road through the City, commercial and retail activity is expected to bolster the City for some time. The City has experienced above-average population growth since 2000, which has placed additional demands on the City to maintain or expand services. The City's unemployment rate has fallen gradually, but steadily. In 2011, the rate was 8.7%; it is estimated at 7% in 2012.

These indicators are taken into account when adopting the General Fund Budget for fiscal year 2013:

- A decrease over prior year of 0.73% in property tax assessed values resulting in less property tax revenues. This revenue was reflected in the budgeted revenues with a decrease of \$178,845 as compared to prior fiscal year. The City has maintained a stable property tax rate and did not change it from 0.669998 per \$100 valuation for fiscal year 2012.
- A 5.7% increase in budgeted sales tax revenues as compared to prior fiscal year budget due to stronger than expected collections. There is no change in the City's sales tax rate.
- The City's very strong financial position, favorable bond ratings and continued low interest expense rates.

The City expects a slight increase in other general revenues of governmental activities overall. Investment income is expected to continue a decline from fiscal year 2012 due to lower interest rates earned on new investments of surplus cash compared to the higher rates on maturing securities and the completion of major capital projects.

The City's total approved operating appropriations and reserves for fiscal year 2013 is \$222,284,301, an increase of \$7,601,751 or 3.5% as compared to prior fiscal year original budget. The general fund approved appropriations for fiscal year 2013 is \$103,500,000, an increase of \$734,732 or 0.7% from prior year. The remaining change in total budgeted operating appropriations and reserves includes an increase of \$4,242,509 in the Water Wastewater Fund, \$423,224 in the Hotel Motel Tax Fund, \$2,476,680 in the Park Venue and \$234,557 in the Cemetery Fund.

The City's total approved planned capital projects for fiscal year 2013 includes \$35,911,031 in appropriation requests. The fiscal year 2013 planned capital projects includes \$12,883,460 for water and wastewater improvements, \$4,070,820 in street and signal improvements, \$4,980,000 in parks improvements, and \$3,848,535 in storm drainage improvements.

## REQUESTS FOR INFORMATION

This financial report is designed to provide a general overview of the City's finances for all those with an interest in the government's finances. Questions concerning any of the information provided in this report or requests for additional financial information should be addressed to the City Controller, City of Grand Prairie, Texas, 317 College Street, P.O. Box 534045, Grand Prairie, Texas, 75053-4045.



# CITY OF GRAND PRAIRIE, TEXAS STATEMENT OF NET ASSETS SEPTEMBER 30, 2012

Part		Pi	rimary Government		GRAND PRAIRIE SPORTS	GRAND PRAIRIE HOUSING
ASSETS	-					
Cash and cash equivalents	_	Activities	Activities	Total	DEVELOPMENT	CORPORATION
Investments   Raceivables   Let of allowance for uncollectibles):   Property tax   2,020,582   2,020,582   3, 514   Raceivables (ent of allowance for uncollectibles):   Property tax   2,020,582   2,020,582   3, 524						
Receivables (net of allowance for uncollecitibles):   Property tax	•		. , ,	+ - , -,	. , ,	
Property tax		, ,	43,871,095	114,565,439	6,009,955	145,514
Financhise fees	•	,		0.000.500		
Sales tax			-		-	-
Ches			-		-	-
Due from other governments		0,721,400	-	0,721,400	427 720	-
Due from other governments   1,481,379   44,634   3,440,013		3 164 563	6 045 370	0 200 033		-
Internal balances   1,638,893   1,638,893   1,638,893   1,638,893   1,638,893   1,638,893   1,638,893   1,638,893   1,638,893   1,638,893   1,638,893   1,638,893   1,638,893   1,638,893   1,638,893   1,638,893   1,638,893   1,638,893   1,638,893   1,638,985   1,638,98			, ,	, ,	21,020	
Inventories and supplies   157,168   609,641   766,810   - 19,368   Deferred charges   2,400,226   11,553,782   3,454,008   - 316,945   Restricted assets:	· ·			3,340,013		
Prepaids   121,591				766 810	_	_
Deferred charges   2,400,226   1,053,782   3,454,008   - 316,945   Restricted assets:   Cash and cash equivalents   215,896   8,392,967   9,148,863   - 1,166,524   1,665,24	* *			,	_	19 368
Restricted assets:	•		,	,	_	,
Cash and cash equivalents	9	2,100,220	1,000,702	0, 10 1,000		010,010
Lease payments receivable		215.896	8.932.967	9.148.863	_	1.166.524
Lease payments receivable					_	-,100,021
Estimated unguaranteed residual value		_	- ,00.,0.0	- ,00.,0.0	14 574 546	_
Capital assets:		_	-	_		_
Land         35,824,385         4,166,706         39,810,191         -         1,161,2851           Buildings         179,951,144         11,434,451         191,385,595         -         19,848,850           Equipment         82,209,307         26,009,901         100,219,108         310,078         -           Infrastructure         510,940,871         314,324,897         825,265,768         -         -           Construction in progress         51,821,889         12,389,914         64,8118,003         -         -           Less: accumulated depreciation         (302,234,959)         (164,236,272)         (466,471,231)         (310,078)         (618,433)           Total capital assets         715,656,313         296,001,580         1,011,657,893         81,808,102         17,513,096           LIABILITIES         Current liabilities:         71,667,470         3,161,356         11,128,826         44,349         125,426           Accrued faibilities         9,118,105         1,433,480         10,551,586         44,349         125,426           Customer deposits         33,420         2,912,713         2,946,133         -         512,226           Uneamed revenue         1,53,468         380,417         5,263,985         -         -					,,	
Buildings	•	35.824.385	4.156.706	39.981.091	-	1.612.851
Requipment			, ,		-	
Infrastructure	9				310.078	-
Construction in progress					-	_
Case					-	_
Total capital assets         558,512,637         204,049,497         762,562,134         -         15,277,268           Total assetts         715,656,313         296,001,580         1,011,657,893         81,808,102         17,513,096           LIABILITIES         Current liabilities         81,808,102         17,513,096           Accrued liabilities         9,118,105         1,433,480         10,551,585         44,349         125,482           Accrued liabilities         9,118,105         1,433,480         10,551,585         -         502,612           Customer deposits         33,420         2,912,713         2,946,133         -         51,226           Unearmed revenue         4,153,468         212,089         4,365,557         -         -         51,226           Noncurrent liabilities         8         12,288         21,946,133         -         52,63,985         -					(310,078)	(6,184,433)
Current liabilities			204,049,497	762,562,134	-	
Current liabilities:         7,967,470         3,161,356         11,128,826         44,349         125,482           Accrued liabilities         9,118,105         1,433,480         10,551,585         -         502,612           Customer deposits         33,420         2,912,713         2,946,133         -         51,226           Unearned revenue         4,153,468         212,089         4,365,557         -         -           Noncurrent liabilities:         -         -         -         -           Due within one year:         -         -         -         -           Accrued compensated absences         4,883,568         380,417         5,263,985         -         -           Current portion of long-term debt         18,937,175         4,162,825         23,100,000         -         336,970           Environmental remediation obligation         162,888         -         162,888         -         -         -           Due in more than one year:         - <td< td=""><td>Total assets</td><td>715,656,313</td><td>296,001,580</td><td>1,011,657,893</td><td>81,808,102</td><td>17,513,096</td></td<>	Total assets	715,656,313	296,001,580	1,011,657,893	81,808,102	17,513,096
Current liabilities:         7,967,470         3,161,356         11,128,826         44,349         125,482           Accrued liabilities         9,118,105         1,433,480         10,551,585         -         502,612           Customer deposits         33,420         2,912,713         2,946,133         -         51,226           Unearned revenue         4,153,468         212,089         4,365,557         -         -           Noncurrent liabilities:         -         -         -         -           Due within one year:         -         -         -         -           Accrued compensated absences         4,883,568         380,417         5,263,985         -         -           Current portion of long-term debt         18,937,175         4,162,825         23,100,000         -         336,970           Environmental remediation obligation         162,888         -         162,888         -         -         -           Due in more than one year:         - <td< td=""><td>LIABILITIES</td><td></td><td></td><td></td><td></td><td></td></td<>	LIABILITIES					
Accounts payable         7,967,470         3,161,356         11,128,826         44,349         125,482           Accrued liabilities         9,118,105         1,433,480         10,551,585         -         502,612           Customer deposits         33,420         2,912,713         2,946,133         -         51,226           Unearned revenue         4,153,468         212,089         4,365,557         -         -         -           Noncurrent liabilities:         - <t< td=""><td></td><td></td><td></td><td></td><td></td><td></td></t<>						
Accrued liabilities 9,118,105 1,433,480 10,551,585 - 502,612 Customer deposits 33,420 2,912,713 2,946,133 - 51,226 Unearmed revenue 4,153,468 212,089 4,365,557 - 50.  Noncurrent liabilities:  Due within one year:  Accrued compensated absences 4,883,568 380,417 5,263,985 - 3-6.  Current portion of long-term debt 18,937,175 4,162,825 23,100,000 - 336,970 Environmental remedication obligation 162,888 - 162,888 - 162,888 - 5.  Due in more than one year:  Accrued compensated absences 8,624,662 17,934 8,642,596 - 5-6.  OPEB liability 3,709,278 - 3,709,278 - 5,616,238 5,616,238 - 5.  Closure and postclosure liability 235,856,697 62,531,490 298,388,187 - 16,277,391 Total liabilities 293,446,731 80,428,542 373,875,273 44,349 17,293,681  NET ASSETS  Invested in capital assets, net of related debt 311,048,653 139,042,561 450,091,214 - (195,578)  Restricted for:  Debt service 8,269,996 4,601,419 12,871,415 - (195,578)  Restricted for:  Debt service 8,269,996 4,601,419 12,871,415 - (195,578)  Restricted for:  Debt service 8,269,996 4,601,419 12,871,415 - (195,578)  Restricted for:  Debt service 8,269,996 4,601,419 12,871,415 - (195,578)  Restricted for:  Debt service 8,269,996 4,601,419 12,871,415 - (195,578)  Restricted for:  Debt service 8,269,996 4,601,419 12,871,415 - (195,578)  Restricted for:  Debt service 8,269,996 16,142,693 - (16,142,693)		7.967.470	3.161.356	11.128.826	44.349	125.482
Customer deposits         33,420         2,912,713         2,946,133         -         51,226           Une amed revenue         4,153,468         212,089         4,365,557         -         -           Noncurrent liabilities:         Due within one year:           Accrued compensated absences         4,883,568         380,417         5,263,985         -         -           Current portion of long-term debt         18,937,175         4,162,825         23,100,000         -         336,970           Environmental remediation obligation         162,888         -         162,888         -         -         -           Due in more than one year:         Accrued compensated absences         8,624,662         17,934         8,642,596         -         -         -           OPEB liability         3,709,278         -         3,709,278         -         -         -         -           Closure and postclosure liability         -         5,616,238         5,616,238         -         16,277,391           Total liabilities         293,446,731         80,425,962         373,875,273         44,349         17,293,681           NET ASSETS         Invested in capital assets, net of related debt         311,048,653         139,04					-	
Unearned revenue					-	
Noncurrent liabilities:   Due within one year:   Accrued compensated absences   4,883,568   380,417   5,263,985   5   6   7   6   7   7   7   7   7   7   7	·				-	-
Due within one year:		,,	,	,,		
Current portion of long-term debt         18,937,175         4,162,825         23,100,000         -         336,970           Environmental remediation obligation         162,888         -         162,888         -         -           Due in more than one year:         -         -         -         -         -           Accrued compensated absences         8,624,662         17,934         8,642,596         -         -         -           OPEB liability         3,709,278         -         3,709,278         - <td></td> <td></td> <td></td> <td></td> <td></td> <td></td>						
Current portion of long-term debt         18,937,175         4,162,825         23,100,000         -         336,970           Environmental remediation obligation         162,888         -         162,888         -         -           Due in more than one year:         -         -         -         -         -           Accrued compensated absences         8,624,662         17,934         8,642,596         -         -         -           OPEB liability         3,709,278         -         3,709,278         - <td>•</td> <td>4,883,568</td> <td>380,417</td> <td>5,263,985</td> <td>-</td> <td>_</td>	•	4,883,568	380,417	5,263,985	-	_
Environmental remediation obligation   162,888   -   162,888   -   -   -   -   -   -   -   -   -					-	336,970
Accrued compensated absences         8,624,662         17,934         8,642,596         -         -           OPEB liability         3,709,278         -         3,709,278         -         -           Closure and postclosure liability         -         5,616,238         5,616,238         -         -           Long-term debt         235,856,697         62,531,490         298,388,187         -         16,277,391           Total liabilities         293,446,731         80,428,542         373,875,273         44,349         17,293,681           NET ASSETS           Invested in capital assets, net of related debt         311,048,653         139,042,561         450,091,214         -         (195,578)           Restricted for:         Debt service         8,269,996         4,601,419         12,871,415         -         -         -           Special revenue purposes         38,854,729         -         38,854,729         -         -         -           Capital projects purposes         16,142,693         -         16,142,693         -         -         -         -           Replacement reserve         -         -         -         -         -         -         -         -         -		162,888	-	162,888	-	· -
OPEB liability         3,709,278         -         3,709,278         - <th< td=""><td>Due in more than one year:</td><td></td><td></td><td></td><td></td><td></td></th<>	Due in more than one year:					
Closure and postclosure liability         -         5,616,238         5,616,238         - <th< td=""><td>Accrued compensated absences</td><td>8,624,662</td><td>17,934</td><td>8,642,596</td><td>-</td><td>-</td></th<>	Accrued compensated absences	8,624,662	17,934	8,642,596	-	-
Long-term debt         235,856,697         62,531,490         298,388,187         -         16,277,391           Total liabilities         293,446,731         80,428,542         373,875,273         44,349         17,293,681           NET ASSETS           Invested in capital assets, net of related debt Restricted for:         311,048,653         139,042,561         450,091,214         -         (195,578)           Debt service         8,269,996         4,601,419         12,871,415         -         -         -           Special revenue purposes         38,854,729         -         38,854,729         -         -         -           Capital projects purposes         16,142,693         -         16,142,693         -         -         -           Facility lease         -         -         -         -         67,340,981         -           Replacement reserve         -         -         -         -         -         -         112,595           Unrestricted         47,893,511         71,929,058         119,822,569         14,422,772         302,398	OPEB liability	3,709,278	-	3,709,278	-	-
NET ASSETS         80,428,542         373,875,273         44,349         17,293,681           Invested in capital assets, net of related debt Restricted for:         311,048,653         139,042,561         450,091,214         - (195,578)           Debt service         8,269,996         4,601,419         12,871,415          -           Special revenue purposes         38,854,729         - 38,854,729         - 67,340,981            Facility lease         67,340,981         67,340,981         112,595           Replacement reserve         47,893,511         71,929,058         119,822,569         14,422,772         302,398	Closure and postclosure liability	-	5,616,238	5,616,238	-	-
NET ASSETS         Invested in capital assets, net of related debt       311,048,653       139,042,561       450,091,214       - (195,578)         Restricted for:       Debt service       8,269,996       4,601,419       12,871,415        -         Special revenue purposes       38,854,729       - 38,854,729        -       -         Capital projects purposes       16,142,693       - 16,142,693         -         Facility lease         67,340,981       -         Replacement reserve          112,595         Unrestricted       47,893,511       71,929,058       119,822,569       14,422,772       302,398	Long-term debt	235,856,697	62,531,490	298,388,187	-	16,277,391
Invested in capital assets, net of related debt   311,048,653   139,042,561   450,091,214   - (195,578)	Total liabilities	293,446,731	80,428,542	373,875,273	44,349	17,293,681
Invested in capital assets, net of related debt   311,048,653   139,042,561   450,091,214   - (195,578)						
Restricted for:         B,269,996         4,601,419         12,871,415         -	NET ASSETS					
Debt service         8,269,996         4,601,419         12,871,415         -	Invested in capital assets, net of related debt	311,048,653	139,042,561	450,091,214	-	(195,578)
Special revenue purposes     38,854,729     -     38,854,729     -     -       Capital projects purposes     16,142,693     -     16,142,693     -     -       Facility lease     -     -     -     67,340,981     -       Replacement reserve     -     -     -     -     112,595       Unrestricted     47,893,511     71,929,058     119,822,569     14,422,772     302,398	Restricted for:					
Capital projects purposes         16,142,693         -         16,142,693         - <td>Debt service</td> <td>8,269,996</td> <td>4,601,419</td> <td>12,871,415</td> <td>-</td> <td>-</td>	Debt service	8,269,996	4,601,419	12,871,415	-	-
Facility lease         -         -         67,340,981         -           Replacement reserve         -         -         -         -         112,595           Unrestricted         47,893,511         71,929,058         119,822,569         14,422,772         302,398	Special revenue purposes	38,854,729	-	38,854,729	-	-
Replacement reserve         -         -         -         -         -         112,595           Unrestricted         47,893,511         71,929,058         119,822,569         14,422,772         302,398	Capital projects purposes	16,142,693	-	16,142,693	-	-
Unrestricted 47,893,511 71,929,058 119,822,569 14,422,772 302,398	Facility lease	-	-	-	67,340,981	-
	•	-	-	-	-	112,595
Total net assets \$ 422,209,582 \$ 215,573,038 \$ 637,782,620 \$ 81,763,753 \$ 219,415	Unrestricted	47,893,511	71,929,058	119,822,569	14,422,772	302,398
	Total net assets	\$ 422,209,582	\$ 215,573,038	\$ 637,782,620	\$ 81,763,753	\$ 219,415

See accompanying notes to basic financial statements.

# **CITY OF GRAND PRAIRIE, TEXAS STATEMENT OF ACTIVITIES** FOR THE YEAR ENDED SEPTEMBER 30, 2012

			ues		
FUNCTIONS/ACTIVITY	Expenses	Charges for Services	Operating Grants and Contributions	Capital Grants and Contributions	
Primary government:					
Governmental activities:					
Support services	\$ 17,928,238	\$ 5,000,964	\$ 250,766	\$ -	
Public safety services	72,934,512	13,752,467	2,440,479	-	
Recreation and leisure services	24,071,731	8,256,815	259,950	-	
Development services and other	84,171,971	5,866,787	28,378,308	6,290,285	
Interest on long-term debt	9,227,801				
Total governmental activities	208,334,253	32,877,033	31,329,503	6,290,285	
Business-type activities:					
Water and wastewater	55,186,501	57,610,991	-	2,465,951	
Municipal airport	2,650,503	3,048,547	-	-	
Municipal golf course	3,527,637	2,306,811	-	-	
Storm water	1,617,905	5,125,840	-	-	
Solid waste	9,489,513	10,668,762	-	-	
Total business-type activities	72,472,059	78,760,951		2,465,951	
Total primary government	\$ 280,806,312	\$ 111,637,984	\$ 31,329,503	\$ 8,756,236	
Component units:					
Grand Prairie Sports Facilities Development	4,525,942	1,696,582	-	1,983,157	
Grand Prairie Housing Finance Corporation	5,551,159	5,481,068	-	- 1.002.457	
Total component units:	\$ 10,077,101	\$ 7,177,650	\$ -	\$ 1,983,157	

General revenues:

Taxes:

Property tax

Sales tax

Hotel/motel tax and other taxes Franchise fees based on gross receipt

Investment income

Transfers

Capital assets reassignments

Total general revenues and transfers

Change in net assets

Net assets - beginning of year

Net assets - end of year

See accompanying notes to basic financial statements.

C	(Expense) Revenue hanges in Net Asset Primary Government	GRAND PRAIRIE SPORTS	GRAND PRAIRIE HOUSING	
Governmental Activities	Governmental Business-Type		FACILITIES DEVELOPMENT	FINANCE CORPORATION
\$ (12,676,508) (56,741,566) (15,554,966) (43,636,591) (9,227,801) (137,837,432)	\$ - - - - -	\$ (12,676,508) (56,741,566) (15,554,966) (43,636,591) (9,227,801) (137,837,432)	\$ - - - - -	\$ - - - - -
	4,890,441 398,044 (1,220,826) 3,507,935 1,179,249 8,754,843	4,890,441 398,044 (1,220,826) 3,507,935 1,179,249 8,754,843 (129,082,589)		- - - - - -
			(846,203)	(70,091) (70,091)
70,153,052 45,457,902 1,332,259 12,902,516 1,004,777 3,167,893 120,654 134,139,053	5,579 (3,167,893) (120,654) (3,282,968)	70,153,052 45,457,902 1,332,259 12,902,516 1,010,356	47,454 - 47,454	4,903
(3,698,379) 425,907,961	5,471,875 210,101,163	1,773,496 636,009,124	(798,749) 82,562,502	(65,188) 284,603
\$ 422,209,582	\$ 215,573,038	\$ 637,782,620	\$ 81,763,753	\$ 219,415

# CITY OF GRAND PRAIRIE, TEXAS BALANCE SHEET GOVERNMENTAL FUNDS SEPTEMBER 30, 2012

	General	Section 8	Street Improvements	Debt Service	Other Governmental Funds	Total Governmental Funds
ASSETS						
Cash and cash equivalents	\$ 14,410,502	\$ 1,504,024	\$ 18,522,355	\$ 5,944,550	\$ 18,792,763	\$ 59,174,194
Investments	11,421,032	2,803,109	2,040,829	1,608,761	47,059,989	64,933,720
Property tax receivable	1,459,094	-	-	561,488	-	2,020,582
Sales tax receivable	4,373,196	-	-	-	4,348,289	8,721,485
Franchise fees receivable	2,545,379	-	-	-	73,349	2,618,728
Other receivables	2,128,937	-	-	1,691	654,598	2,785,226
Due from other governments	-	-	-	-	3,491,379	3,491,379
Due from other funds	200,000	-	-	-	-	200,000
Prepaids	1,035				98,473	99,508
Total assets	\$ 36,539,175	\$ 4,307,133	\$ 20,563,184	\$ 8,116,490	\$ 74,518,840	\$ 144,044,822
LIABILITIES AND FUND BALANCE	<b>≣</b>					
Liabilities:						
Accounts payable	\$ 2,264,359	\$ 27,197	\$ 1,351,906	\$ -	\$ 4,119,626	\$ 7,763,088
Accrued liabilities	2,642,423	35,212	373,126	-	958,425	4,009,186
Customer deposits	-	-	-	-	33,420	33,420
Due to other funds	-	-	-	-	100,000	100,000
Deferred revenue	3,718,637	-	269,013	538,018	2,972,760	7,498,428
Total liabilities	8,625,419	62,409	1,994,045	538,018	8,184,231	19,404,122
Fund Balance:						
Nonspendable	1,035	-	-	-	98,473	99,508
Restricted	-	4,244,724	18,569,139	7,578,472	39,833,745	70,226,080
Committed	524,836	-	-	-	26,402,391	26,927,227
Assigned	1,449,177	-	-	-	-	1,449,177
Unassigned	25,938,708	-	-	-	-	25,938,708
Total fund balance	27,913,756	4,244,724	18,569,139	7,578,472	66,334,609	124,640,700
Total liabilities and fund balance	\$ 36,539,175	\$ 4,307,133	\$ 20,563,184	\$ 8,116,490	\$ 74,518,840	\$ 144,044,822

# CITY OF GRAND PRAIRIE, TEXAS RECONCILIATION OF THE GOVERNMENTAL FUNDS BALANCE SHEET TO THE STATEMENT OF NET ASSETS SEPTEMBER 30, 2012

#### Total fund balance - total governmental funds

\$ 124,640,700

Capital assets used in governmental activities are not financial resources and therefore are not reported in the governmental funds balance sheet. This is the amount of governmental capital assets excluding internal service capital assets of \$920,657.

557.591.980

Certain receivables will be collected this year, but are not available soon enough to pay for the current period's expenditures and are, therefore, deferred in the funds.

3,344,960

Interest payable on long-term debt does not require current financial resources. Therefore, interest payable is not reported as a liability in the governmental funds balance sheet.

(1,087,449)

Internal service funds are used by management to charge cost of certain activities, such as employee health insurance, risk management insurance, and fleet management, to individual funds. The assets and liabilities of the internal service funds are included in governmental activities in the government-wide statement of net assets (net of amount allocated to business-type activities of \$1,638,893).

7,453,961

Noncurrent liabilities and the current portion of general long-term debt are not reported as liabilities in the governmental fund balance sheet. This amount represents total noncurrent liabilities related to governmental activities. These noncurrent liabilities are as follows:

General obligation bonds	\$ (92,070,458)
Certificates of obligation	(79,880,000)
Sales tax revenue bonds	(25,290,000)
Sales tax venue revenue bonds	(14,905,000)
Sales tax venue certificates of obligation	(40,895,000)
Unamortized bond issuance costs	2,400,226
Unamortized bond premium/discount, net, and loss on refunding	(2,980,920)
Unamortized loss of refunding	1,227,506
Compensated absences (excludes Internal service fund total of \$39,472)	(13,468,758)
Other post employment benefits	(3,709,278)
Environmental remediation obligation	 (162,888)

(269,734,570)

#### Net assets of governmental activities

422,209,582

# CITY OF GRAND PRAIRIE, TEXAS STATEMENT OF REVENUE, EXPENDITURES, AND CHANGES IN FUND BALANCE GOVERNMENTAL FUNDS FOR THE YEAR ENDED SEPTEMBER 30, 2012

DEVENUE	General	Section 8	Street Improvements	Debt Service Fund	Other Governmental Funds	Total Governmental Funds
REVENUE Property tax	\$ 42,719,247	\$ -	\$ -	\$ 16,316,870	\$ 11,382,526	\$ 70,418,643
Sales tax	22,544,649	Ψ - -	Ψ -	φ 10,310,670	22,913,253	45,457,902
Other taxes	205,844	_	_	_	1,126,415	1,332,259
Franchise fees	12,902,516	-	-	-	-	12,902,516
Charges for goods and services	4,488,395	80,516	1,163,973	-	7,923,754	13,656,638
Licenses and permits	2,316,295	188,553	-	-	197,745	2,702,593
Fines and forfeitures	5,961,650	-	-	-	2,113,147	8,074,797
Intergovernmental revenue	823,061	22,523,061	1,337,550	-	10,932,828	35,616,500
General and administrative revenue	3,941,254	-	-	-	-	3,941,254
Investment income	991,537	10,000	-	303	2,937	1,004,777
Rents and royalties	598,067	-	-	-	2,750,372	3,348,439
Contributions	-	7,606	-	-	914,885	922,491
Other	704,192	85,537	915		634,279	1,424,923
Total revenue	98,196,707	22,895,273	2,502,438	16,317,173	60,892,141	200,803,732
EXPENDITURES Current operations:						
Support services	11,555,552	-	-	-	2,990,948	14,546,500
Public safety services	61,227,749	-	-	-	4,032,951	65,260,700
Recreation and leisure services	1,682,121	-	-	-	15,799,651	17,481,772
Development services and other	11,500,744	24,811,387	1,658,907	-	21,944,512	59,915,550
Capital outlay	847,480	-	22,355,056	-	20,448,743	43,651,279
Debt service:				40.000.00	40.044.000	00 000 005
Principal retirement	-	-	70.757	16,009,895	16,614,000	32,623,895
Interest charges			73,757	6,448,526	3,193,541	9,715,824
Total expenditures Excess (deficiency) of revenue	86,813,646	24,811,387	24,087,720	22,458,421	85,024,346	243,195,520
over (under) expenditures	11,383,061	(1,916,114)	(21,585,282)	(6,141,248)	(24,132,205)	(42,391,788)
OTHER FINANCING SOURCES (USES)						
Transfers in	1,917,373	-	9,213,852	7,001,603	27,482,599	45,615,427
Transfers out	(16,573,722)	(50,000)	(3,348,836)	(368,054)	(22,106,922)	(42,447,534)
Premium on debt issued	-	-	22,360	2,472,442	169,992	2,664,794
Bonds issued	-	-	6,047,519	-	1,912,481	7,960,000
Refunding bond issued	-	-	-	26,870,000	1,545,000	28,415,000
Payment to refunded bond escrow agent	- E02.041	-	-	(29,071,801)	(1,671,602)	(30,743,403)
Proceeds from sale of capital assets  Total other financing sources (uses)	593,041 (14,063,308)	(50,000)	11,934,895	6,904,190	125,677 7,457,225	718,718 12,183,002
Net change in fund balance	(2,680,247)	(1,966,114)	(9,650,387)	762,942	(16,674,980)	(30,208,786)
Fund balance - beginning of year	30,594,003	6,210,838	28,219,526	6,815,530	83,009,589	154,849,486
Fund balance - end of year	\$ 27,913,756	\$ 4,244,724	\$ 18,569,139	\$ 7,578,472	\$ 66,334,609	\$ 124,640,700
i diid balailee - elid ol yeal	Ψ ∠1,313,130	Ψ 7,244,124	ψ 10,303,133	Ψ 1,310,412	Ψ 00,334,009	Ψ 127,040,700

# CITY OF GRAND PRAIRIE, TEXAS RECONCILIATION OF THE STATEMENT OF REVENUE, EXPENDITURES, AND CHANGES IN FUND BALANCE OF GOVERNMENTAL FUNDS TO THE STATEMENT OF ACTIVITIES FOR THE YEAR ENDED SEPTEMBER 30, 2012

Net change in fund balances - total governmental funds		\$ (30,208,786)
Amounts reported for governmental activities in the statement of activities are different because:		
Governmental funds report capital outlay as expenditures. However, in the government-wide statement of activities and changes in net assets, the cost of those assets is allocated over their estimated useful lives as depreciation expense. This is the amount of capital assets recorded in the current period.		43,651,279
The net effect of various transactions involving capital assets (i.e., disposals, sales, and trade-ins) is a decrease to net assets.		(2,036,423)
Depreciation expense on capital assets is reported in the government- wide statement of activities and changes in net assets, but they do not require the use of current financial resources. Therefore, depreciation expense is not reported as expenditures in governmental funds. This is the amount of governmental depreciation excluding internal service funds depreciation \$45,897.		(36,244,515)
Governmental funds do not report developers' contributions as revenues, whereas these amounts are reported in the statement of activities as contributions not restricted to specific programs.		809,186
The issuance of long-term debt (e.g. bonds) provides current financial resources to governmental funds, while the repayment of the principal of long-term debt consumes the current financial resources of governmental funds. Neither transaction, however, has any effect on net assets. Also, governmental funds report the effect of issuance cost, premiums, discounts, and similar items when debt is first issued, whereas the amounts are deferred and amortized in the statement of activities. This amount is the net effect of these differences in the treatment of long-term debt and related items.		
Bonds issued, net of premium on issuance and issuance costs Bond principal retirement Amortization bond related cost (deferred charge, premium/discount, deferred loss)	(38,645,852) 63,367,298 (39,403)	24,682,043
Some expenses reported in the statement of activities do not require the use of current financial resources, therefore, are not reported as expenditures in governmental funds.  Change in compensated absences Change in accrued interest Change in Other Post Employment Benefit Change in Pollution Remediation Obligation	(348,747) 94,081 (885,234) (115,058)	(1,254,958)
Some property tax and intergovermental revenues will not be collected for several months after the City's fiscal year end. These are not considered "available" revenues in the governmental funds until received. Change in amount deferred on fund statements.		(265,591)
Internal service funds are used by management to charge the costs of certain activities, such as insurance and fleet maintenance, to individual funds. The net loss of the internal service funds is reported with governmental activities net of the amount allocated to business-type activities (\$498,226).		(2,830,614)
Change in net assets of governmental activities		\$ (3,698,379)

# CITY OF GRAND PRAIRIE, TEXAS STATEMENT OF NET ASSETS PROPRIETARY FUNDS SEPTEMBER 30, 2012

	Business-Type Activities Enterprise Funds			Activities Internal	
	Water	Other		Service	
ACCETC	Wastewater	Nonmajor	Total	Funds	
ASSETS Current assets:					
Cash and cash equivalents	\$ 19,593,230	\$ 2,479,230	\$ 22,072,460	\$ 6,002,412	
Investments	27,706,736	16,164,359	43,871,095	5,760,624	
Accounts receivable, net	4,969,894	1,075,476	6,045,370	3,700,025	
Other receivables	4,303,034	1,073,470	0,043,370	379,337	
	-	44.500	44.500		
Prepaids	-	11,562	11,562	22,083	
Due from other governments	-	48,634	48,634		
Inventories and supplies	546,247	63,394	609,641	157,169	
Deferred charges	1,026,661	27,121	1,053,782		
Current restricted assets:					
Cash and cash equivalents	8,745,274	187,693	8,932,967	215,896	
Investments	7,452,106	215,573	7,667,679		
Total current assets	70,040,148	20,273,042	90,313,190	12,537,52	
Capital assets:					
Land	1,648,621	2,508,085	4,156,706	737,566	
Buildings	2,361,045	9,073,406	11,434,451	1,477,875	
Equipment	18,181,494	7,828,307	26,009,801	2,150,273	
Infrastructure	281,916,950	32,407,947	314,324,897	16,672	
Construction in progress	10,508,200	1,851,714	12,359,914		
Less: accumulated depreciation	(140,413,150)	(23,823,122)	(164,236,272)	(3,461,729	
Total capital assets	174,203,160	29,846,337	204,049,497	920,657	
Total assets	244,243,308	50,119,379	294,362,687	13,458,178	
LIABILITIES	, -,				
Current liabilities:					
Accounts payable	2,137,777	1,023,579	3,161,356	204,382	
Accrued liabilities	535,839	376,780	912,619	4,021,470	
Due to other funds	-	-	-	100,000	
Accrued compensated absences	221,704	158,713	380,417	37,22	
Unearned revenue	221,701	212,089	212,089	01,22	
Current liabilities payable from		212,000	212,000		
restricted assets:					
Customer deposits	2,850,687	62,026	2,912,713		
Accrued liabilities	497,446	23,415	520,861		
Current portion of long-term debt	3,845,000	317,825	4,162,825		
				4 262 07	
Total current liabilities Noncurrent liabilities:	10,088,453	2,174,427	12,262,880	4,363,073	
Accrued compensated absences	_	17,934	17,934	2,25	
Closure and postclosure liability	_	5,616,238	5,616,238	_,	
Long-term debt	58,468,750	4,062,740	62,531,490		
Total noncurrent liabilities	58,468,750	9,696,912	68,165,662	2,25	
Total liabilities	68,557,203	11,871,339	80,428,542	4,365,324	
		,,		.,,,,,,,	
NET ASSETS					
Invested in capital assets, net of related debt	112 576 700	25 465 772	120 042 561	020 65	
Restricted for debt service	113,576,789	25,465,772	139,042,561	920,65	
Unrestricted	4,601,419 57,507,897	12,782,268	4,601,419 70,290,165	8,172,197	
Total net assets	\$ 175,686,105	\$ 38,248,040	\$ 213,934,145	\$ 9,092,854	
Reconciliation to government-wide Statement of	Net Assets:				
1.000000000000000000000000000000000000					
Adjustments to reflect the consolidations of					
Adjustments to reflect the consolidations of service funds activities related to enterprise			1 638 803		
Adjustments to reflect the consolidations of service funds activities related to enterprise.  Net assets of business-type activities.	e funds		1,638,893 \$ 215,573,038		

Governmental

# CITY OF GRAND PRAIRIE, TEXAS STATEMENT OF REVENUE, EXPENSE AND CHANGES IN FUND NET ASSETS PROPRIETARY FUNDS FOR THE YEAR ENDED SEPTEMBER 30, 2012

	Water	Business-Type Activit Enterprise Funds Other	iles	Governmental Activities Internal Service
	Wastewater	Nonmajor	Total	Funds
OPERATING REVENUE	,			
Sales to customers	\$ 34,304,231	\$ 19,627,118	\$ 53,931,349	\$ 4,317,496
Wastewater charges to customers	20,610,386	-	20,610,386	-
Water and wastewater fees	1,742,647	-	1,742,647	-
Wastewater surcharges	682,994	-	682,994	-
Intergovernmental revenue	-	346,940	346,940	-
Insurance premiums	-	-	-	16,029,988
Miscellaneous	270,733	1,172,089	1,442,822	352,615
Total operating revenue	57,610,991	21,146,147	78,757,138	20,700,099
OPERATING EXPENSE				
Salaries and benefits	6,038,321	3,740,999	9,779,320	1,154,658
Supplies and miscellaneous purchases	839,825	2,351,398	3,191,223	3,113,976
Purchased services	4,977,428	6,964,831	11,942,259	944,517
Insurance costs	-	-	-	18,627,587
Water purchases	10,951,192	-	10,951,192	-
Wastewater treatment	11,581,458	-	11,581,458	-
Miscellaneous	806,927	588,941	1,395,868	155,419
Depreciation	11,899,267	2,148,051	14,047,318	45,897
Franchise fees	2,193,337	516,826	2,710,163	-
General and administrative costs	2,979,458	444,488	3,423,946	-
Total operating expense	52,267,213	16,755,534	69,022,747	24,042,054
Net operating income (loss)	5,343,778	4,390,613	9,734,391	(3,341,955)
NONOPERATING REVENUE (EXPENSE)				
Investment income	5,579	-	5,579	-
Gain (loss) on property disposition	(88,555)	5,022	(83,533)	8,107
Interest expense	(2,538,028)	(325,712)	(2,863,740)	· -
Total nonoperating revenue (expense)	(2,621,004)	(320,690)	(2,941,694)	8,107
Income (loss) before contributions				· · · · · · · · · · · · · · · · · · ·
and transfers	2,722,774	4,069,923	6,792,697	(3,333,848)
Capital contributions-impact fees	1,084,505	-	1,084,505	-
Capital contributions	1,381,446	-	1,381,446	-
Capital assets contribution from government activities	-	-	-	5,008
Capital assets contribution to government activities	(120,654)	_	(120,654)	-
Transfers in	16,000	4.428.687	4,444,687	_
Transfers out	(2,560,366)	(5,052,214)	(7,612,580)	-
Change in net assets	2,523,705	3,446,396	5,970,101	(3,328,840)
Net assets - beginning of the year	173,162,400	34,801,644	207,964,044	12,421,694
Net assets - end of the year	\$ 175,686,105	\$ 38,248,040	\$ 213,934,145	\$ 9,092,854
B		- I		· <del></del>
Reconciliation to government-wide Statement of Ad Change in net assets of enterprise funds Adjustments to reflect the consolidations of	ctivities:		5,970,101	
internal service funds activities related to e	nterprise funds		(498,226)	

# CITY OF GRAND PRAIRIE, TEXAS STATEMENT OF CASH FLOWS PROPRIETARY FUNDS FOR THE YEAR ENDED SEPTEMBER 30, 2012

				Governmental Activities
	Business-Type Activities-Enterprise Funds			Internal
	Water	Other		Service
	Wastewater	Nonmajor	Total	Funds
Cash flows from operating activities:				
Cash received from customers	\$ 57,403,698	\$ 20,852,402	\$ 78,256,100	\$ 20,347,858
Cash received from intergovernmental	(00 570 700)	298,307	298,307	(00 544 005)
Cash payments to suppliers for goods and services	(28,573,738)	(9,291,777)	(37,865,515)	(22,514,335)
Cash payments to employees for services  Cash payments to other funds for services	(6,034,819) (5,172,795)	(3,726,163) (717,325)	(9,760,982) (5,890,120)	(1,149,330)
Cash payments from other funds for services	(3,172,793)	(111,323)	(3,090,120)	(59,260) 455,206
Other operating cash receipts		37	37	433,200
Other operating cash payments	(536,194)	(293,324)	(829,518)	_
Net cash provided by (used in) operating activities	17,086,152	7,122,157	24,208,309	(2,919,861)
Cash flows from noncapital financing activities:				
Transfers from other funds	-	7,731,515	7,731,515	-
Transfers to other funds	(2,544,366)	(8,355,042)	(10,899,408)	
Net cash used in noncapital financing activities	(2,544,366)	(623,527)	(3,167,893)	-
Cash flows from capital and related financing activities:	<i>(</i>	( N		(
Capital outlays	(7,163,699)	(3,120,584)	(10,284,283)	(87,126)
Proceeds from capital assets disposals	(00.555)	5,022	5,022	13,115
Loss from capital assets disposals	(88,555)	(226 279)	(88,555)	-
Interest paid on bonds Interest paid on line of credit	(2,638,851)	(336,378)	(2,975,229)	-
Repayment of principal on bonds	(11,019,990)	(3,964,243)	(14,984,233)	_
Impact fees received	1,084,505	(3,304,243)	1,084,505	_
Proceeds from issuance of bonds	11,020,000	_	11,020,000	_
Contributions	988,595	-	988,595	_
Net cash used in capital and related financing activities	(7,817,995)	(7,416,183)	(15,234,178)	(74,011)
Cash flows from investing activities:				
Investment earnings received on cash and investments	5,579	_	5,579	_
Sale of investments	35,135,532	15,386,138	50,521,670	6,467,193
Purchase of investments	(34,783,260)	(15,689,540)	(50,472,800)	(5,706,614)
Net cash provided by (used in) investing activities	357,851	(303,402)	54,449	760,579
	<del></del> -			
Net increase (decrease) in cash and equivalents	7,081,642	(1,220,955)	5,860,687	(2,233,293)
Cash and cash equivalents - beginning of year	21,256,862.0	3,887,878	25,144,740	8,451,601
Cash and cash equivalents - end of year	\$ 28,338,504	\$ 2,666,923	\$ 31,005,427	\$ 6,218,308
Reconciliation of income (loss) from operations to				
net cash provided by (used in) operating activities:				
Net operating income (loss)	\$ 5,343,778	\$ 4,390,613	\$ 9,734,391	\$ (3,341,955)
Adjustments to net operating income (loss) to net cash				
provided by (used in) operating activities:	44.000.000	0.440.054		45.007
Depreciation and amortization	11,899,267	2,148,051	14,047,318	45,897
Changes in assets and liabilities:	(044.000)	00.544	(540,000)	(252.220)
Decrease (Increase) in accounts receivable  Decrease (Increase) in inventories and supplies	(611,209) 6,364	98,511 (3,788)	(512,698) 2,576	(352,239) 31,600
Increase in prepaids	0,304	(3,766)	2,370	(22.084)
Increase in prepaids Increase in accounts payable	173,398	253,383	426,781	713,593
Increase in accrued liabilities	93,849	232,841	326,690	- 10,000
Decrease in customer deposits	(2,673,484)	(1,347)	(2,674,831)	-
Increase (Decrease) in deferred revenue	2,850,687	(10,942)	2,839,745	-
Increase in accrued compensated absences	3,502	14,835	18,337	5,327
Net cash provided by (used in) operating activities	\$ 17,086,152	\$ 7,122,157	\$ 24,208,309	\$ (2,919,861)
Noncash investing, capital and financing activities:				
Contributions of capital assets from developers	\$ 392,851			
· · · · · · · · · · · · · · · · · · ·				



# CITY OF GRAND PRAIRIE, TEXAS NOTES TO BASIC FINANCIAL STATEMENTS SEPTEMBER 30, 2012

#### **INDEX**

1.	SUMMARY OF SIGNIFICANT ACCOUNTING POLICIES	<b>Page</b> 27
	a. Introduction	27
	<ul> <li>b. Financial Reporting Entity</li> <li>1. Blended Component Units</li> <li>2. Discretely Presented Component Units</li> <li>3. Related Autonomous Entities</li> </ul>	27 28 28 29
	c. Government-Wide Financial Statements and Fund Financial Statements	30
	<ul><li>d. Measurement Focus and Basis of Accounting</li><li>1. Governmental Funds</li><li>2. Proprietary Funds</li></ul>	32 32 33
	e. Assets, Liabilities, Fund Balance/Net Assets and Other	34
	<ol> <li>Pooled Cash, Investments and Temporary Deposits</li> <li>Inventories</li> <li>Capital Assets and Depreciation</li> <li>Encumbrances</li> <li>Compensated Absences</li> <li>Risk Management</li> <li>Post Employment Benefits Other than Pension Benefits</li> <li>Enviromental Remediation Obligations</li> <li>Depository Contract</li> <li>Deferred Revenue</li> </ol>	34 34 35 35 35 36 37 42 42 43
2.	. STEWARDSHIP, COMPLIANCE AND ACCOUNTABILITY	43
	<ul><li>a. Budget Law and Practice</li><li>b. Budgetary Control</li><li>c. Budget Amendments</li><li>d. Deficit Fund Equity</li></ul>	43 44 45 45
3.	. DETAILED NOTES ON ALL FUNDS	45
	<ul> <li>a. Assets</li> <li>1. Deposits, Investments and Investment Policies</li> <li>2. Capital Assets</li> </ul>	45 45 50
	b. Liabilities 1. Retirement Plan	52 52

# CITY OF GRAND PRAIRIE, TEXAS NOTES TO BASIC FINANCIAL STATEMENTS SEPTEMBER 30, 2012

	2.	a. Go i. ii.	ferm Debt overnmental Activities Long-Term Debt General Obligation Debt Bond Refunding Defeased Debt Outstanding	<b>Page</b> 55 55 56 56
		i. ii. iii.	usiness Type Activities Long-Term Debt Water and Wastewater System Debt Municipal Golf Course Long-Term Debt Municipal Airport Long-Term Debt rand Prairie Housing Finance Corporation Long-Term Debt	60 62 65 66 67
	3.	Closure	e and Post Closure Liability	68
C	. Fund E	quity, Ne	et Assets, and Fund Balance	69
	1. 2. 3. 4. 5.	Net Ass Net Ass	equity sets: Invested in Capital Assets, Net of Related Debt sets: Restricted sets: Unrestricted salance Disclousre	69 69 69 69
d	. Interfur 1. 2. 3. 4. 5.	Interfun Interfun Cost Re Franchi	actions and Receivables/Payables and Transfers eimbursements ise Fees ant Lieu of Property Taxes	72 72 73 74 74
е	. Leases			75
4. CO	ONTRACT	rs, com	MITMENTS, AND CONTINGENT LIABILITIES	76
b c. d e f	. Water l . Wastev . Master	on ntake Fa Purchase vater Tre and Othe	acility Contract c Contracts extment Contract er Agreements ommitments	76 77 77 77 77 78 78
5. SE	EGMENT	INFORM	ATION FOR ENTERPRISE FUNDS	79
6. SI	JBSEQUE	NT EVE	NTS	80

#### 1. SUMMARY OF SIGNIFICANT ACCOUNTING POLICIES

#### a. Introduction

The City of Grand Prairie ("City") is one of the Mid-Cities in the Dallas-Fort Worth Metroplex, 12 miles west of downtown Dallas, 18 miles east of downtown Fort Worth and 6 miles south of DFW International Airport. The City was incorporated in 1909, and adopted the Council-Manager form of government in 1948.

The accounting and reporting policies of the City relating to the funds included in the accompanying basic financial statements conform to accounting principles generally accepted in the United States of America applicable to state and local governments. Generally accepted accounting principles for local governments include those principles prescribed by the Governmental Accounting Standards Board (GASB), the American Institute of Certified Public Accountants in the publication entitled Audits of State and Local Governmental Units and by the Financial Accounting Standards Board (when applicable). As allowed in Section P80 of GASB's Codification of Governmental Accounting and Financial Reporting Standards, the City has elected not to apply Financial Accounting Standards Board Statements and Interpretations, Accounting Principles Board opinions, and Accounting Research Bulletins of the Committee of Accounting Procedure issued after November 30, 1989. The more significant accounting policies of the City are described below.

#### b. Financial Reporting Entity

The City's basic financial statements include the accounts of all City operations. The criteria for including organizations as component units within the City's reporting entity, as set forth in GASB's <u>Codification of Governmental Accounting and Financial Reporting</u> Standards, include whether:

- The organization is legally separate (can sue and be sued in their own name)
- The City holds the corporate powers of the organization
- The City appoints a voting majority of the organization's board
- The City is able to impose its will on the organization
- The organization has the potential to impose a financial benefit/burden on the City
- There is fiscal dependency by the organization on the City

Knowledge of the definitions for the following terms is important to the reader's understanding of the Notes:

<u>Reporting Entity</u> – The primary government and all related component units are combined to constitute the financial reporting entity.

<u>Primary Government</u> – The core or nucleus of the financial reporting entity. The City's services include primarily the traditional local government responsibilities of public safety,

streets and transportation, water and wastewater, solid waste collection and disposal, environmental health, leisure services and general aviation airport.

 Blended Component Units – A legally separate governmental unit that is an extension of the primary government whereby the component unit's governing body is substantively the same as the primary government, provides services almost entirely to the primary government, and almost exclusively benefits the primary government.

#### **Component Unit – Grand Prairie Crime Control and Prevention District**

The Grand Prairie Crime Control and Prevention District ("District") is used to account for the accumulation and use of quarter-cent sales tax proceeds dedicated to fund a new Public Safety Facility. The District is reported as a special revenue fund of the primary government. The Board of Directors of the District is substantively the same as the City Council. There are seven directors on this board, and, all of them are council members constituting a voting majority of the City Council. Upon dissolution of the District, the entity's assets will be distributed to the City. This unit provides all its services to the City. Financial information for this unit may be obtained from the City.

2) <u>Discretely Presented Component Units</u> – A legally separate governmental unit or organization for which the elected officials of the primary government are financially accountable, and which is reported in a column separate from the primary government within the basic financial statements.

#### **Component Unit – Sports Corporation**

Although the Sports Corporation is legally, financially and administratively autonomous, its Board of Directors is appointed by the Grand Prairie City Council. Additionally, four of the seven Sports Corporation board members are members of the Grand Prairie City Council. Therefore, the Sports Corporation should be included within the financial reporting entity of the City; as such, the financial statements of the component unit have been included in the financial reporting entity as a discretely presented component unit. The component unit column is reported as a separate column in the combined financial statements to emphasize it as a legally separate entity from the City.

The Sports Corporation was incorporated on June 10, 1992, under the provisions of the Development Corporation Act of 1979, as amended, Article 5190.6, Texas Revised Civil Statutes Annotated, as amended ("Act") by Resolution No. 2841 of the Grand Prairie City Council. The purpose of the Sports Corporation is to promote economic development within the City in order to reduce unemployment and underemployment, and to promote and encourage employment and the public

welfare of, for, and on behalf of the City by developing, implementing, providing and financing projects authorized under the Act.

The Act provides that the City may levy a one-half cent sales and use tax for the benefit of the Sports Corporation if the tax is authorized by a majority of the qualified voters in an election. On January 18, 1992, a majority of the voters approved a proposition to levy and collect an additional one-half cent sales and use tax for the purpose of constructing a horse racetrack. The one-half cent sales and use tax increase became effective April 1, 1993 to cover the costs of the project or the principal, interest and other costs relating to any bonds or obligations issued to pay the costs of the project or to refund bonds or obligations issued to pay the cost of the project. All bonds were redeemed on September 15, 2007. The sales tax was discontinued on September 30, 2007.

The activities of the Sports Corporation are similar to those of proprietary funds, and, therefore, are reported as an enterprise fund. The activities of the Sports Corporation are accounted for on a flow of economic resources measurement focus. With this measurement focus, all assets and liabilities associated with the operation of the Sports Corporation are included in a single fund. Transactions are accounted for using the accrual basis of accounting.

Complete September 30, 2012 financial statements for the Sports Corporation may be obtained at its administrative office.

#### **Component Unit – Housing Finance Corporation**

The Grand Prairie Housing Finance Corporation (HFC) was created to issue tax-exempt revenue bonds to supply mortgage financing for low income home buyers and multi-family development. While the entity is legally, financially and administratively autonomous, the governing body of the City of Grand Prairie may, at its sole discretion, and at any time, amend HFC's Articles of Incorporation, and alter or change its structure, programs or activities, or terminate or dissolve it. Additionally, members of the Board of Directors are appointed by and may be removed by the City Council. The city is not financially obligated for any debt of the HFC. The financial information for HFC is included in the statements for its fiscal year ended December 31, 2011. Complete separate December 31, 2011 financial statements for HFC year-end may be obtained from the City.

- 3) Related Autonomous Entities Related autonomous entities are those entities whose boards of directors are appointed by the City Council, but over which the City is not financially accountable, and are therefore excluded from the reporting entity. These include:
  - Grand Prairie Health Facilities Development Authority created to issue taxexempt revenue bonds to finance medical facilities. The Authority's bonds have

been defeased, and the Authority only exists to make decisions from time to time regarding the defeased bonds. The City exercises no control over the Authority or its budget.

 Grand Prairie Industrial Development Authority – created to issue tax-exempt industrial revenue bonds to assist in the City's economic development and to evaluate tax abatement applications. The City exercises no control over the Authority's management, budget or operations.

#### c. Government-Wide Financial Statements and Fund Financial Statements

The government-wide financial statements (i.e., the statement of net assets and the statement of changes in net assets) report information on the activities of the primary government and its component unit. Activity for the primary government and its component unit are reported separately in the government-wide financial statements. The effect of interfund activity between governmental activities and business-type activities has been eliminated in these statements except that business-type activities include charges for administrative overhead services provided by the governmental activities.

Governmental activities are supported in part by property taxes, sales taxes, franchise fees, and grant revenues from the federal government and the State of Texas. Governmental activities are reported separately from *business-type activities*, which rely to a large extent on fees and charges for support. Significant revenues generated from business-type activities include: charges to customers for water and wastewater services, golf course fees, airport user charges, wastewater tap fees and reconnection fees.

The statement of activities reports the change in the City's net assets from October 1, 2011 to September 30, 2012. This statement demonstrates the degree to which the direct expenses of a given function of government are offset by program revenues. Specifically, the City has identified the following functions of government: support services, public safety services, recreation and leisure services, development services, water sales, wastewater services, solid waste services, storm water services, airport operations, and golf course operations. *Direct expenses* are those that are clearly identifiable with a specific function of City government. *Program revenues* include 1) charges to customers or applicants who purchase, use, or directly benefit from goods, services, or privileges provided by a given function or segment and 2) grants and contributions that are restricted to meeting the operational or capital requirements of a particular function or segment. Taxes and other items not properly included among program revenues are reported instead as *general revenues* in the statement of activities.

In addition to the government-wide financial statements, the City also reports separate financial statements for major governmental funds and proprietary funds; these statements are classified as *fund financial statements*. The fund financial statements are organized on the basis of funds, each of which is considered a separate accounting entity with self-balancing accounts that comprise its assets, liabilities, fund equity, revenues, and

expenses. Governmental resources are allocated to and accounted for in individual funds based upon the purposes for which they are to be spent and the means by which spending activities are controlled.

Each fund is accounted for by providing a separate set of self-balancing accounts which constitute its assets, liabilities, fund equity, revenues and expenditures/expenses. Funds are ordered into two distinct categories: governmental and proprietary. Information in the fund financial statements is reported on a major fund basis. The calculation of major funds is conducted by the City each year under the methods outlined in GASB Statement No. 34 or any fund that management considers as major. Major individual governmental funds and major individual proprietary funds are reported as separate columns in the fund financial statements. The major funds at September 30, 2012, are as follows: general fund, section 8 fund, street improvement fund, a debt service fund, and water/wastewater fund. Non-major funds are reported in the aggregate as "Other Funds." The various funds are summarized by type in the fund financial statements.

Major governmental funds include the following:

**General Fund:** The General Fund is the primary operating fund of the City. This fund is used to account for all financial resources of the general government, except those required to be accounted for in another fund.

**Section 8 Fund:** The fund accounts for grants received from the federal government for providing housing assistance to low income families.

**Street Improvements Fund:** This fund accounts for the costs of street improvements in the City financed through general obligation bond proceeds, and other dedicated sources.

**Debt Service Fund:** The City's Debt Service Fund accounts for the accumulation of financial resources for the payment of principal and interest on the City's general obligation (property tax supported) debt.

Major enterprise fund includes the following:

**Water/Wastewater Fund:** This fund accounts for water and wastewater system services provided for residents of the City, including administration, operations, maintenance, debt service, billing and collection. The City has no treatment facilities for water or wastewater. Treated water is purchased from the Dallas Water Utilities ("DWU") and Trinity River Authority ("TRA"), and water is pumped from City-owned wells. The City owns the wastewater collection system and all of the wastewater treatment is provided by the TRA. The contracts with DWU and TRA are discussed elsewhere in the Notes.

#### d. Measurement Focus and Basis of Accounting

#### 1) Governmental Funds

The City uses the modified accrual basis of accounting and the flow of current financial resources measurement focus for all governmental funds. Under the modified accrual basis of accounting, revenues are recognized when both "measurable and available." Measurable means knowing, or being capable of calculating or estimating the amount to be received. Available means collectible within the current period or soon enough thereafter to pay current liabilities (generally 60 days). Also, under the modified accrual basis of accounting, expenditures (including capital outlay) are recorded in the period when the related fund liability is incurred, except for general obligation bond principal and interest which is recorded when due rather than when incurred.

Major revenue sources susceptible to accrual in the governmental funds include:

- Sales taxes are collected by the State and remitted to the City monthly 60 days in arrears. The City recognizes sales taxes revenues using the modified accrual basis. Additional amounts estimated to be collectible in time to be a resource payment of obligations incurred during the fiscal year and therefore susceptible to accrual in accordance with General Accepted Accounting Principles have been recognized as revenue. The City allocates its sales taxes revenues to the General Fund, Street Maintenance Fund, Baseball Stadium, Summit Venue, and Park Venue Fund pursuant to City ordinances. The Crime Control and Prevention District receives monthly sales taxes revenues from the State separate from the City.
- Franchise fees are remitted regularly by franchise owners for gas, electric, telephone and cable utilities. Franchise fees are also paid by the City's Water and Wastewater Fund, Solid Waste Fund and Storm Water Utility Fund. The fees are not taxes, but compensate the City for the use of public right-of-way by the utilities. Amounts earned but not collected at fiscal year-end are recorded as accounts receivable. Amounts earned at fiscal year-end and collected within 60 days are recorded as revenue.
- Property taxes are billed and collected by the Dallas County Tax Assessor based on assessed taxable values each January 1 as determined by the Dallas Central Appraisal District using exemptions approved by the City. Taxes are levied and due on the next October 1 and are past due after February 1 of the following year. Tax liens are automatic on January 1 for each year of tax levy. Property tax receivables are recorded on October 1 when taxes are assessed with a reserve estimate for un-collectibles. Property tax revenues are recorded as the taxes are collected. Delinquent tax payments are recognized as revenue when both measurable and available. Additional amounts estimated to be collectible in time

to be a resource payment of obligations incurred during the fiscal year and therefore susceptible to accrual in accordance with General Accepted Accounting Principles have been recognized as revenue (amounts received within 60 days of year-end).

- Intergovernmental grant revenues are recognized when available and the qualifying expenditures have been incurred and all other grant requirements have been met for expenditure-driven grants.
- Interest revenues are recognized as earned as they are measurable and available.
- Interfund services provided and/or used by other funds are reported as "general and administrative revenue/expenses" and represent direct charges/payments for services provided to one or more other funds. Allocations of indirect costs are included in transfers in/out between funds and not reported as revenues or expenditures.

#### 2) Proprietary Funds

The accrual basis of accounting and flow of economic resources measurement focus are used in all proprietary fund types. Under the accrual basis of accounting, revenues are recognized when earned, and expenses (including depreciation) are recorded when the liability is incurred. The accounting objectives for proprietary funds are the determination of net income, financial position and cash flows. Proprietary fund equity is segregated into (1) invested in capital assets, net of related debt; (2) restricted net assets, and (3) unrestricted net assets.

Proprietary funds distinguish operating revenues and expenses from the non-operating items. Operating revenues and expenses generally result from providing services and producing and delivering goods in connection with a proprietary fund's principal ongoing operations. The principal operating revenues of the enterprise funds and the City's internal service funds are charges to customers for water sales, utility charges, and municipal golf course fees. Operating expenses for enterprise funds and internal service funds include the cost of sales and services, administrative expenses, and depreciation on capital assets. All revenues and expenses not meeting this definition are reported as non-operating revenues and expenses.

#### **Enterprise Funds**

Enterprise funds are used to account for operations that are financed and operated in a manner similar to private business enterprises, where the intent of the City Council is that the costs (expenses, including depreciation) of providing goods and services to the general public on a continuing basis be financed or recovered primarily through user charges, or where the City Council has decided that periodic determination of revenues earned, expenses incurred and/or net income (loss), is appropriate for capital maintenance, public policy, management control, accountability or other purposes. The enterprise funds of the City are classified as business-type activities in the government-wide statements of net assets and activities.

#### **Internal Service Funds**

Internal service funds are used to account for the financing of goods or services provided by one department to other departments within the City, on a cost-reimbursement basis. The City has two internal service funds, which include:

- Equipment Services Fund accounts for a full range of services in managing and maintaining the City's fleet of vehicles and equipment.
- Risk Management Fund accounts for premiums, deductibles and claims for the City's property, liability and workers compensation and employee health and life insurance programs. The City reports all risk financing activities in the Risk Management Fund.

#### e. Assets, Liabilities, Fund Balance/Net Assets and Other

#### 1) Pooled Cash, Investments and Temporary Deposits

The City's cash, investments and temporary deposits are pooled for investment. Interest earnings are recorded in the General Fund unless it is required by regulations or agreements to allocate to certain funds. In FY2012, the funds receiving allocation of interest earnings were: Section 8 Fund, Debt Service Fund, Police Seizure Fund, Public Improvement Districts Fund, and the Water/Wastewater Fund. For purposes of the statements of cash flows, the City considers cash on hand, demand deposits and investments with original maturities of three months or less to be cash equivalents.

#### 2) Inventories

Inventory is recorded at cost when purchased and charged to expenditures when consumed. General Fund supplies and materials inventory are recorded as expenditures on an actual specific cost basis. The Water and Wastewater Fund supplies and materials inventory is charged out on a first-in, first-out basis. Equipment Services Fund, included as "Other Governmental Funds" in the fund financial statements, charges supplies and materials out on a first-in, first-out basis and its gasoline inventory is charged out on a moving average basis. The Municipal Airport Fund, included as "Other Proprietary Funds" charges fuel inventory on a moving average basis.

#### 3) Capital Assets and Depreciation

Capital assets (i.e. land, buildings, equipment, improvements other than buildings, which includes the City's infrastructure, and construction in progress) of all the funds are stated at historical cost or estimated historical cost if historical cost is not known. Donated capital assets are recorded at their fair value on the date donated. An item is classified as an asset if the initial, individual cost is \$5,000 or greater. Capital assets of the City are reported in the applicable governmental or business-type activities columns in the government-wide financial statements and in the proprietary fund financial statements. Assets subject to depreciation are depreciated using the straight-line method. The estimated useful lives of all depreciable assets are as follows:

Buildings	20-40 years
Machinery and Equipment	5-15 years
Improvements other than Buildings	20-40 years
Infrastructure	20-40 years

#### 4) Encumbrances

Encumbrance accounting is used for the General Fund, Street Improvement Fund and other governmental funds. Encumbrances are recorded when a purchase order is issued, and encumbrances are not considered expenditures until a liability for payment is incurred. Encumbered amounts for specific purposes which have not been previously classified as restricted, committed, or assigned are classified as assigned fund balance. On October 1, each year encumbrances are carried forward, along with the prior year's related appropriation, and added to the new year's budget. As of September 30<sup>th</sup>, 2012 the City had \$214,449 of General Fund balance assigned to encumbrances.

In addition to encumbrances, a separate work order system based upon approved contracts is used to manage disbursements for capital projects.

#### 5) Compensated Absences

Employees are granted vacation benefits in varying amounts, depending on tenure with the City. These benefits accumulate pro rata by pay period. Employees may not use vacation leave before it is earned. Payment for unused vacation will be made at the termination of employment, retirement or death of employees. Fire and police civil service employees who have completed their introductory period are paid up to 90 days sick leave upon separation of employment, excluding indefinite suspensions. The valuation of the civil service sick leave is at current pay rates. The valuation of accrued compensated absences includes salary-related payments such as the City's share of taxes and contributions to the retirement plan in accordance with GASB 16. Long-term accrued compensated absences and those related amounts to be paid in

the next fiscal year are reported in the respective columns in the government-wide financial statements and in the proprietary fund financial statements. A liability for these amounts is reported in governmental funds only if they have matured, for example, as a result of employee resignations and retirements. The General Fund is typically used to liquidate the liability for governmental activities' compensated absences. Long-term accrued compensated absences are not expected to be liquidated with expendable available financial resources and are not reported in the governmental fund financial statements.

#### 6) Risk Management

The City currently administers a deductible program for Workers Compensation, all Liability, Property, Airport, and Crime claims through the Texas Municipal League Intergovernmental Risk Pool (TMLIRP), a public entity risk pool. The TMLIRP sustains itself through member premiums and stop loss coverage for excess claims through commercial insurers. The City issued a Request for Proposal in June 2009 for 2010-2011 coverage for all lines of coverage in the Risk program, including Workers Compensation, Liability, Property, Crime, Airport and Animal Mortality coverage. Based on proposal results, the City selected to renew with the TMLIRP.

Coverage		r Occurrence	 Aggregate		
General Liability	\$	1,000,000	\$ 2,000,000		
Law Enforcement Liability	\$	3,000,000	\$ 6,000,000		
Errors and Omissions	\$	3,000,000	\$ 6,000,000		
Automobile Liability	\$	3,000,000	N/A		
Airport Liability	\$	10,000,000	\$ 10,000,000		

The renewal included changes to Workers Compensation deductibles from \$200,000 to \$350,000 and removal of the aggregate retention. All liability deductibles (General, Law Enforcement, Public Officials, and Auto Liability) increased from \$50,000 to \$300,000 with no changes to the per occurrence or aggregate limits. The Mobile Equipment Deductible increased from \$1,000 to \$10,000.

The City's operating funds are charged premiums for coverage provided by the Risk Management Fund based on approved annual budgets with adjustments based on estimates of the amounts needed to pay prior and current-year claims. These interfund premiums are used to reduce the amount of actual expenditures.

Liabilities of the Risk Management Fund are reported when it is probable that a loss has occurred and the amount of the loss can be reasonably estimated. Liabilities include an amount for claims that have been incurred but not reported (IBNR). The result of the process to estimate the claims liability is not an exact amount as it depends on many complex factors, such as inflation, timing of filed claims, adjudication of claim benefits, changes in legal doctrines, and damage awards.

Accordingly, claims are reevaluated annually to consider the effects of inflation, plan benefit designs, recent claim settlement trends, claim expense, and other economic and social factors. The estimate of the claims liability also includes amounts for incremental claim adjustment expenses related to specific claims and other claim adjustment expenses regardless of whether allocated to specific claims. The total accrued liabilities for the Risk Management Fund based on the recent December 31, 2011 actuarial report, as of September 30, 2012, was \$2,728,668.

The City offers group health coverage to its employees and retirees in plans administered by United Health Care using an escrow account funded by the City with both employee and City contributions. The City allows retired employees under age 65 to continue participating in its group health insurance program after retirement with a portion of premiums paid by the City. The amount of premiums paid by retirees is based on the retirement date, length of service with the City, plan selected and dependents covered at the time of retirement. The City retains risk for up to \$225,000 per member per year, and transfers risk in excess of this amount to a reinsurer. Reported claims are charged to expense in the period the loss is incurred. The total accrued liabilities for health insurance as of September 30, 2012 were \$1,241,246.

Below is the change in estimates of accrual liabilities for health coverage for the risk management fund:

	Beginning of Fiscal Year Liability	Claims and Changes in Estimates	Claim Payments	End of Fiscal Year Liability		
2012	\$ 3,372,165	\$ 14,945,750	\$ 14,348,001	\$ 3,969,914		
2011	\$ 3,307,678	\$ 12,013,558	\$ 11,949,071	\$ 3,372,165		

#### 7) Post-Employment Benefits Other than Pension Benefits

Current employees who retire from the City of Grand Prairie under a TMRS Retirement / Plan option may elect to remain on the City's medical, dental, and vision insurance plans as long as they meet the following criteria:

- Under age of 65
- Currently working for the City immediately prior to retirement, and
- Payment of required premiums monthly by due date, or within grace period

TMRS Retirement / Plan option may include:

- Service retirement, 25 years of TMRS creditable service at any age, or
- Age 60 and 5 years of TMRS creditable service

Disability/Medical retirement at any age, if approved by TMRS

Eligibility requirements do not vary by type of retirement. The retiree health care plan is a single-employer defined benefit plan. No trust is setup for the plan; therefore there is no separate audit report available.

#### **Benefits**

Retirees pay a portion of their retiree health care premium based on their years of service with the City of Grand Prairie. The cost of their benefit is based on their years of service with the City of Grand Prairie, the plan selected, and dependent coverage when they retire. The base retiree health care premium is based on the accrual rate, claims costs, and budget for the prior fiscal year.

Medical coverage for retiree benefits extends only to age 65. Once a retiree reaches age 65, they will be dropped from medical coverage at the beginning of the month in which they turn 65. If a retiree cancels any or all insurance at any time during retirement, they forfeit all rights to coverage through the City for that benefit. If they cancel medical coverage all together, they may not elect medical again in the future for any reason.

#### **Spouse Coverage**

A spouse who is on the employee's plan at the time of retirement may continue on the plan until the spouse reaches age 65. Spouse coverage continues after the employee reaches the age 65 and after the death of the employee until the spouse reaches the age of 65, as well. Spouse coverage continues even though the employee becomes Medicare eligible.

Rates for spouse coverage are dependent upon the employee's years of service with the City of Grand Prairie. Spouses receive the same benefits as the employee. Surviving spouses of deceased active members are not eligible for retiree health care benefits, unless they become eligible under TMRS and elect retirement immediately following the month of death. They become "retiree" in that case.

For all retirements after 1/1/08, dependents must have been covered for the 2 years immediately preceding the effective date of retirement to be eligible to continue coverage under retiree into retirement.

#### **Child / Dependent Coverage**

New dependents gained during retirement (due to marriage or birth) may not be added to the City's plan since they were not eligible at the time of retirement.

#### Opt-outs / Payment-in-lieu / Reimbursements

Retirees that do not continue coverage through our retiree health care plans do not receive payment in lieu of retiree health care.

# **Types of Coverage Offered**

The City offers medical, dental, and vision coverage to eligible retirees.

# Employee / Retiree 2012 Monthly Health Care Premiums (Employee Pays Portion)

	Monthly Health Care Premium				
	PRIOR TO	<b>AFTER</b>			
Group	12/1/2005	11/30/2005			
Gold (Under Age 65)					
Employee Only	\$531	\$577			
Employee plus Spouse	\$1,082	\$1,175			
Surviving Spouse	\$551	\$598			
Employee plus Child(ren)	\$850	\$921			
Family	\$1,558	\$1,686			
Silver (Under Age 65)					
Employee Only	\$455	\$501			
Employee plus Spouse	\$908	\$1,001			
Surviving Spouse	\$455	\$500			
Employee plus Child(ren)	\$714	\$785			
Family	\$1,299	\$1,427			
Bronze (Under Age 65)					
Employee Only	\$417	\$463			
Employee plus Spouse	\$838	\$931			
Surviving Spouse	\$421	\$468			
Employee plus Child(ren)	\$636	\$707			
Family	\$1,156	\$1,284			

	<b>Monthly Health Care</b>
Group	Premium
Over 65 Retiree (Grandfathered by Age)	
Employee (10-14 years of service)	\$116
Employee (15-19 years of service)	\$119
Employee (20-24 years of service)	\$99
Employee (25-29 years of service)	\$58
Employee (30+ years of service)	\$37
Employee plus spouse (10-14 years of service)	\$264
Employee plus spouse (15-19 years of service)	\$226
Employee plus spouse (20-24 years of service)	N/A
Employee plus spouse (25-29 years of service)	\$123
Employee plus spouse (30+ years of service)	\$88

The Under Age 65 monthly premiums shown above are rates based on 0-5 years of credited service. Employee /retiree premiums will reduce as years of service increase.

#### **Funding Policy and Annual OPEB Cost**

The City's annual other post-employment benefits (OPEB) cost is calculated based on the annual required contribution (ARC) of the employer, an amount actuarially determined in accordance with the parameter of GASB Statement No. 45. The ARC represents a level of funding that, if paid on an ongoing basis, is projected to cover normal cost each year and to amortize any unfunded actuarial liabilities (or funding excess) over a period not to exceed thirty years. The City had its first OPEB actuarial valuation performed for the fiscal year beginning October 1, 2007 as required by GASB. The City's annual OPEB cost for the current year is as follows:

Annual required contribution Interest on OPEB obligation Adjustment to ARC	\$	2,294,853 127,082 (115,187)
Annual OPEB cost (expense) end of year Net estimated employer contributions	,	2,306,748 1,421,514
Increase in net OPEB obligation  Net OPEB obligation as of beginning of the year		885,234 2,824,044
Net OPEB obligation (asset) as of end of the year	\$	3,709,278

The City's annual OPEB cost, the percentage of annual OPEB cost contributed to the plan, and the net OPEB asset for 2012 and the two preceding years are as follows:

		Percentage of Annual OPEB	
Fiscal Year Ended	<b>Annual OPEB Cost</b>	<b>Cost Contributed</b>	<b>Net OPEB Obligation</b>
2010	2,130,397	40.4%	1,814,706
2011	2,122,449	52.4%	2,824,044
2012	2,306,748	61.6%	3,709,278

# Funding status and funding progress

The funded status of the City's retiree health care plan, under GASB Statement No. 45, as of September 30, 2012 is as follows:

Actuarial		Actuarial				UAAL
Valuation	Actuarial Value	Accrued Liability	Unfunded AAL		Covered	as a % of
Date	of Assets	(AAL)	(UAAL)	Funded Ratio	Payroll	Payroll
	(a)	(b)	(b-a)	(a/b)		
9/30/2012		\$ 29,395,343	\$ 29,395,343	0%	\$ 62,017,533	47.40%

Under the reporting parameters, the City's retiree health care plan is 0% funded with an estimated actuarial accrued liability exceeding actuarial assets by \$29,395,343 at September 30, 2012.

# **Actuarial methods and assumptions**

The Projected Unit Credit actuarial cost method is used to calculate the GASB ARC for the City's retiree health care plan. Using the plan benefits, the present health premiums, and a set of actuarial assumptions, the anticipated future payments are projected. The projected unit credit method then provides for a systematic funding for these anticipated payments. The yearly ARC is computed to cover the cost of benefits being earned by covered members, as well as to amortize a portion of the unfunded accrued liability.

Projections of health benefits are based on the plan as understood by the City and include the types of benefits in force at the valuation date and the pattern of sharing benefit costs between the City and the City's employees to that point. Actuarial calculations reflect a long-term perspective and employ methods and assumptions that are designed to reduce short-term volatility in actuarial accrued liabilities and the actuarial value of assets. Significant methods and assumptions were as follows:

#### **Acturarial Methods and Assumptions**

Inflation rate 3.0% per annum Investment rate of return 4.5%, net of expenses

Actuarial cost method Projected Unit Credit Cost Method

Amortization method Level as a percentage of employee payroll

Amortization period 30-year open amortization

Salary Growth 3.0% per annum

Healthcare cost trend rate Initial rate of 9.0% declining to an ultimate

rate of 4.5% after 9 years

Actuarial valuations involve estimates of the value of reported amounts and assumptions about the probability of events in the future. Amounts determined regarding the funded status and the annual required contributions of the City's retiree health care plan are subject to continual revision as actual results are compared to past expectations and new estimates are made about the future. The required schedule of funding progress presented as required supplementary information provides multi-year trend information that shows whether the actuarial value of plan assets is increasing or decreasing over time relative to the actuarial accrued liability for benefits.

# CITY OF GRAND PRAIRIE, TEXAS NOTES TO BASIC FINANCIAL STATEMENTS SEPTEMBER 30, 2012

Fiscal Year Ended	Employer Annual Required Contribution	Employer Amount Contributed	nterest on NOO 9) x 4.5%	ARC djustment (9) / (6)	Amortization Factor	OPEB cost (2)+(4)-(5)	_	Change in NOO (7) - (3)	 NOO Balance NOO + (8)
(1)	(2)	(3)	(4)	(5)	(6)	(7)		(8)	(9)
09/30/08	\$ 1,477,994	\$ 990,121	\$ -	\$ -	23.9854	\$ 1,477,994	\$	487,873	\$ 487,873
09/30/09	\$ 1,522,334	\$ 1,467,368	\$ 21,954	\$ 20,340	23.9854	\$ 1,523,948	\$	56,580	\$ 544,453
09/30/10	\$ 2,128,596	\$ 860,144	\$ 24,500	\$ 22,699	23.9854	\$ 2,130,397	\$	1,270,253	\$ 1,814,706
09/30/11	\$ 2,114,805	\$ 1,113,112	\$ 81,662	\$ 74,018	24.5200	\$ 2,122,449	\$	1,009,337	\$ 2,824,044
09/30/12	\$ 2,294,853	\$ 1,421,514	\$ 127,082	\$ 115,187	24.5200	\$ 2,306,748	\$	885,234	\$ 3,709,278

### 8) Environmental Remediation Obligations

The City has recorded a liability and an asset related to environmental remediation in the amount of \$162,888, on the Statement of Net Assets and on the Statement of Activities. The estimates of the liabilities are prepared by the Environmental Professional Group and by the City's Environmental Quality Manager and based on a range of expected outlays, net of expected cost recoveries, if any, for the type and amount of pollution contamination detected. The estimates are reviewed and adjusted periodically for price changes, additional contamination and any other changes detected.

- The City of Grand Prairie is the process of redeveloping Fire Station #1 located at 510-516 West Main Street. The City is responsible for removal of underground storage tanks contaminates found in soil and groundwater.
- The City of Grand Prairie owns land and was responsible for the asbestos abatement and leak petroleum storage tank (LPST) at 100 West Church Street. The asbestos abatement completed in FY2010. LPST closure received from Texas Commission on Environmental Quality (TCEQ) in FY2012.
- The City of Grand Prairie owns the building and is responsible for the asbestos abatement at 317 College Street. The Council Chambers renovation process was completed in June 2012.

Environmental remediation liability activity in fiscal year 2012 was as follows:

Property Description	Beginning Balance 9/30/2011	Additions	Reductions	Ending Balance 9/30/2012	Current Portion	
Fire Station #1 510-516 West Main St 100 Block West Church St Council Chamber - 317 College St	\$ - 9,830 38,000	\$ 199,980 - -	\$ 39,476 7,446 38,000	\$ 160,504 2,384	\$ 160,504 2,384 -	
Total	\$ 47,830	\$ 199,980	\$ 84,922	\$ 162,888	\$ 162,888	

#### 9) Depository Contract

The City operates under a depository contract in accordance with State law.

#### 10) Deferred Revenue

At fiscal year-end five funds reported deferred revenue. In the General Fund and Debt Service Fund, deferred revenue is reported for property tax receivables expected to be collected later than 60-days after the end of the fiscal year. These amounts are \$2,806,942 and \$538,018, respectively. Because the total amount of \$3,344,960 represents earned revenue, they are included as property tax revenue at the government-wide level. Also in the General Fund, pipeline lease deposits of \$911,695 are reported as deferred revenue until the agreement is fulfilled. In the Street Improvement Fund, \$269,013 is reported as deferred revenue in consideration of a future paving assessment. Because these two amounts represent unearned revenue, they are each presented at both the fund level and government-wide level. Deferred Revenue in Other Governmental Funds totals \$2,972,760; of this amount, \$139,175 is recorded in the Park Venue Fund for rental deposits on events to be held in a subsequent fiscal year; \$815,442 is recorded in the Cemetery on deposits held for customers who have scheduled preneed arrangements, \$1,901,077 is recorded in the grant fund on advance funding received from federal and/or state agencies for fulfillment of grant projects that will be completed in a subsequent fiscal year, \$103,366 is recorded in CDBG for revenues received from program specific housing projects that are scheduled to be completed in a subsequent fiscal year, \$1,200 and \$12,500 recorded in PID and CAP lending funds, respectively.

#### 2. STEWARDSHIP, COMPLIANCE AND ACCOUNTABILITY

#### a. Budget Law and Practice

Accounting Standards literature defines three levels of budgetary control which may be employed. These are: (1) appropriated budget, (2) legally authorized nonappropriated budget review and approval process, which is outside the appropriated budget process, and (3) nonbudgeted financial activities, which are not subject to the appropriated budget and the appropriation process or to any legally authorized nonappropriated budget review and approval process, but still are important for sound financial management and oversight.

The City Manager submits annual budgets to the City Council for all budgeted funds in August in accordance with the City Charter. In September, the City Council legally adopted annual fiscal year appropriated budgets for the City's General Fund, Debt Service Fund, Crime Tax Sales Tax Fund, Park Venue Fund, Senior Center Sales Tax Fund, Hotel/Motel Tax Fund, Police Seizure Fund, Municipal Court Fund, and Cable Operation Fund. The expenditures budgeted in each fund may not exceed the budgeted revenues, including beginning fund balance.

The Section 8 budget is presented annually and is based on a combination of historical data and estimated appropriations from the Department of Housing and Urban Development (HUD) Section 8 program.

HUD provides each housing authority an annual baseline for the management of the voucher program (a statistical unit of measure). While this baseline is only a statistical unit of measure, economic factors can affect the financial component of each submitted voucher (unit).

Policy decisions at the federal level, increases in rental subsidies, and the expansion of the number of clients served due to unforeseen circumstances may require a higher voucher subsidy and can affect the financial component of each voucher. Accordingly, expenditures may exceed budget, but only to the extent that this increase will be offset by a like increase in revenues as received from HUD for the management and administration of the Section 8 voucher program. HUD monitors the financial activity and unit activity of the Section 8 program each month through required submissions via the Voucher Management System (VMS).

Annual budgets are adopted on a basis that is consistent with generally accepted accounting principles. That is, revenues are budgeted in the year they are realized, and expenditures are budgeted in the year when goods or services are received. The amounts in Statement of Revenues, Expenditures, and Changes in Fund Balances Budget and Actual for the general fund are reported on a GAAP basis. Encumbered appropriations are carried forward to the next fiscal year and become part of the new-year's appropriations, while unencumbered appropriations lapse at fiscal year-end. Appropriations for certain nonbudgeted special revenue funds and capital projects funds are controlled on a project basis and are carried forward each year until the project is completed or the grant receipts are expended.

Encumbrances and the related appropriations outstanding at the end of a year are carried forward into the next year, and these carried-forward appropriations then become part of the new-year's appropriations. This is because it is not possible to distinguish between current and prior year's appropriations in the City's computer system.

The City's capital projects are planned in an annually updated five-year capital budget which encompasses all capital resources.

#### b. Budgetary Control

Appropriations are approved by the City Council by fund for all budgeted funds. All appropriation amendments are subject to final approval by the City Council.

For day-to-day management purposes, line item budgets are prepared. Revenues are budgeted by type and source. Expenditures are budgeted by function, by organization level, i.e., department, division and program, and by detailed type or character code, i.e., personal services, maintenance and operation, capital outlay, debt service and transfers. Appropriations are budgeted at the fund level. If budget amendments (increase in appropriations) are necessary they must be approved by the City Council. Budget

adjustments (transfers between line items within the fund) are allowed as long as the adjustments do not exceed the total budgeted appropriations for the fund.

#### c. Budget Amendments

During the fiscal year it was necessary to amend the original budget by City Council action. The original budget and amended budget are presented in the Schedules of Revenue, Expenditures, and Changes in Fund Balance – Budget to Actual Comparison for the General and Section 8 Funds.

#### d. Deficit Fund Equity

As of September 30, 2012, the City had no funds with deficit fund equity.

#### 3. DETAILED NOTES ON ALL FUNDS

#### a. Assets

#### 1) Deposits, Investments and Investment Policies

The City invests in United States Treasury notes and United States Agency Securities. These investments are recorded at fair value, which is defined as the amount at which a willing buyer and seller would exchange the security.

The City is required by Government Code Chapter 2256, the Public Funds Investment Act ("Act"), to adopt, implement, and publicize an investment policy. That policy must be written, primarily emphasize safety of principal and liquidity, address investment diversification, yield, and maturity and the quality and capability of investment management, and include a list of the types of authorized investments in which the investing entity's funds may be invested, and the maximum allowable stated maturity of any individual investment owned by the entity.

The City Council has adopted Investment Policies ("Policies") which are in accordance with the laws of the State of Texas, where applicable. The Policies identify authorized investments and investment terms, collateral requirements, safekeeping requirements for collateral and investments and certain investment practices.

The Act requires an annual audit of investment practices. Audit procedures in this area conducted as part of the audit of the basic financial statements disclosed that in the areas of investment practices, management reports and establish appropriate polices. Authorized investments include obligations of the United States or its agencies and instrumentalities (except for mortgage pass-through securities), repurchase agreements, municipal securities, public funds investment pools, SEC

regulated money market mutual funds and collateralized or insured certificates of deposit. The City adheres to the requirements of the Act. Additionally, investment practices of the City are in accordance with local polices.

The investment policies require that repurchase agreements be made pursuant to a master agreement, the collateral is a U. S. Treasury bill, note or bond; the security is held in safekeeping by the City's custodial agent; and the investment is transacted "delivery vs. payment" so that the City's interest in the underlying security is perfected. The City does not invest in reverse repurchase agreements. No City monies were invested in repurchase agreements at September 30, 2012.

The City's investments are stated at fair value, using the following methods and assumptions as of September 30, 2012:

- 1) Fair value is based on quoted market prices as of the valuation date.
- 2) The portfolio did not hold investments in any of the following:
  - (a) Items required to be reported at amortized cost, except investments in TexPool, and TexStar,
  - (b) Items in external pools that are not SEC-registered,
  - (c) Items subject to involuntary participation in an external pool,
  - (d) Items associated with a fund other than the fund to which the income is assigned.
- 3) Any unrealized gain/loss resulting from the valuation is recognized in the respective fund that participates in the City's investment pool.
- 4) The gain/loss resulting from valuation is reported within the revenue account "investment income" on the Statement of Revenues, Expenditures and Changes in Fund Balances for the Governmental Funds, and the Statement of Revenues, Expenses and Changes in Net Assets for the Proprietary Funds.

The City invested \$82,193,132 in TexPool as of September 30, 2012. The Texas State of Comptroller of Public Accounts exercises oversight responsibility over TexPool, the Texas Local Government Investment Pool. Oversight includes the ability to significantly influence operations, designation of management and accountability for fiscal matters. Additionally, the State Comptroller has established an advisory board composed of both Participants in TexPool and other persons who do not have a business relationship with TexPool. The Advisory Board members review the investment policy and management fee structure. Finally, TexPool is rated AAA by Standard & Poors. As a requirement to maintain the rating weekly portfolio, information must be submitted to Standard & Poors, as well as the office of the Comptroller of Public Accounts for review.

TexPool uses amortized cost rather than fair value to report net assets to compute share prices. Accordingly, the fair value of the position in TexPool is the same as the value of TexPool shares.

The City invested \$12,828,652 in TexSTAR as of September 30, 2012. J.P. Morgan Investment Management, Inc. (JPMIM) and First Southwest Asset Management, Inc. (FSAM) serve as co-administrators for TexSTAR under an agreement with the TexSTAR board. JPMIM provides investment management services, and FSAM provides participant services and marketing. Custodial, transfer agency, fund accounting and depository services are provided by JP Morgan Chase Bank, NA and or its subsidiary J.P. Morgan Investor Services Co. Finally, TexSTAR is rated AAAm by Standard and Poor's.

TexSTAR uses amortized cost rather than fair value to report net assets to compute share prices. Accordingly, the fair value of the position in TexSTAR is the same as the value of TexSTAR shares.

The City's policy is to hold investments until maturity or until fair values equal or exceed cost.

Interest rate risk. In accordance with its investment policy, the City manages its exposure to declines in fair values by limiting the weighted average maturity of its investments portfolio to less than twelve months.

Credit risk. State law limits investments in commercial paper if the commercial paper is rated not less than A-1 or P-1 or an equivalent rating by at least two nationally recognized credit rating agencies or one nationally recognized credit rating agency and is fully secured by an irrevocable letter of credit issued by a bank organized and existing under the laws of the United States or any state. The City's policy does not allow investments in commercial paper.

Concentration of credit risk. Investments shall be diversified to reduce the risk of loss resulting from over-concentration of investments in a specific maturity, a specific issue, or a specific class of securities.

The asset mix of the City's portfolio is expressed in terms of maximum commitment so as to allow flexibility to take advantage of market conditions.

The asset mix requirements are as follows:

1.	U.S. Treasury Bills and Notes	% Maximum 100
	U.S. Agency or Instrumentality Obligations (each type)	25 (a)
3.	Repurchase Agreements	20
4.	Municipal Securities (total)	40
5.	Municipal Securities (out-of-state)	20
6.	Certificates of Deposit (per institution)	20
7.	Money Market Mutual Fund	50 (b)
8.	Public Funds Investment Pool	50

# CITY OF GRAND PRAIRIE, TEXAS NOTES TO BASIC FINANCIAL STATEMENTS SEPTEMBER 30, 2012

- (a) Total agency investments limited to no more than 100% of the total portfolio.
- (b) State law allows up to 80% of monthly average fund balance, excluding bond proceeds. The City limits its exposure to 50% to reduce risk.

In addition, the City may invest in callable securities but shall limit the total amount to no more than 50% of the portfolio.

The City's carrying amount of cash, cash equivalents and investments as of September 30, 2012 as reflected in the primary government's financial statements, are:

	Unrestricted		Restricted		Total	
Cash Pooled Investments		\$ 1,160,249		\$ 215,896		1,376,145
Cash and cash equivalents Investments	86,088,817 114,565,439		8,932,967 7,667,679			95,021,784 122,233,118
Total pooled investments		200,654,256	1	6,600,646		217,254,902
Total	\$	201,814,505	\$ 1	6,816,542	\$ 2	218,631,047

Chapter 2257 Collateral for Public Funds of the Government Code requires that all deposits in financial institutions be fully collateralized by U.S. Government obligations or its agencies and instrumentalities or direct obligations of Texas or its agencies and instrumentalities that have a market value of not less than the principal amount of the deposits. On November 9, 2010, the FDIC issued a Final Rule implementing Section 343 of the Dodd-Frank Wall Street Reform and Consumer protection Act that provides for unlimited insurance coverage of noninterest-bearing transaction accounts. Beginning December 31, 2010, through December 31, 2012, all noninterest-bearing transaction accounts are fully insured, regardless of the balance of the account at all FDIC-insured institutions. The unlimited insurance coverage is available to all depositors; including consumers, businesses, and government entities at all FDIC banks including the City's depository Wells Fargo Bank, N.A. All of the City of Grand Prairie deposits are covered by Section 343 of the Dodd Frank Act, making the City's requirement for collateral at the FDIC not necessary until December 31, 2012. Due to Wells Fargo Bank, N.A. contractual obligation to the City, the collateral value held at the Federal Reserve Bank in the City's name at year end was \$2,034,370.

The City's cash equivalents of \$95,021,784 were also covered by collateral held by the City's agent in the City's name.

As of September 30, 2012, the City had the following investments:

	Fair Value	Weighted Average Maturity (Days)	Credit Risk
Federal Farm Credit Bank	\$ 44,046,756	616	AAA
Federal Home Loan Bank	45,147,944	575	AAA
Federal Home Loan Mortgage Corp.	26,030,600	707	AAA
Federal National Mortgage Assoc.	7,007,818	665	AAA
TexPool	82,193,132	1	AAAm
TexStar	12,828,652	1	AAAm
Total	\$ 217,254,902	*351	

<sup>\*</sup>Portfolio Weighted Average Maturity

Maturities of the City's investments at September 30, 2012 were as follows:

Cash equivalents	\$ 95,021,784
Under 30 days	-
30 days to 60 days	-
61 days to 90 days	2,006,740
91 days to 1 year	20,059,112
After 1 year	100,167,266
Total	\$ 217,254,902

The City did not invest in any securities different from the categories mentioned above during the 2011-2012 fiscal year.

At September 30, 2012, the carrying amount of the Sports Corporation's deposits included in cash and cash equivalents was \$250,107 while the bank balance of the Sports Corporation's deposits was \$255,096. The bank balance was entirely covered by collateral held by the Sports Corporation's agent in the Sports Corporation's name.

As of September 30, 2012, the Corporation had the following investments:

	Fair Value	Weighted Average Maturity (Days)	Credit Risk
TexPool U.S. Governmental Obligations	\$ 8,185,431 6,009,955	1 803	AAAm AAA
Total	\$ 14,195,386	340	

Portfolio Weighted Average Maturity

The Sports Corporation is authorized to invest in obligations of the U. S. or its agencies and instrumentalities, certain repurchase agreements, municipal securities with a rating of at least A, collateralized or insured certificates of deposit, and SEC-registered, no-load money market mutual funds comprised of securities allowed under the Public Funds Investments Act and public funds investment pools. At year-end, all

investments of the Sports Corporation were held by the Sports Corporation's agent in the Sports Corporation's name. The fair value of investments owned at September 30, 2012 was \$8,185,431 in the Public Funds Investment Pool (TexPool) and \$6,009,955 in U.S agency instrumentalities.

The bank balance of HFC at December 31, 2011, including restricted cash, totaled \$638,703 all of which was covered by FDIC insurance and collateral held by the depository institution in HFC's name. HFC's unrestricted cash and cash equivalents had a balance of \$587,477. Restricted cash of \$51,226 "tenant security deposits" represents cash held on deposit by HFC for insurance proceeds received for damages to federally funded assets. The liability is recorded until final disposition of the proceeds is requested by HUD. Other assets include temporary investments of 145,514, reserves of \$112,595, and bonds held by a trustee of \$1,002,703 as a debt service reserve.

#### 2) <u>Capital Assets</u>

Capital assets balances and transactions for the year ended September 30, 2012 are summarized below for governmental activities:

	Balance October 1, 2011	Additions/ Completions	Disposals/ Reclasses	Balance September 30, 2012
Non-depreciable capital assets: Land Construction in progress	\$ 34,262,571 37,359,555	\$ 1,724,427 38,406,033	\$ (162,613) (23,943,699)	\$ 35,824,385 51,821,889
Total non-depreciable capital assets	71,622,126	40,130,460	(24,106,312)	87,646,274
Depreciable capital assets: Buildings Equipment Infrastructure	177,388,793 81,011,292 491,336,681	2,596,339 4,910,012 19,948,542	(33,988) (3,711,997) (344,352)	179,951,144 82,209,307 510,940,871
Total depreciable capital assets	749,736,766	27,454,893	(4,090,337)	773,101,322
Less accumulated depreciation for: Buildings Equipment Infrastructure	(35,796,696) (41,412,140) (191,858,177)	(5,583,852) (5,867,828) (24,838,732)	27,469 2,801,264 293,733	(41,353,079) (44,478,704) (216,403,176)
Total accumulated depreciation	(269,067,013)	(36,290,412)	3,122,466	(302,234,959)
Total depreciable capital assets, net	480,669,753	(8,835,519)	(967,871)	470,866,363
Governmental activities capital assets, net	\$ 552,291,879	\$ 31,294,941	\$ (25,074,183)	\$ 558,512,637

Additions include developers contribution \$809,186.

Capital asset balances for business-type activities for the year ended September 30, 2012 are summarized below:

	Balance October 1, 2011		Additions/ Completions		Disposals/ Reclasses		s	Balance eptember 30, 2012
Non-depreciable capital assets: Land Construction in progress	\$	4,113,384 8,807,010	\$	43,322 9,015,994	\$	(5,463,090)	\$	4,156,706 12,359,914
Total non-depreciable capital assets		12,920,394		9,059,316		(5,463,090)		16,516,620
Depreciable capital assets: Buildings Equipment Infrastructure		10,987,546 24,608,339 309,492,998		446,905 1,548,937 5,126,898		- (147,475) (294,999)		11,434,451 26,009,801 314,324,897
Total depreciable capital assets		345,088,883		7,122,740		(442,474)		351,769,149
Less accumulated depreciation for: Buildings Equipment Infrastructure		(5,108,467) (13,367,610) (131,992,871)		(442,652) (1,498,903) (12,105,763)		- 147,475 132,519		(5,551,119) (14,719,038) (143,966,115)
Total accumulated depreciation		(150,468,948)		(14,047,318)		279,994		(164,236,272)
Total depreciable capital assets, net		194,619,935		(6,924,578)		(162,480)		187,532,877
Governmental activities capital assets, net	\$	207,540,329	\$	2,134,738	\$	(5,625,570)	\$	204,049,497

# Depreciation expense was charged to governmental and business-type activities as follows:

Support services	\$ 2,746,167	Water and wastewater	\$	11,899,267
Public safety services	5,254,958			
Recreation and leisure services	6,071,005			
Development services	22,172,385	Other business-type		2,148,051
Capital assets held by the government's				
internal service funds are charged to the				
various functions based on their usage				
of assets	45,897			
			<u></u>	
Total governmental	\$ 36,290,412	Total business-type	\$	14,047,318

# A summary of changes in capital assets of the Sports Corporation is as follows:

	Balance October 1, 2011	Additions/ Completions		Disposals/ Reclasses		Balance September 30, 2012	
Equipment Less accumulated depreciation	\$ 310,078 (310,078)	\$		\$	<u>-</u>	\$	310,078 (310,078)
Total	\$ 	\$		\$		\$	

A summary of changes in capital assets of the Housing Finance Corporation is as follows:

	Balance January 1, 2011		dditions/	isposals/ eclasses	Balance December 31, 2011		
Non-depreciable capital assets: Land	\$	1,612,851	\$ 	\$ 	\$	1,612,851	
Total non-depreciable capital assets		1,612,851	 	 		1,612,851	
Depreciable capital assets: Buildings Less accumulated depreciation		19,982,040 (5,803,190)	 374,976 (889,409)	 (508,166) 508,166		19,848,850 (6,184,433)	
Total depreciable capital assets, net		14,178,850	 (514,433)			13,664,417	
Housing Finance Corporation assets, net	\$	15,791,701	\$ (514,433)	\$ 	\$	15,277,268	

#### b. Liabilities

#### 1) Retirement Plan

Plan Description - The City provides pension benefits for all of its full-time employees through a non-traditional, joint contributory, hybrid defined benefit plan in the statewide Texas Municipal Retirement System (TMRS), one of 847 administered by TMRS, an agent multiple-employer public employee retirement system. TMRS issues a publicly-available annual financial report that may be obtained by writing to TMRS, P.O. Box 149153, Austin, Texas 78714-9153.

Benefits depend upon the sum of the employee's contributions to the plan, with interest, and the City-financed monetary credits, with interest. At the date the plan began, the City granted monetary credits for service rendered before the plan began of a theoretical amount equal to two times what would have been contributed by the employee, with interest, prior to establishment of the plan. Monetary credits for service since the plan began are a percent (100%, 150% or 200%) of the employee's accumulated contributions. In addition, the City can grant, as often as annually, another type of monetary credit referred to as an updated service credit (a theoretical amount) which, when added to the employee's accumulated contributions and the monetary credits for service since the plan began, would be the total monetary credits and employee contributions accumulated with interest if the current employee contribution rate and City matching percent had always been in existence and if the employee's salary had always been the average of his salary in the last three years that are one year before the effective date. At retirement, the benefit is calculated as if the sum of the employee's accumulated contributions with interest and the employerfinanced monetary credits with interest were used to purchase an annuity.

The plan provisions are adopted by the governing body of the City, within the options available in the state statutes governing TMRS and within the actuarial constraints also in the statutes.

Plan provisions for the City were as follows (as of 4/19/2007\*):

Deposit rate 7%
Matching ratio (city/employee) 2 to 1
A member is vested after 5 years

Members can retire at certain ages, based on their years of service with the City. The Service Retirement Eligibilities for the city are: 5 years of service/age 60, 25 years of service any age.

Contributions - Under the state law governing TMRS, the actuary annually determines the City contribution rate. For the December 31, 2011 valuation, the TMRS Board determined that the Projected Unit Credit (PUC) funding method should be used, which facilitates advanced funding for future updated service credits and annuity increases that are adopted on an annually repeating basis. In addition, the Board also adopted a change in the amortization period from a 25-year "open" to a 25-year "closed" period. The projected unit credit method is used for determining the City contribution rate. Both the employees and the City make contributions monthly. Since the City needs to know its contribution rate in advance for budgetary purposes, there is a one-year delay between the actuarial valuation that serves as the basis for the rate and the calendar year when the rate goes into effect (i.e., December 31, 2011, valuation is effective for rates beginning January 1, 2012).

The funded status as of December 31, 2011, the most recent actuarial valuation date, and two preceding years is presented below:

Actuarial Valuation Date	December 31, 2011		Dec	ember 31, 2010	December 31, 2009		
Actuarial Value of Assets Actuarial Accrued Liability (AAL) Funded Ratio	\$	323,972,818 385,345,197 84.1%	\$	299,459,271 365,426,666 81.9%	\$	195,807,917 283,654,428 69.0%	
Unfunded AAL (UAAL) Annual Covered Payroll UAAL as a percentage of Covered Payroll Net Pension Obligation (NPO) at the Beginning of the period	\$	61,372,379 64,693,060 94.9%	\$	65,967,395 65,426,278 100.8%	\$ \$	87,846,511 66,030,734 133.0%	
Annual Pension Cost Annual Required Contribution (ARC) Contribution Made	\$	11,720,530 11,720,530	\$	10,466,084 10,466,084	\$	9,792,823 9,792,823	
NPO at the End of the Period	\$		\$	-	\$	-	

## <u>Actuarial Assumptions</u> – The City also uses the following assumptions:

	December 31, 2011	December 31, 2010	December 31, 2009
Actuarial Valuation Date			
Actuarial Cost Method	Projected Unit Credit	Projected Unit Credit	Projected Unit Credit
Amortization Method	Level of Percent	Level of Percent	Level of Percent
	of Payroll	of Payroll	of Payroll
Remaining Amortization Period	26.1 Years/Closed	27.1 Years/Closed	28 Years/Closed
Amortization Period for new	30 Years	30 Years	30 Years
Gains/Losses			
Asset Valuation Method	10-year Smoothed	10-year Smoothed	10-year Smoothed
	Market	Market	Market
Investment Rate of Return	7.0%	7.0%	7.5%
Projected Salary Increases	Service	Service	Service
Inflation	3.0%	3.0%	3.0%
Cost-of-Living Adjustments	2.1% (3.0% CPI)	2.1% (3.0% CPI)	2.1% (3.0% CPI)

Note: The TMRS Board of Trustees has adopted a 10-year smoothing method with a 25% corridor to determine the System's actuarial value of assets (AVA). This "smoothing method" is intended to help reduce the volatility of the contribution rates from one year to the next.

The City also participates in the cost sharing multiple-employer defined benefit group-term life insurance plan operated by the TMRS known as the Supplemental Death Benefits Fund (SDBF). The City elected, by ordinance, to provide group-term life insurance coverage to both current and retired employees. The City may terminate coverage under and discontinue participation in the SDBF by adopting an ordinance before November 1 of any year to be effective the following January 1.

The death benefit for active employees provides a lump-sum payment approximately equal to the employee's annual salary (calculated based on the employee's actual earnings, for the 12-month period preceding the month of death); retired employees are insured for \$7,500; this coverage is an "other post-employment benefit," or OPEB.

Supplemental Death Benefits Fund	Plan Year 2011	Plan Year 2012
Active employees	Yes	Yes
Retirees	Yes	Yes

The City contributes to the SDBF at a contractually required rate as determined by an annual actuarial valuation. The rate is equal to the cost of providing one-year term life insurance. The funding policy for the SDBF program is to assure that adequate resources are available to meet all death benefit payments for the upcoming year; the intent is not to pre-fund retiree term life insurance during employees' entire careers.

The City's contributions to the TMRS SDBF for the years ended 2012, 2011, and 2010 were \$19,803, \$20,495 and \$19,608, respectively, which equaled the required contributions each year.

# Schedule of Contribution Rates: RETIREE-only portion of the rate

Plan/ Calendar Year	Annual Required Contribution (Rate)	Actual Contribution Made (Rate)	Percentage of ARC Contributed
2009	0.03%	0.03%	100%
2010	0.03%	0.03%	100%
2011	0.03%	0.03%	100%

The City of Grand Prairie is one of 847 municipalities having their benefit plan administered by TMRS. Each of the 847 municipalities has an annual actuarial valuation performed. All assumptions for the December 31, 2011 valuations are contained in the 2011 TMRS Comprehensive Annual Financial Report, a copy of which may be obtained by writing to P.O. Box 149153, Austin, Texas 78714-9153.

# 2) Long-Term Debt

Below is a summary of the changes in long-term debt of the City's primary government and component unit:

		Balance October 1, 2011		Borrowings or Increase		Payments or Decrease	S	Balance eptember 30, 2012	_	Oue Within One Year
Governmental Activities	•	04 000 000	ф	27 400 000	ф	(27,022,041)	•	00.070.450	ф	7 500 175
General obligation bonds	\$	91,693,399	\$	27,400,000	\$	(27,022,941)	\$	92,070,458	\$	7,532,175
Certificates of obligation bonds		94,652,457		8,975,000		(23,747,457)		79,880,000		5,145,000
Sales tax revenue bonds		26,300,000		-		(1,010,000)		25,290,000		1,235,000
Sales tax venue revenue bonds		20,390,000		-		(5,485,000)		14,905,000		2,425,000
Sales tax venue certificates of obligation		46,225,000		-		(5,330,000)		40,895,000		2,600,000
Issuance premiums/discounts, net		536,595		2,664,794		(220,469)		2,980,920		-
Deferred loss on refunding		(544,731)		(771,900)		89,125		(1,227,506)		<del>.</del>
Compensated absences		13,154,156		5,392,507		(5,038,433)		13,508,230		4,883,568
Other post employment benefits		2,824,044		885,234		-		3,709,278		-
Environmental remediation liability		47,830		199,980		(84,922)		162,888		162,888
Total governmental activities		295,278,750		44,745,615		(67,850,097)		272,174,268		23,983,631
Business-Type Activities General obligation bonds Certificates of obligation bonds Water and wastewater revenue bonds Issuance premiums/discounts, net Deferred loss on refunding		4,936,601 3,402,540 62,375,000 98,871 (154,466)		1,170,000 - 11,020,000 578,203		(3,772,058) (1,462,540) (11,470,000) (40,708) 12,872		2,334,543 1,940,000 61,925,000 636,366 (141,594)		197,825 120,000 3,845,000
Closure and post closure liability		5,317,993		298,245		-		5,616,238		-
Compensated absences		380,014		514,791		(496,454)		398,351		380,417
Total business-type activities		76,356,553		13,581,239		(17,228,888)		72,708,904		4,543,242
Total primary government	\$	371,635,303	\$	58,326,854	\$	(85,078,985)	\$	344,883,172	\$	28,526,873
Component Unit Activities										
Housing Finance Corporation:	•					(25.251)	_			10.150
Notes payable	\$	3,427,248	\$	45,552	\$	(37,251)	\$	3,435,549	\$	48,158
Line of Credit		163,656		-		(24,844)		138,812		138,812
Revenue bonds		8,630,000		-		(140,000)		8,490,000		150,000
Subordinate Revenue bonds		4,550,000						4,550,000		-
Total component units	\$	16,770,904	\$	45,552	\$	(202,095)	\$	16,614,361	\$	336,970

The General Fund is typically used to liquidate the net other post-employment benefit obligation.

On November 16, 2010, the City renewed its \$7.5 million line of credit; \$5 million general obligation line of credit and \$2.5 million water and wastewater system line of credit with Bank of America, Texas for a three-year term. As of September 30, 2012, there were no outstanding draws on the line of credits.

## a) Governmental Activities Long-Term Debt

Long-term debt in the governmental type activities column of the government-wide financial statements consists of general obligation bonds, including refunding, sales tax revenue bonds,

certificates of obligation bonds, a line of credit, and accrued compensated absence. The certificates of obligation bonds include bonds issued in 2010 for Tax Increment Financing Zones No. 2 project.

#### (i) General Obligation Debt

General obligation bonds and certificates of obligation provide funds for the acquisition and construction of major capital equipment and facilities. General obligation bonds are direct obligations issued on a pledge of the general taxing power for the payment of the debt obligations of the City. General obligation bonds and certificates of obligation require the City to compute, at the time other taxes are levied, the rate of tax required to provide (in each year bonds are outstanding) a fund to pay interest and principal at maturity.

On November 22, 2011 the City issued \$30,115,000 in General Obligation Refunding and Improvement Bonds, Series 2011A, of which \$530,000 was for public safety and street improvements and \$29,585,000 was for a current refunding of prior issues. The City also issued \$7,430,000 in Combination Tax and Revenue Certificates of Obligation, Series 2011A for fire, street, and other City structure improvements.

#### (ii) Bond Refunding

The refunding bonds mentioned above and approximately \$8,782,008 of cash on hand were utilized to facilitate both a current refunding and an advance refunding of \$39,740,000 of prior issued debt. As a result, the refunded bonds are considered to be defeased and the liability was removed from the City's financial records in fiscal year 2012. The reacquisition price exceeded the net carrying amount of the old debt by \$771,901. This amount is being netted against the new debt and amortized over the remaining life of the refunding debt. This advanced refunding was undertaken to reduce total debt service payments over the next eighteen years by approximately \$14,793,312 and to obtain an economic gain of \$3,566,273.

## (iii) Defeased Debt Outstanding

At September 30, 2012. certain outstanding debt of the city is considered to be defeased. The following table details such outstanding defeased debt:

Type of Obligation		feased Debt utstanding
General Obligation Bonds Certificates of Obligation General Obligation Refunding Bonds	\$	1,095,000 3,475,000 2,000,000
	\$	6,570,000

# Governmental type long-term debt is summarized as follows:

	Interest Rate %	Year of Issue	Year of Maturity	Original Amount	Amount Outstanding
General obligation bonds:	riato /o	10000	Matany	74110411	Outotariumg
Series 2002	4.5-5.0	2002	2022	6,550,000	\$ -
Series 2002-A	3.9-4.875	2002	2022	9,900,000	-
Series 2004	2.0-4.50	2004	2024	4,855,000	-
Series 2004-A	2.0-4.75	2004	2024	6,170,000	
Series 2005 Refunding	2.75-4.50	2005	2025	14,260,000	7,360,000
Series 2005-A	3.75-4.25	2005	2025	2,215,000	525,000
Series 2006 Series 2006-A	3.9-5.0 4.125-4.375	2006 2006	2026 2027	3,300,000 4,000,000	2,625,000 3,320,000
Series 2007	4.0-4.50	2007	2027	33,098,000	27,940,458
Series 2008	4.0-5.50	2009	2029	8,985,000	8,120,000
Series 2010	2.0-4.25	2010	2030	5,480,000	5,065,000
Series 2011	2.0-5.3	2011	2031	11,550,000	9,970,000
Series 2011A	2.0-5.0	2011	2025	27,145,000	27,145,000
Total general obligation bonds					92,070,458
Certificates of obligation bonds: Tax and revenue bonds:					
Series 2002-C	3.85-4.75	2002	2022	2,650,000	-
Series 2004	2.5-4.45	2004	2024	2,894,000	-
Series 2004-B	2.0-4.75	2004	2024	8,280,000	-
Series 2005	2.75-4.50	2005	2025	2,935,000	1,050,000
Series 2006	4.0-5.50	2006	2026	8,291,250	5,875,000
Series 2006-A	4.125-4.375	2006	2027	11,947,500	10,100,000
Series 2007	4.0-4.50	2007	2027	6,610,000	5,400,000
Series 2008A Series 2010	4.0-5.50	2009	2029	13,185,000	11,240,000
Series 2010 Series 2011	2.0-4.25 2.0-5.3	2010 2011	2030 2031	590,000 6,305,000	550,000 6,080,000
Series 2011A	2.0-4.0	2011	2031	7,430,000	7,430,000
Total tax and revenue bonds	2.0 1.0	2011	2001	7,100,000	47,725,000
Tax and tax increment bonds					
Series 2001	3 month LIBOR +.31%	2000	2022	17,900,000	12,215,000
Series 2002B	4.5-5.0	2001	2020	2,800,000	12,210,000
Series 2004B	2.0-4.75	2004	2024	1,170,000	
Series 2005A	2.75-4.50	2005	2020	710,000	320,000
Series 2006	4.0-5.50	2006	2020	1,575,000	1,075,000
Series 2006-A	4.125-4.375	2006	2020	2,498,470	1,685,000
Series 2006-A	4.125-4.375	2006	2020	1,468,000	1,010,000
Series 2006-A	4.125-4.375	2006	2020	1,546,030	-
Series 2007	4.0-4.50	2007	2017	1,235,000	675,000
Series 2008A	4.0-5.50	2008	2021	10,550,000	8,405,000
Series 2008A Series 2010	4.0-5.50	2008 2010	2019 2020	1,500,000	1,110,000
Series 2010	2.0-4.25 2.0-5.3	2010	2020	1,355,000 655,000	1,110,000 585,000
Series 2011	2.0-5.3	2011	2020	2,725,000	2,445,000
Series 2011A	2.0-5.0	2011	2025	1,545,000	1,520,000
Total tax and tax increment bonds					32,155,000
Parks & recreation bonds					
Series 2004	2.5-4.45	2004	2024	484,000	
Series 2004B	2.0-4.75	2004	2024	5,915,000	
Series 2008A	4.0-5.50	2008	2029	1,425,000	-
Total parks & recreation					-
Sales Tax Venue CO's					
Series 2007A Crime Control	12 month LIBOR * 62.075 + .75	2007	2017	5,000,000	3,705,000
Series 2008 Crime Control	6 month LIBOR * 62.075+ 1.07	2008	2024	54,800,000	37,190,000
Total sales tax venue bonds					40,895,000
Total certificate of obligation bonds					120,775,000
Sales tax revenue bonds: Series 2001	4.125-5.125	2001	2027	11 OFF 000	1 010 000
Series 2001 Series 2001A	4.125-5.125	2001	2027	11,055,000 8,500,000	1,810,000 510,000
Series 2002	4.0-5.0	2002	2027	5,000,000	3,655,000
Series 2005	3.5-4.25	2005	2026	6,705,000	6,345,000
Serier 2009	3.77	2009	2027	13,390,000	12,970,000
Total sales tax revenue bonds				-,,	25,290,000
Sales Tax Venue Bonds					
Series 2007 Taxable Baseball	12 month LIBOR +.61%	2007	2019	16,850,000	5,980,000
	12 month LIBOR * 62.075 + .75	2007	2019	3,000,000	2,420,000
Series 2008 Senior Center	6 month LIBOR * 62.075+ 1.28	2008	2024	16,850,000	6,505,000
Total sales tax venue bonds					14,905,000
Premiums/discounts, net	N/A	N/A	N/A	N/A	2,980,920
Deferred loss on refunding	N/A	N/A	N/A	N/A	(1,227,506)
Compensated absences	N/A	N/A	N/A	N/A	13,508,230
Other Post Employment Benefit	N/A	N/A	N/A	N/A	3,709,278
Environmental remediation liability	N/A	N/A	N/A	N/A	162,888
Total governmental long-term debt					\$ 272,174,268

The changes in governmental type long-term debt is summarized below:

	Balance October 1, 2011	Borrowings or Increase	Payments or Decrease	Balance September 30, 2012	Due Within One Year
General obligation bonds:					
Series 2002 Series 2002-A	\$ 4,360,000 6,475,000	\$ -	\$ (4,360,000) (6,475,000)	\$ -	\$ -
Series 2004	3,525,000	-	(3,525,000)	-	-
Series 2004-A	3,900,000	-	(3,900,000)	-	-
Series 2005 Refunding	10,530,000	-	(3,170,000)	7,360,000	1,075,000
Series 2005-A	1,715,000	-	(1,190,000)	525,000	100,000
Series 2006	2,750,000	-	(125,000)	2,625,000	130,000
Series 2006-A Series 2007	3,470,000 29,723,399		(150,000) (1,782,941)	3,320,000 27,940,458	155,000 1,867,175
Series 2008	8,420,000	-	(300,000)	8,120,000	315,000
Series 2010	5,275,000	-	(210,000)	5,065,000	215,000
Series 2011	11,550,000	-	(1,580,000)	9,970,000	1,655,000
Series 2011A		27,400,000	(255,000)	27,145,000	2,020,000
Total general obligation bonds	91,693,399	27,400,000	(27,022,941)	92,070,458	7,532,175
Certificates of obligation bonds: Tax and revenue bonds:	4 220 200		(4.000.000)		
Series 2002-C Series 2004	1,230,000 1,744,723		(1,230,000) (1,744,723)	-	
Series 2004-B	5,275,000	_	(5,275,000)	_	_
Series 2005	1,905,000	-	(855,000)	1,050,000	105,000
Series 2006	6,465,000	-	(590,000)	5,875,000	295,000
Series 2006-A	10,511,000	-	(411,000)	10,100,000	431,000
Series 2007	5,655,000	-	(255,000)	5,400,000	265,000
Series 2008A Series 2010	11,915,000 570,000		(675,000) (20,000)	11,240,000 550,000	520,000 20,000
Series 2011	6,305,000	-	(225,000)	6,080,000	225,000
Series 2011A	-	7,430,000	-	7,430,000	305,000
	51,575,723	7,430,000	(11,280,723)	47,725,000	2,166,000
Tax and tax increment bonds:					
Series 2001	13,035,000	_	(820,000)	12,215,000	880,000
Series 2002-B	1,705,000	-	(1,705,000)		-
Series 2004B	740,000	-	(740,000)	-	-
Series 2005-A	470,000	-	(150,000)	320,000	45,000
Series 2006	1,170,000	-	(95,000)	1,075,000	95,000
Series 2006-A Series 2006-A	1,859,000 1,110,000	-	(174,000) (100,000)	1,685,000 1,010,000	184,000 105,000
Series 2006-A Series 2006-A	1,160,000	-	(1,160,000)	1,010,000	105,000
Series 2007	795,000	-	(120,000)	675,000	125,000
Series 2008A	9,150,000	-	(745,000)	8,405,000	775,000
Series 2008A	1,245,000	-	(135,000)	1,110,000	140,000
Series 2010	1,235,000	-	(125,000)	1,110,000	125,000
Series 2011 Series 2011	655,000 2,725,000	-	(70,000) (280,000)	585,000 2,445,000	65,000 285,000
Series 2011A	2,725,000	1,545,000	(25,000)	1,520,000	155,000
	37,054,000	1,545,000	(6,444,000)	32,155,000	2,979,000
Parks & recreation bonds: Series 2004	352,734		(352,734)		
Series 2004B	4,335,000	_	(4,335,000)	_	_
Series 2008A	1,335,000	-	(1,335,000)	-	-
	6,022,734		(6,022,734)		
Total certificate of obligation bonds	94,652,457	8,975,000	(23,747,457)	79,880,000	5,145,000
Sales tax revenue bonds:					
Series 2001	2,180,000	-	(370,000)	1,810,000	390,000
Series 2001-A Series 2002	510,000 3,820,000		(165,000)	510,000 3,655,000	175,000
Series 2005	6,400,000	-	(55,000)	6,345,000	190,000
Series 2009	13,390,000	-	(420,000)	12,970,000	480,000
Total sales tax revenue bonds	26,300,000		(1,010,000)	25,290,000	1,235,000
Sales tax venue revenue bonds:					
Series 2007	8,800,000	_	(2,820,000)	5,980,000	1,660,000
Series 2007	2,715,000	-	(295,000)	2,420,000	310,000
Series 2007A certificate of obligation bonds	4,365,000	-	(660,000)	3,705,000	685,000
Series 2008	8,875,000	-	(2,370,000)	6,505,000	455,000
Series 2008 certificate of obligation bonds	41,860,000		(4,670,000)	37,190,000	1,915,000
Total sales tax venue bonds	66,615,000		(10,815,000)	55,800,000	5,025,000
Premiums/discounts, net	536,595	2,664,794	(220,469)	2,980,920	-
Deferred loss on refunding	(544,731)	(771,901)	89,126	(1,227,506)	
Compensated absences:	13,154,156	5,392,507	(5,038,433)	13,508,230	4,883,568
Other post employment benefits Environmental remediation liability	2,824,044 47,830	885,234 199,980	(84,922)	3,709,278 162,888	162,888
·					
Total	\$ 295,278,750	\$ 44,745,614	\$ (67,850,096)	\$ 272,174,268	\$ 23,983,631

The aggregate debt service payments through final year of maturity for the City's governmental general obligation bonds, certificates of obligation bonds, and sale tax revenue bonds are as follows:

Fiscal	cal General Obligation Bonds			Cert	ificates	of Obligation Be	onds			TIF Ce	ertifica	ites of Obligation	Bond	s			
Year	Principal I			Interest Total		Principal Interest				Total	Principal			Interest		Total	
							 _								_		
2013	\$	7,532,175	\$	3,689,321	\$	11,221,496	\$ 2,166,000	\$	2,005,392	\$	4,171,392	\$	2,979,000	\$	2,564,209	\$	5,543,209
2014		7,375,848		3,420,104		10,795,952	2,256,000		1,922,019		4,178,019		3,109,000		2,349,520		5,458,520
2015		7,378,800		3,125,436		10,504,236	2,361,000		1,835,539		4,196,539		3,264,000		2,118,103		5,382,103
2016		7,486,753		2,823,333		10,310,086	2,446,000		1,746,368		4,192,368		3,424,000		1,869,927		5,293,927
2017		7,758,743		2,511,695		10,270,438	2,431,000		1,654,129		4,085,129		3,604,000		1,603,422		5,207,422
2018		7,680,734		2,180,046		9,860,780	2,456,000		1,559,202		4,015,202		3,644,000		1,319,034		4,963,034
2019		7,697,405		1,862,070		9,559,475	2,566,000		1,458,263		4,024,263		3,839,000		1,017,911		4,856,911
2020		6,745,000		1,558,770		8,303,770	2,673,000		1,349,409		4,022,409		3,862,000		700,155		4,562,155
2021		6,240,000		1,275,095		7,515,095	3,060,000		1,228,034		4,288,034		2,795,000		391,394		3,186,394
2022		5,770,000		1,032,979		6,802,979	3,205,000		1,092,702		4,297,702		1,635,000		122,625		1,757,625
2023		4,670,000		820,806		5,490,806	3,120,000		953,094		4,073,094		-		-		-
2024		4,240,000		629,006		4,869,006	3,265,000		810,144		4,075,144		-		-		-
2025		3,200,000		465,956		3,665,956	3,420,000		658,028		4,078,028		-		-		-
2026		2,790,000		329,645		3,119,645	3,525,000		498,382		4,023,382		-		-		-
2027		2,650,000		202,568		2,852,568	3,095,000		345,309		3,440,309		-		-		-
2028		1,265,000		108,993		1,373,993	1,800,000		229,590		2,029,590		-		-		-
2029		1,110,000		49,463		1,159,463	1,890,000		138,512		2,028,512		-		-		-
2030		430,000		12,025		442,025	990,000		68,725		1,058,725		-		-		-
2031		50,000		1,325		51,325	1,000,000		23,087		1,023,087		-		-		-
	\$	92,070,458	\$	26,098,636	\$	118,169,094	\$ 47,725,000	\$	19,575,928	\$	67,300,928	\$	32,155,000	\$	14,056,300	\$	46,211,300

Fiscal	Venu	e Sale	s Tax Revenue	Bonds	3	Park Ver	n <u>ue S</u>	ales Tax Revent	ue Bor	nds	Total					
Year	Principal		Interest		Total	Principal		Interest		Total	Principal		Interest		Total	
2013	\$ 5,025,000	\$	1,296,278	\$	6,321,278	\$ 1,235,000	\$	1,004,216	\$	2,239,216	\$ 18,937,175	\$	10,559,416	\$	29,496,591	
2014	5,515,000		1,755,790		7,270,790	1,360,000		951,644		2,311,644	19,615,848		10,399,077		30,014,925	
2015	6,035,000		1,535,742		7,570,742	1,425,000		894,948		2,319,948	20,463,800		9,509,768		29,973,568	
2016	5,360,000		1,303,315		6,663,315	1,480,000		837,357		2,317,357	20,196,753		8,580,300		28,777,053	
2017	5,125,000		1,104,768		6,229,768	1,550,000		778,976		2,328,976	20,468,743		7,652,990		28,121,733	
2018	5,625,000		935,230		6,560,230	1,615,000		716,984		2,331,984	21,020,734		6,710,496		27,731,230	
2019	6,190,000		754,505		6,944,505	1,680,000		652,218		2,332,218	21,972,405		5,744,967		27,717,372	
2020	6,130,000		559,094		6,689,094	1,745,000		584,659		2,329,659	21,155,000		4,752,087		25,907,087	
2021	5,550,000		362,321		5,912,321	1,830,000		509,995		2,339,995	19,475,000		3,766,839		23,241,839	
2022	5,245,000		158,894		5,403,894	1,920,000		431,074		2,351,074	17,775,000		2,838,274		20,613,274	
2023	-		-		-	2,005,000		351,518		2,356,518	9,795,000		2,125,418		11,920,418	
2024	-		-		-	2,100,000		264,804		2,364,804	9,605,000		1,703,954		11,308,954	
2025	-		-		-	2,195,000		174,203		2,369,203	8,815,000		1,298,187		10,113,187	
2026	-		-		-	2,215,000		84,435		2,299,435	8,530,000		912,462		9,442,462	
2027	-		-		-	935,000		19,685		954,685	6,680,000		567,562		7,247,562	
2028	-		-		-	-		-		-	3,065,000		338,583		3,403,583	
2029	-		-		-	-		-		-	3,000,000		187,975		3,187,975	
2030	-		-		-	-		-		-	1,420,000		80,750		1,500,750	
2031	-		-		-	-		-		-	1,050,000		24,412		1,074,412	
	\$ 55,800,000	\$	9,765,937	\$	65,565,937	\$ 25,290,000	\$	8,256,716	\$	33,546,716	\$ 253,040,458	\$	77,753,517	\$	330,793,975	

#### b) Business Type Activities Long-Term Debt

Long-term debt in the business-type activities column of the government-wide financial statements consists of general obligation refunding bonds, water and wastewater system revenue bonds, certificates of obligation bonds, a line of credit, accrued compensated absence, closure and post closure liability.

Debt is issued to fund improvements for the following activities: the water and wastewater system, the solid waste system, the golf courses and the airport.

The long-term debt for the business-type activities is summarized as follows:

	Interest Rate %	Year of Issue	Year of Maturity	Original Amount	Amount Outstanding
Water and wastewater					
Revenue bonds:					
Series 2004	2.5-4.45	2004	2024	7,110,000	\$ -
Series 2004-A	2.0-4.75	2004	2024	5,615,000	-
Series 2005	2.75-4.50	2005	2025	5,725,000	4,220,000
Series 2005-A	3.5-4.25	2005	2025	10,230,000	7,450,000
Series 2006	4.0-5.5	2006	2026	4,840,000	3,915,000
Series 2006-A	4.25-4.375	2006	2027	6,625,000	5,500,000
Series 2007	4.0-4.50	2007	2027	15,845,000	12,890,000
Series 2008	3.5-5.50	2009	2029	4,940,000	4,460,000
Series 2010	0.0-2.587	2010	2030	4,995,000	4,620,000
Series 2011	2.0-4.25	2011	2031	8,940,000	7,850,000
Series 2011A	2.0-5.0	2011	2031	11,020,000	11,020,000
Total revenue bonds					61,925,000
Premiums/discounts, net					530,343
Deferred loss on refunding					(141,594)
Compensated absences					221,704
Total water and wastewater long-term debt					62,535,453
Solid waste					
Closure and post closure liability	N/A	N/A	N/A	N/A	5,616,238
Compensated absences	N/A	N/A	N/A	N/A	78,986
Total solid waste long-term debt					5,695,224
Municipal airport					
General obligation bonds:					
Series 1998B	3.25-4.9	1998	2012	1,238,648	-
Certificates of obligation bonds:					
Series 2004A	2.25-5.0	2004	2024	2,120,000	1,810,000
Compensated absences	N/A	N/A	N/A	N/A	36,800
Total municipal airport long-term debt					1,846,800
Municipal golf					
General obligation bonds:					
Series 2002	4.5-5.0	2002	2022	835,000	-
Series 2004A	2.0-4.75	2004	2024	3,510,000	
Series 2007	4.0-4.50	2007	2019	1,482,000	1,254,543
Series 2011A	2.0-5.0	2011	2025	1,170,000	1,080,000
Total general obligation bonds					2,334,543
Certificate of obligation bonds:					
Series 2004	2.50-4.45	2004	2024	717,000	-
Series 2004B	2.0-4.75	2004	2024	1,215,000	
Series 2006	4.0-5.50	2006	2026	153,750	130,000
Total certificate of obligation bonds					130,000
Premiums/discounts, net	N/A	N/A	N/A	N/A	106,023
Compensated absences	N/A	N/A	N/A	N/A	44,005
Total municipal golf long-term debt					2,614,571
Storm Water Compensated absences					16,856
•					
Total business-type activities' long-term debt					\$ 72,708,904

The changes in long-term debt for business type activities are summarized as follows:

	Balance October 1, 2011	Borrowings or Increase	Payments or Decrease	Balance September 30, 2012	Due Within One Year
Water and wastewater	'				
Revenue bonds:					
Series 2004	\$ 4,215,000	\$ -	\$ (4,215,000)	\$ -	\$ -
Series 2004-A	4,095,000	-	(4,095,000)	-	-
Series 2005	4,460,000	-	(240,000)	4,220,000	250,000
Series 2005-A	7,880,000	-	(430,000)	7,450,000	445,000
Series 2006	4,105,000	-	(190,000)	3,915,000	200,000
Series 2006-A	5,745,000	-	(245,000)	5,500,000	255,000
Series 2007	13,500,000	_	(610,000)	12,890,000	635,000
Series 2008	4,625,000	_	(165,000)	4,460,000	175,000
Series 2010	4,810,000	_	(190,000)	4,620,000	195,000
Series 2011	8,940,000		(1,090,000)	7,850,000	1,110,000
Series 2011A	-	11,020,000	(1,090,000)	11,020,000	580,000
Total revenue bonds	62,375,000	11,020,000	(11,470,000)	61,925,000	3,845,000
Premiums/discount. net	93,206	469,744	(32,607)	530,343	-,-,-,
Deferred loss on refunding	(154,466)	.00,	12,872	(141,594)	_
Compensated absences	218,202	296,006	(292,504)	221,704	221,704
Compensated absences	210,202	290,000	(292,304)	221,704	221,704
Total water and wastewater long-term debt	62,531,942	11,785,750	(11,782,239)	62,535,453	4,066,704
Solid waste	5 0 4 7 0 0 0	202.245		5.040.000	
Closure and post closure liability	5,317,993	298,245	-	5,616,238	
Compensated absences	72,720	124,433	(118,167)	78,986	78,986
Total solid waste long-term debt	5,390,713	422,678	(118,167)	5,695,224	78,986
Municipal airport					
General obligation bonds:					
Series 1998-B	65,000	-	(65,000)	-	-
Certificates of Obligation					
Series 2004A	1,855,000	-	(45,000)	1,810,000	115,000
Compensated absences	36,299	21,002	(20,501)	36,800	18,866
Total municipal airport long-term debt	1,956,299	21,002	(130,501)	1,846,800	133,866
Municipal golf					
General obligation bonds:					
Series 2002	835,000	-	(835,000)	-	-
Series 2004A	2,660,000	-	(2,660,000)	-	-
Series 2007	1,376,601	-	(122,058)	1,254,543	127,825
Series 2011A	-	1,170,000	(90,000)	1,080,000	70,000
Total general obligation bonds Certificate of obligation bonds:	4,871,601	1,170,000	(3,707,058)	2,334,543	197,825
Series 2004	522,540	-	(522,540)		-
Series 2004B	890,000	-	(890,000)		-
Series 2006	135,000	-	(5,000)	130,000	5,000
Total certificate of obligation bonds	1,547,540	-	(1,417,540)	130,000	5,000
Premiums/discount, net Compensated absences	5,665 39,270	108,459 46,860	(8,101) (42,125)	106,023 44,005	44,005
Total municipal golf long-term debt	6,464,076	1,325,319	(5,174,824)	2,614,571	246,830
rotai municipai gon long-term debt	0,404,076	1,325,319	(5,174,624)	2,014,5/1	240,830
Storm water	40 500	26.400	(00.457)	46.050	40.000
Compensated absences	13,523	26,490 \$ 13,581,239	(23,157)	16,856	\$ 4,543,242
Total business-type activities' long-term debt	\$ 76,356,553	φ 13,361,∠39	\$ (17,228,888)	\$ 72,708,904	ψ 4,043,242

## (i) Water and Wastewater System Debt

On November 22, 2011 the City issued \$11,020,000 in Water and Wastewater system Refunding and Improvement Bonds, Series 2011A, of which \$3,630,000 was for the City's combined water and wastewater system and \$7,390,000 was for a current refunding of prior issues.

The refunding bonds mentioned above were used to refund \$7,590,000 of prior issued debt. As a result, the refunded bonds were defeased and the liability was removed from the City's financial records in fiscal year 2012. This current refunding was undertaken to reduce total debt service payments over the next thirteen years by approximately \$580,656 and to obtain an economic gain of \$541,384.

## Defeased Debt Outstanding

At September 30, 2012, all of the previously defeased debt has been paid off.

Water and wastewater system long-term debt consists of general obligation refunding bonds, and revenue bonds, which are all being repaid with water and wastewater system revenues.

Although not required by state laws, City Council in the past has chosen to have the electorate vote to authorize revenue bond issuance. During the fiscal year ended September 30, 2005, the City issued the remaining authorized water and wastewater system revenue bonds. At this time the city plans to issue non-voted authorized revenue bonds in the future.

The following covenants are included in each of the various water and wastewater system revenue bond indenture ordinances:

- Net revenues (defined as gross revenues less expenses of operation and maintenance) are pledged for the payment of bond principal and interest.
- Additional water and wastewater system revenue bonds cannot be issued unless the "net earnings" (defined as gross revenues after deducting the expenses of operation and maintenance, excluding depreciation and certain other items specified in the ordinances) of the system for 12 consecutive months out of the 15 months prior to the date of such bonds is equal to at least 1.25 times the average annual requirements for the payment of principal and interest on the then outstanding bonds and any additional bonds then proposed to be issued.
- All revenues derived from the operations must be kept separate from other funds of the City.

• The amount required to meet interest and principal payments falling due on or before the next maturity dates of the bonds is to be paid into the water and wastewater system interest and redemption account during each year.

At September 30, 2012, the City was in compliance with these covenants.

Debt service to maturity on the City's outstanding water and wastewater system bond debt is summarized as follows:

Water and Wastewater System Revenue Bonds:

Fiscal Year	 Principal	 Interest	 Total
2013	\$ 3,845,000	\$ 2,326,883	\$ 6,171,883
2014	3,950,000	2,204,398	6,154,398
2015	4,000,000	2,074,627	6,074,627
2016	3,785,000	1,940,131	5,725,131
2017	4,010,000	1,802,525	5,812,525
2018	4,180,000	1,648,026	5,828,026
2019	4,355,000	1,480,713	5,835,713
2020	4,250,000	1,308,634	5,558,634
2021	4,435,000	1,131,633	5,566,633
2022	4,625,000	943,917	5,568,917
2023	4,290,000	759,759	5,049,759
2024	4,340,000	585,992	4,925,992
2025	3,805,000	416,237	4,221,237
2026	2,800,000	274,731	3,074,731
2027	2,525,000	160,448	2,685,448
2028	915,000	87,755	1,002,755
2029	955,000	49,534	1,004,534
2030	585,000	20,404	605,404
2031	275,000	5,500	280,500
Total	\$ 61,925,000	\$ 19,221,847	\$ 81,146,847

Water and Wastewater System Debt Service Coverage

According to the terms of the ordinance which authorized the sale of Water and Wastewater Revenue Bonds, the Water and Wastewater system will produce net revenues each year in an amount reasonably estimated to be not less than 1.25 times the average annual principal and interest requirements of the outstanding bonds. At September 30, 2012, compliance with this requirement can be demonstrated as follows:

Revenue (1)	\$ 58,701,075
Operating expense (excluding depreciation): Water purchased Sewage disposal contract Other	10,951,192 11,581,458 17,835,299
Total expense (2)	40,367,949
Available for debt service	\$ 18,333,126
Average annual principal and interest requirements, all water and wastewater revenue bonds at September 30, 2012	\$ 4,270,887
Coverage of average annual requirements based on September 30, 2012 revenue available for debt service	4.29

- (1) Includes operating revenues plus investment income and impact fees
- (2) Excludes depreciation expense.

#### (ii) Municipal Golf Course Long-Term Debt

Municipal Golf Course long-term debt consists of general obligation refunding bonds issued in 2004 and 2007, certificates of obligation bonds issued in 1993, 1998, 2004, 2006 and 2007 used to finance the construction of the Tangle Ridge Golf Course, improvements to other municipal golf courses and accrued compensated absences. The long-term debt are currently being repaid from the Debt Service Fund.

Debt service to maturity of outstanding bonds are summarized as follows:

#### General Obligation Bonds:

Fiscal Year	Principal	Interest		Total
2013	\$ 197,825	\$	93,370	\$ 291,195
2014	239,152		86,817	325,969
2015	251,200		79,014	330,214
2016	263,248		70,827	334,075
2017	276,257		62,192	338,449
2018	284,266		52,823	337,089
2019	297,595		34,680	332,275
2020	95,000		18,895	113,895
2021	100,000		14,520	114,520
2022	105,000		10,760	115,760
2023	110,000		6,800	116,800
2024	115,000		2,300	117,300
Total	\$ 2,334,543	\$	532,998	\$ 2,867,541

## Certificate of Obligation Bonds:

Fiscal Year	F	Principal	Interest	 Total
		_	_	
2013	\$	5,000	\$ 5,538	\$ 10,538
2014		5,000	5,262	10,262
2015		5,000	5,025	10,025
2016		10,000	4,725	14,725
2017		10,000	4,325	14,325
2018		10,000	3,919	13,919
2019		10,000	3,500	13,500
2020		10,000	3,075	13,075
2021		10,000	2,650	12,650
2022		10,000	2,219	12,219
2023		10,000	1,781	11,781
2024		10,000	1,344	11,344
2025		10,000	900	10,900
2026		15,000	337	15,337
Total	\$	130,000	\$ 44,600	\$ 174,600

#### (iii) Municipal Airport Long-Term Debt

Municipal Airport Fund long-term debt consists 1998 general obligation refunding bonds, 2004 Certificates of Obligations and accrued compensated absences. The long-term debt is being repaid solely from airport revenues.

Debt service to maturity on outstanding bonds is summarized as follows:

## Certificate of Obligation Bonds:

Fiscal Year	Principal			Interest	Total		
2013	\$	115,000	\$	83,035	\$	198,035	
2014		120,000		78,260		198,260	
2015		125,000		72,973		197,973	
2016		130,000		67,072		197,072	
2017		140,000		60,660		200,660	
2018		145,000		53,891		198,891	
2019		150,000		46,979		196,979	
2020		160,000		39,710		199,710	
2021		170,000		31,830		201,830	
2022		175,000		23,375		198,375	
2023		185,000		14,375		199,375	
2024		195,000		4,875		199,875	
Total	\$	1,810,000	\$	577,035	\$	2,387,035	

## (c) Grand Prairie Housing Finance Corporation Long-Term Debt

The GPHFC has a general obligation note payable to a bank which was used to construct the Cotton Creek and Willow Tree Learning Center. The note bears a rate of 6.25% and is payable in equal monthly installments of \$15,576 through June 10, 2020.

In December, 2003, the HFC issued Independent Senior Living Center Revenue Bonds for \$13,890,000 to finance the construction and operations of its planned Senior Living Center facility. The bonds bear interest rates from 7.5% to 7.75% and are payable semi-annually with interest only through July 1, 2010. The bonds are non-recourse liabilities collateralized solely by the land and construction in progress, less the accrued interest.

A summary of long-term debt activity during the fiscal year ended December 31, 2011 follows:

	Beginning Balance	Addi	itions	 Deletions	Ending Balance	 Due Within One Year
Note payable Line of Credit	\$ 2,339,585 163,656	\$	-	\$ (37,251) (24,844)	\$ 2,302,334 138,812	\$ 48,158 138,812
Revenue bonds	8,630,000		-	(140,000)	8,490,000	150,000
Subordinate bonds	4,550,000		-	-	4,550,000	-
Developer loan	 1,087,663	45	5,552		 1,133,215	 
Total	\$ 16,770,904	\$ 45	5,552	\$ (202,095)	\$ 16,614,361	\$ 336,970

Effective July 1, 2010 the bonds of the Senior Living Center were reissued in two series: \$8,630,000 in Priority Lien Revenue Bonds and \$4,550,000 in Subordinate Lien Revenue Bonds.

Future maturities of the debt are as follows:

Fiscal Year Ending		Note F	ayabl	e	Revenue Bonds					
December 31	_	Principal		Interest		Principal		Interest		
2012 2013	\$	48,158 51,522	\$	154,331 150,966	\$	150,000 160,000	\$	651,744 640.306		
2014 2015		54,836 58.363		147,652 144.125		175,000 190.000		628,119 614,619		
2016 2017-2021		62,118 2,027,337		144,123 140,371 422,272		200,000		600,181		
2022-2026		2,027,337		422,212		1,855,000		2,158,181		
2027-2031 2032-2034						2,715,000 1,775,000		1,298,513 210,025		
Total	\$	2,302,334	\$	1,159,717	\$	8,490,000	\$	9,542,591		

The Subordinate Lien Revenue Bonds are not scheduled above as their payments are contingent upon cash flow and payment amounts and periods are uncertain.

#### <u>Conduit Debt – Mortgage Revenue Bonds</u>

The HFC issues Single Family and Multi-Family Mortgage Revenue Bonds. The proceeds of the bonds are placed in trust to be used for the origination of qualifying single- or multi-family mortgages or to refund, at any time, bonds previously issued by HFC. The bonds are to be paid only from the funds placed in trust, and these funds can be used only for purposes specified in the bond indenture. HFC is liable to the bondholders only to the extent of the related revenues and assets pledged under the indenture. Therefore, these transactions are accounted for as conduit debt, and the principal amount of the bonds outstanding and assets held by the trustee are not reflected on the face of the financial statements.

At December 31, 2011, outstanding conduit debt was as follows:

Bond Series	Original Issue Amount	Outstanding Amount
2001 Single-Family Mortgage Revenue Bonds 2004B Single-Family Mortgage Revenue & Refunding Bonds 2003 Re-Offering Senior Living Center Priority 2003 Re-Offering Senior Living Center Subordinate	\$ 14,160,000 7,500,000 8,630,000 4,550,000	\$ - 2,395,086 8,490,000 4,550,000
	Total	\$ 15,435,086

#### 3) Closure and Post Closure Liability

State and federal laws and regulations require the City to place a final cover on its landfill site when it stops accepting waste and to perform certain maintenance and monitoring functions at the site for 30 years after closure. Although closure and post closure care costs will be paid only near or after the date that the landfills stop accepting waste, the City reports a portion of these closure and post closure care costs as an operating expense in each period based on landfill capacity used as of each balance sheet date. The City follows the provisions of GASB Statement No. 18 Accounting for Municipal Solid Waste Landfill Closure and Post closure Care Costs. Accordingly, the City has recorded a closure and post closure care liability of \$5,616,238 in the Solid Waste Fund. The total liability represents the cumulative amount reported to date based on the use of 35.99% of the estimated capacity of the landfill.

The City will recognize the remaining estimated cost of closure and post closure care of \$9,608,854 as the remaining estimated capacity is filled. The City expects to close the landfill in year 2063. Actual cost may be higher or lower due to inflation, changes in technology or changes in regulations.

#### c. Fund Equity, Net Assets, and Fund Balance

## 1) Fund Equity

A fund's equity is generally the difference between its assets and liabilities.

## 2) Net Assets: Invested in Capital Assets, Net of Related Debt

This component of net assets is reported in the proprietary fund financial statements and in the government-wide financial statements and represents the difference between capital assets less both the accumulated depreciation and the outstanding balance of debt, excluding unspent proceeds, that is directly attributable to the acquisition, construction or improvement of these capital assets.

#### 3) Net Assets: Restricted

This component of net assets reports liquid assets which have third-party (statutory, bond covenant or granting agency) limitations on their use.

#### 4) Net Assets: Unrestricted

This component of net assets is reported in the proprietary fund financial statements and in the government-wide financial statements and represents the difference between assets and liabilities that is not reported in Net Assets Invested in Capital Assets, Net of Related Debt or Net Assets restricted for specific purposes.

#### 5) Fund Balance Disclosure

In accordance with Governmental Accounting Standards Board 54, Fund Balance Reporting and Governmental Fund Type Definitions, an accounting distinction is made between the portions of fund equity that are spendable and non-spendable. These are broken up into five categories:

- Non-spendable includes amounts that are not in a spendable form or are required to be maintained intact, for example Inventory or permanent funds.
- Restricted includes amounts that can be spent only for specific purposes either constitutionally or through enabling legislation (e.g., grants and child safety fees).
- Committed includes amounts that can be used only for the specific purposes pursuant to constraints imposed by the City Council Ordinance action. The action to commit funds must occur prior to fiscal year-end, to report such commitments in the balance sheet of the respective period, even though the amount may be determined subsequent to fiscal year-end.
- Assigned comprises amounts intended to be used by the government for specific purposes. The City Council has delegated responsibility to assign fund balances to the City Manager or his designee. Intent can be expressed by the governing body or

by an official or body to which the governing body delegates the authority. In governmental funds, other than the general fund, assigned fund balance represents the amount that is not restricted or committed. This indicates that resources in other governmental funds are, at a minimum, intended to be used for the purpose of that fund.

 Unassigned – the residual classification of the general fund and includes all amounts not contained in other classifications. Unassigned amounts are technically available for any purpose.

The City of Grand Prairie shall approve all commitments by the City Council Ordinance formal action. The action to commit funds must occur prior to fiscal year-end, to report such commitments in the balance sheet of the respective period, even though the amount may be determined subsequent to fiscal year-end. A commitment can only be modified or removed by the same formal action.

When it is appropriate for fund balance to be assigned, the City of Grand Prairie delegates the responsibility to assign funds to the City Manager or his/her designee. Assignments may occur subsequent to fiscal year-end.

When multiple categories of fund balance are available for expenditure, the City will start with the most restricted category and spend those funds first before moving down to the next category with available funds.

The City of Grand Prairie will utilize funds in the following spending order:

- Restricted
- Committed
- Assigned
- Unassigned

A schedule of City fund balances is provided in the following page.

	General Fund	Section 8	Street Improvements	Debt Service	Non Major Capital Projects Funds	Non Major Special Revenue Funds	Total
FUND BALANCES:							
Nonspendable:							
Pre-paids	\$ 1,035	\$ -	\$ -	\$ -	\$ -	\$ 98,473	\$ 99,508
Spendable:							
Restricted for:							
Section 8	-	4,244,724	-	-	-	-	4,244,724
Street Improvements	-	-	18,569,139	-	-	-	18,569,139
Debt Service	-	-	-	7,578,472	-	-	7,578,472
Fire Capital	-	-	-	-	3,982,785		3,982,785
Park Venue	-	-	-	-	-	7,536,617	7,536,617
Senior Center	-	-	-	-	-	1,142,216 1,266,828	1,142,216 1,266,828
Hotel Motel Police seizure	-	-		-		996,166	996,166
Tax Increment Financing	_		_			5,093,763	5,093,763
Lake/Parks	_	-	_	-	_	2,899,744	2,899,744
Baseball stadium	-	-	-	-	-	1,178,204	1,178,204
Streets	-	-	-	-	-	2,795,223	2,795,223
Crime fund operations	-	-	-	-	-	2,258,085	2,258,085
Cemetery	-	-	-	-	-	557,174	557,174
Grants	-	-	-	-	-	5,632,775	5,632,775
Other purposes	-	-	-	-	-	928,594	928,594
Other Special Revenue	-	-	-	-	-	2,434,961	2,434,961
Public Improvement Districts Total Restricted		4.044.704	40.500.400	7,570,470		1,130,610	1,130,610
		4,244,724	18,569,139	7,578,472	3,982,785	35,850,960	70,226,080
Committed to:							
Municipal Facilities	-	-	-	-	1,799,054	-	1,799,054
CAP Lending	-	-	-	-	8,328,351	-	8,328,351
Drainage Capital	-	-	-	-	7,032,700	-	7,032,700
Other Capital projects	-	-	-	-	8,202,923	-	8,202,923
Pool Investment	524,836	-	-	-	-	-	524,836
Cemetery	-	-	-	-	-	960,202	960,202
Economic Development						79,161	79,161
Total Committed	524,836				25,363,028	1,039,363	26,927,227
Assigned to:							
Encumbrances	214,449	-	-	-	-	-	214,449
Home Match Cash Fund	279,599	-	-	-	-	-	279,599
Employee Welfare	32,742	-	-	-	-	-	32,742
Library Memorials	17,934	-	-	-	-	-	17,934
At Risk Youths	34,720	-	-	-	-	-	34,720
Impact Grand Prairie Anti Drug Program	53 12,924	-	-	-	-	-	53 12,924
Greg Hunter Scholarship	49,220	-	-		-	-	49,220
Police Memorials	6,984		_			_	6,984
Shattered Dreams	2,756	_	_	_	_	_	2,756
State Training (Police)	15,191	-	_	_	_	_	15,191
Animal Shelter Contributions	257,677	-	-	-		-	257,677
Parks Education Foundation	1,450	-	-	-	-	-	1,450
Westchester Park	12,740	-	-	-	-	-	12,740
Uptown Trust	99,613	-	-	-	-	-	99,613
First Offender Program	19,026	-	-	-	-	-	19,026
Kirby Creek Accessibility Garden	51,480	-	-	-	-	-	51,480
Take a Load Off Facility	199,043	-	-	-	-	-	199,043
US Marshals Service Agreement	89,043	-	-	-	-	-	89,043
Baseball Repair & Maintenance	40,000	-	-	-	-	-	40,000
Other projects	12,533				-		12,533
Total Assigned	1,449,177						1,449,177
Unassigned	25,938,708	-	-	-	-	-	25,938,708
Total fund balances:	\$ 27,913,756	\$ 4,244,724	\$ 18,569,139	\$ 7,578,472	\$ 29,345,813	\$ 36,988,796	\$ 124,640,700

#### d. Interfund Transactions

The composition of interfund balances as of September 30, 2012, is as follows:

## 1) Interfund Receivables/Payables

Outstanding balances between funds result mainly from the time lag between the dates that

- (1) interfund goods and services are provided or reimbursable expenditures occur,
- (2) transactions are recorded in the accounting system, and (3) payments between funds are made

	Due from Other Funds		Due to ner Funds
General Fund	\$ 200,000	\$	-
CDBG Fund	-		100,000
Equipment Services Fund	 -		100,000
	\$ 200,000	\$	200,000

The General Fund receivable represents cash provided to Other Special Revenue Funds for temporary funding of reimbursement – basis grants.

## 2) Interfund Transfers

The following is a summary of interfund transfers which were made for normal operations of the city:

	Transfers In								
_									Nonmajor
	(	General				Street	Debt	G	overnmental
		Fund	Sec	tion 8	lmi	provements	Service		Funds
Transfers out:									
General Fund	\$	-	\$	_	\$	-	\$ 4,790,337	\$	11,783,385
Section 8		_		_		-	50,000		_
Street Improvements		_		_		-	-		3,348,836
Debt Service		_		_		-	-		_
Nonmajor									
Governmental Funds		1,917,373		_		9,213,852	2,161,266		4,737,798
Internal Service Funds		-		_		-	-		-
Water/wastewater		_		_		-	-		2,560,366
Nonmajor									
Enterprise Funds		-		-		-	-		5,052,214
•			-						
Total	\$	1,917,373	\$		\$	9,213,852	\$ 7,001,603	\$	27,482,599
_					Т	ransfers In			
						0 " '			
		Water		nicipal		Solid	Municipal		<b>.</b>
<b>-</b> , ,	VV	astewater		Golf		Waste	Airport		Total
Transfers out:	Φ.		Φ.		Φ.		•	Φ.	40 570 700
General Fund	\$	-	\$	-	\$	-	\$ -	\$	16,573,722
Section 8		-		-		-	-		50,000
Street Improvements		-		-		-	-		3,348,836
Debt Service		-	3	68,054		-	-		368,054
Nonmajor		40.000	4.0						00 400 000
Governmental Funds Internal Service Funds		16,000	4,0	60,633		-	-		22,106,922
Internal Service Funds									
		-		-		-	-		2 560 266
Water/wastewater		-		-		-	-		2,560,366
Water/wastewater Nonmajor		-		-		-	-		
Water/wastewater		- -		- -		- -	- -		2,560,366 5,052,214

Transfers are used to (1) move revenues from the fund with collection authorization to the debt service fund as debt service principal and interest payments become due, (2) move restricted amounts from borrowings to the debt service fund to establish mandatory reserve accounts, (3) move unrestricted revenues to finance various programs that the government must account for in other funds in accordance with budgetary authorizations, including amounts provided as subsidies or matching funds for various grant programs, and (4) move capital assets from one fund to another.

#### 3) Cost Reimbursements

The cost of the City's central general and administrative services is allocated to the designated special revenue and enterprise funds. These costs are reported as interfund services provided and used rather than interfund transactions, and are treated as revenue in the General Fund and expense in the other funds. Interfund services provided and used are "arms-length" transactions between departments or funds that would be treated as revenues, expenditures or expenses if they were with an external organization. The distinguishing aspect of interfund services provided and used are that each department or fund both gives and receives consideration.

Total reimbursement for "indirect cost" to the General Fund is considered general and administrative revenue. Amounts from other funds are included in general and administrative expenses. Significant cost reimbursements made during the year were as follows:

Fund	 Amount
Water and Wastewater Funds	\$ 2,979,458
Solid Waste Funds	319,626
Section 8 Housing Grant Fund	158,918
Storm Water Funds	71,044
Airport Fund	53,818
Other Nonmajor Governmental Funds	 358,390
Total to General Fund	\$ 3,941,254

#### 4) Franchise Fees

The City's enterprises which use the public right-of-way funds pay franchise fees to the General Fund as if they were organizations separate from the City. These fees are not taxes, but are compensation to the City for the use of the City's water lines, sewer lines, etc. These payments, 4% of gross revenues, are reported as interfund services provided and used rather than interfund transactions, and are treated as revenue (reported as franchise fees) in the General Fund and expense in the enterprise funds. Such fees paid during the year were:

Fund	 Amount
Water and Wastewater Funds	\$ 2,193,337
Solid Waste Funds	311,793
Storm Water Funds	 205,033
Total	\$ 2,710,163

#### 5) Payments in Lieu of Property Taxes

Two of the City's enterprise funds, the Water and Wastewater Fund and Solid Waste Fund, make payments in lieu of property taxes to the Street Maintenance Fund, which is included in "Other Governmental Funds", to provide funding for street repairs. The payments are

calculated by applying the City's property tax rate to the net book value of the enterprise funds' fixed assets. Since the calculation methodology is not the same as that applied to similar activities in the private sector in several respects, the payments are recorded as transfers out rather than as an operating expense. Payments made during the year were as follows:

Fund	_	1	Amount
Water and Wastewater Funds Solid Waste Funds	<u> </u>	\$	1,195,941 80,513
Total		\$	1,276,454

#### e. Leases

On September 15, 1995, the Sports Corporation and LSJC entered into a lease agreement. On October 23, 2002, Lone Star, LSJC, and MEC Lone Star, L.P. ("MEC") entered into an asset purchase agreement whereby MEC agreed to purchase substantially all of the racing assets of Lone Star and LSJC. The Master Agreement between the Sports Corporation, Lone Star, and LSJC was terminated. Lone Star and LSJC assigned to MEC all of their rights and obligations under the lease and certain ancillary agreements with the Sports Corporation.

On March 5, 2009, Magna Entertainment Corp (MEC) the parent company of MEC Lone Star Park LP filed for bankruptcy under Chapter 11 federal bankruptcy protection. Subsequently on September 14, 2009 Lone Star filed for bankruptcy protection. Since the bankruptcy filing, Lone Star has been current on all rent payments with the exception of \$5,289 of additional rent that is due the Corporation for September 2009.

On October 23, 2009, an auction for Lone Star was conducted with Global Gaming LSP, LLC (a wholly owned subsidiary of the Chickasaw Nation) winning the auction for \$47 million. On May 13, 2011, Global Gaming obtained their license with the Texas Racing Commission. The sale was completed on May 16, 2011. Under the terms of the purchase agreement Global Gaming has agreed to assume the lease agreement between Lone Star and the Corporation.

The agreement states that upon completion of the project, Global Gaming will lease the facility for a period of 30 years. The lease became effective April 1997 and meets the requirements for accounting as a direct financing lease. The future base rent payments under the lease are as follows:

Year	<u>_</u>	Amount	
2013	9	\$	1,597,200
2014			1,597,200
2015			1,597,200
2016			1,597,200
2017			1,716,990
Thereafter	_		17,838,591
			25,944,381
Less interest	<u> </u>		10,942,106
Net present value		\$	15,002,275

Additional contingent rentals are due monthly based upon 1% of gross revenues from the operation of the track for each month plus an amount equal to the cumulative net retainage from the live races and the simulcast races multiplied by the following percentage:

Cumulative Net Retainages	Percentage
\$0 to less than \$20 million	1%
\$20 million to less than \$40 million	3%
\$40 million to less than \$60 million	5%
\$60 million or more	7%

The lease has been accounted for as a capital lease. However, only the base rent payments are determinable and are included in the lease payments receivable at the net present value of future rent payments. The remaining portion of the Facility is recorded as estimated unguaranteed residual value of the lease. Its fair value is estimated to be approximately equal to the differences between the original cost plus capitalized improvements of the Facility, net of what accumulated depreciation would be, and the fixed lease payments receivable. Therefore, this amount is being amortized over the life of the lease (30 years). Amortization for the year ended September 30, 2012 was \$3,624,884. Additional contingent rentals are recorded as revenue when received.

The capital lease is being amortized using the interest method over the 30-year life of the lease. The Corporation has recorded lease rental and interest for the year ended September 30, 2012 as follows:

Nominal interest on the lease	\$ 1,563,300
Amortization of the lease	 (359,529)
Net interest Contingent rentals received (includes rent for simulcast	1,203,771
facility prior to completion of project)	 223,357
Total lease rental and interest	\$ 1,427,128

#### 4. CONTRACTS, COMMITMENTS AND CONTINGENT LIABILITIES

#### a. Federal Grants

The City participates in a number of state and federally assisted grant programs. These programs are subject to program compliance audits by the grantors or their representatives. Any liability for reimbursement which may arise as the result of these audits is not believed to be material.

#### b. Litigation

The City and Sports Corporation are contingently liable in respect of lawsuits and claims in the ordinary course of operations which, in the opinion of management, will not have material adverse effect on the combined financial statements.

#### c. Water Intake Facility Contract

The City entered into a contract with the Trinity River Authority ("TRA") whereby TRA agreed to sell revenue bonds, and, to construct and operate water treatment, transmission and storage facilities necessary to supply treated water to several area cities. The City has also agreed contractually to pay TRA annually an amount sufficient to pay it's pro rata share of the operation and maintenance expenses of the facilities and related debt service of its bonds. The project is not treated as a joint venture by the City since the project is managed and unilaterally controlled by TRA, the City has no equity interest in the project, and the City is not obligated for the repayment of TRA bonds.

#### d. Water Purchase Contracts

According to the terms of a take-or-pay contract between the City and TRA, the City is entitled to 10.56% of the raw water yield of Lake Joe Pool which yields 15.1 million gallons of water a day. The City is paying for its prorated share of the project over a 50-year amortization period, 10 years from the date the reservoir gates were closed in January 1986. It is estimated that the City's total liability will be approximately \$7,032,000.

A contract with the City of Fort Worth, effective until the year 2031, permits the City to purchase up to 2.5 million gallons of treated water daily.

The City has a 30-year contract with the City of Dallas, which expires in 2042, for the purchase of water. Grand Prairie currently takes up to 33.8 million gallons a day, and pays a fixed demand charge plus a volume charge. The demand charge is based on current maximum demand or the highest demand established during the five preceding years whichever is greater. Thus, even if the City were to stop purchasing water from Dallas, its obligation to pay the demand charge (\$202,785 per million gallons per day) would extend for five years. The maximum may be increased in future years as needed. Grand Prairie has two intake points for City of Dallas water with a contractual right obligating the City of Dallas to meet Grand Prairie's needs. Existing pipelines will provide up to 55 million gallons per day.

#### e. Wastewater Treatment Contract

The City has a 50 year contract with TRA, which will expire in 2023, for wastewater treatment. The City is billed for its prorated share of total wastewater costs, which was 12.72% during fiscal year 2012. The City must pay its prorated share of the debt service related to wastewater treatment facilities until the debt matures whether it contributes to flow or not.

## f. Master and Other Agreements

The City and Texas NextStage, LP ("NextStage") entered into agreements (Development Agreement, Lease Agreements and other ancillary agreements) on January 10, 2001, to design, develop and construct a performance hall (the "Performance Hall"). Construction of the Performance Hall began in July 2000 and was completed in February 2001. Under the agreements, the City purchased the Performance Hall from NextStage for \$15 million with the proceeds from the \$17.9 million TIF tax and tax increment certificate of obligation bond issue in fiscal year 2001. NextStage initially leased the Performance Hall from the City under a 21-year lease. Effective September 18, 2002, Anschutz Texas, L. P. assumed the lease obligations of NextStage and became lessee and operator of the Performance Hall. The lease between the City and Anschutz Texas, L. P. expires January 23, 2023. Monthly lease payments from the lessee of the Performance Hall are used to pay debt service on bonds issued by the City for the purchase of the Performance Hall.

Baseball Stadium Agreements - The Citizens of Grand Prairie approved a 1/8 cent sales tax to build a minor league professional baseball stadium. The City of Grand Prairie (City) and Grand Prairie Professional Baseball, LP (GPPB) entered into an agreement on June 26, 2007 to develop, construct and operate a minor league professional baseball stadium. This was accomplished through the use of development, lease and sublease agreements. Construction began in July, 2007 and was completed in May of 2008.

Ground Lease - The City entered into a lease agreement with the Sports Corporation for the land on which the stadium was built. The lease runs through June 25, 2036 with an annual base rent of \$50,000.

Stadium Sublease-GPPB and the City entered into a sublease agreement for GPPB to operate the baseball stadium facility. GPPB pays monthly rent of \$16,667 of which one-fourth is for lease of land and three-fourths is for lease of improvements. Additional rent is paid annually and due March 31 of each year. The following schedule determines the additional rent level: 0% of adjusted net income between \$0-\$399,999; 25% of adjusted net income between \$400,000-800,000 and 50% of adjusted net income over \$800,000. This lease agreement expires the earlier of May 15, 2028 or termination of underlying lease.

On March 15, 2011, City Council unanimously approved the assignment and transfer for the lease of the baseball stadium from GPPB to ISB, Inc.

#### g. Construction Commitments

The City has several approved outstanding major capital projects as of September 30, 2012. The City's total committed but unexpended expenditures for such authorized capital projects at year-end approximates \$38,294,864. Funding for these contracts will be received through various capital projects funds and enterprise funds.

## 5. SEGMENT INFORMATION FOR ENTERPRISE FUNDS

The City maintains five enterprise funds for water and wastewater, golf, solid waste, airport and storm water utility activities. Segment information for the non-major enterprise fund with outstanding revenue-backed certificates of obligation debt is as follows:

		Municipal Airport
Condensed statement of net assets:		
Current assets Capital assets	\$	2,575,788 9,639,472
Total assets		12,215,260
Current liabilities Long-term liabilities		475,652 1,712,934
Total liabilities		2,188,586
Net assets invested in capital assets, net of related debt		7,829,472
Unrestricted net assets	_	2,197,202
Total net assets	\$	10,026,674
Condensed statement of revenue, expense and changes in net assets:  Sales to customers Intergovernmental revenue Other revenue	\$	1,618,740 346,940 1,082,867
Total operating revenue		3,048,547
Depreciation		472,133
Other operating expenses		2,076,211
Total operating expenses		2,548,344
Interest expense		(89,789)
Total nonoperating revenue (expense)		(89,789)
Income before transfers		410,414
Transfers out		(271,701)
Change in net assets		138,713
Net assets at the beginning of the year Net assets at the end of the year	\$	9,887,961 10,026,674
•	Φ	10,020,074
Condensed statement of cash flows:  Net cash provided (used) by:		
Operating activities	\$	1,092,652
Noncapital financing activities	•	(271,701)
Capital and related financing activities		(1,893,877)
Investing activities		491,649
Beginning cash and cash equivalent balances		1,203,485
Ending cash and cash equivalent balances	\$	622,208

#### **6. SUBSEQUENT EVENTS**

On October 16, 2012 the City Council issued:

- \$495,000 in Water and Wastewater System Revenue Bonds, New Series 2012. The proceeds are to be used for construction and will remain in the Texas Water Development Board Clean Water State Revolving Fund (Tier III) until committed.
- \$87,000 in the Loan Forgiveness Portion of the Water and Wastewater System Revenue Bonds, New Series 2012.

On December 11, 2012 the City Council issued:

• \$8,755,000 in General Obligation Refunding Bonds, Series 2012. The proceeds are to be used to refund General Obligation and Combination Tax and Revenue Certificate of Obligation Bonds.

The City has evaluated all other events or transactions that occurred after September 30, 2012 up through February 28, 2013, the date the financial statements were available to be issued.

## APPENDIX C

FORMS OF BOND COUNSEL'S OPINIONS

(The Bonds, followed by the Certificates)





2200 Ross Avenue, Suite 2800 • Dallas, Texas 75201-2784

Telephone: 214 855 8000 • Facsimile: 214 855 8200

## [Closing Date]

IN REGARD to the authorization and issuance of the "City of Grand Prairie, Texas, General Obligation Refunding and Improvement Bonds, Series 2013," dated April 1, 2013, in the principal amount of \$11,240,000 (the "Bonds"), we have examined into their issuance by the City of Grand Prairie, Texas (the "City") solely to express legal opinions as to the validity of the Bonds, and the exclusion of the interest on the Bonds from gross income for federal income tax purposes, and for no other purpose. We have not been requested to investigate or verify, and we neither expressly nor by implication render herein any opinion concerning, the financial condition or capabilities of the City, the disclosure of any financial or statistical information or data pertaining to the City and used in the sale of the Bonds, or the sufficiency of the security for or the value or marketability of the Bonds.

THE BONDS are issued in fully registered form only and in denominations of \$5,000 or any integral multiple thereof (within a maturity). The Bonds mature on February 15 in each of the years specified in the ordinance adopted by the City Council of the City authorizing the issuance of the Bonds (the "Ordinance"), unless redeemed prior to maturity in accordance with the terms stated on the Bonds. The Bonds accrue interest from the dates, at the rates, and in the manner and interest is payable on the dates, all as provided in the Ordinance.

IN RENDERING THE OPINIONS herein we have examined and rely upon (i) original or certified copies of the proceedings of the City in connection with the issuance of the Bonds, including the Ordinance, (ii) certifications and opinions of officers of the City relating to the expected use and investment of proceeds of the sale of the Bonds and certain other funds of the City and to certain other facts within the knowledge and control of the City, and (iii) such other documentation, including an examination of the Bond executed and delivered initially by the City (which we found to be in due form and properly executed), and such matters of law as we deem relevant to the matters discussed below. In such examinations, we have assumed the authenticity of all documents submitted to us as originals, the conformity to original copies of all documents submitted to us as certified copies and the accuracy of the statements and information contained in such certificates.

BASED ON OUR EXAMINATIONS, IT IS OUR OPINION that, under the applicable laws of the United States of America and the State of Texas in force and effect on the date hereof:

- 1. The Bonds have been duly authorized by the City and, when issued in compliance with the provisions of the Ordinance, are valid, legally binding and enforceable obligations of the City payable from the proceeds of an ad valorem tax levied, within the limitations prescribed by law, upon all taxable property in the City, except to the extent that the enforceability thereof may be affected by bankruptcy, insolvency, reorganization, moratorium, or other similar laws affecting creditors' rights or the exercise of judicial discretion in accordance with the general principles of equity.
- 2. Pursuant to section 103 of the Internal Revenue Code of 1986, as amended to the date hereof (the "Code"), and existing regulations, published rulings, and court decisions thereunder, and assuming continuing compliance after the date hereof by the City with the provisions of the Ordinance

Page 2 of Legal Opinion of Fulbright & Jaworski L.L.P.

Re: "City of Grand Prairie, Texas, General Obligation Refunding and Improvement Bonds, Series 2013"

relating to sections 141 through 150 of the Code, interest on the Bonds for federal income tax purposes (a) will be excludable from the gross income, as defined in section 61 of the Code, of the owners thereof, and (b) will not be included in computing the alternative minimum taxable income of individuals or, except as hereinafter described, corporations. Interest on the Bonds owned by a corporation will be included in such corporation's adjusted current earnings for purposes of calculating the alternative minimum taxable income of such corporations, other than an S corporation, a qualified mutual fund, a real estate mortgage investment conduit, a real estate investment trust, or a financial asset securitization investment trust ("FASIT"). A corporation's alternative minimum taxable income is the basis on which the alternative minimum tax imposed by section 55 of the Code will be computed.

WE EXPRESS NO OPINION with respect to any other federal, state, or local tax consequences under present law or any proposed legislation resulting from the receipt or accrual of interest on, or the acquisition or disposition of, the Bonds. Ownership of tax-exempt obligations such as the Bonds may result in collateral federal tax consequences to, among others, financial institutions, life insurance companies, property and casualty insurance companies, certain foreign corporations doing business in the United States, S corporations with subchapter C earnings and profits, owners of an interest in a FASIT, individual recipients of Social Security or Railroad Retirement benefits, individuals otherwise qualifying for the earned income tax credit, and taxpayers who may be deemed to have incurred or continued indebtedness to purchase or carry, or who have paid or incurred certain expenses allocable to, tax-exempt obligations.

OUR OPINIONS ARE BASED on existing law, which is subject to change. Such opinions are further based on our knowledge of facts as of the date hereof. We assume no duty to update or supplement our opinions to reflect any facts or circumstances that may thereafter come to our attention or to reflect any changes in any law that may thereafter occur or become effective. Moreover, our opinions are not a guarantee of result and are not binding on the Internal Revenue Service; rather, such opinions represent our legal judgment based upon our review of existing law that we deem relevant to such opinions and in reliance upon the representations and covenants referenced above.



2200 Ross Avenue, Suite 2800 • Dallas, Texas 75201-2784

Telephone: 214 855 8000 • Facsimile: 214 855 8200

## [Closing Date]

IN REGARD to the authorization and issuance of the "City of Grand Prairie, Texas, Combination Tax and Revenue Certificates of Obligation, Series 2013," dated April 1, 2013, in the principal amount of \$11,650,000 (the "Certificates"), we have examined into their issuance by the City of Grand Prairie, Texas (the "City") solely to express legal opinions as to the validity of the Certificates and the exclusion of the interest on the Certificates from gross income for federal income tax purposes, and for no other purpose. We have not been requested to investigate or verify, and we neither expressly nor by implication render herein any opinion concerning, the financial condition or capabilities of the City, the disclosure of any financial or statistical information or data pertaining to the City and used in the sale of the Certificates, or the sufficiency of the security for or the value or marketability of the Certificates.

THE CERTIFICATES are issued in fully registered form only and in denominations of \$5,000 or any integral multiple thereof (within a maturity). The Certificates mature on February 15 in each of the years specified in the ordinance adopted by the City Council of the City authorizing the issuance of the Certificates (the "Ordinance"), unless redeemed prior to maturity in accordance with the terms stated on the Certificates. The Certificates accrue interest from the dates, at the rates, and in the manner and interest is payable on the dates, all as provided in the Ordinance.

IN RENDERING THE OPINIONS herein we have examined and rely upon (i) original or certified copies of the proceedings of the City in connection with the issuance of the Certificates, including the Ordinance, (ii) certifications and opinions of officers of the City relating to the expected use and investment of proceeds of the sale of the Certificates and certain other funds of the City and to certain other facts within the knowledge and control of the City, and (iii) such other documentation, including an examination of the Certificate executed and delivered initially by the City (which we found to be in due form and properly executed), and such matters of law as we deem relevant to the matters discussed below. In such examinations, we have assumed the authenticity of all documents submitted to us as originals, the conformity to original copies of all documents submitted to us as certified copies and the accuracy of the statements and information contained in such certificates.

BASED ON OUR EXAMINATIONS, IT IS OUR OPINION that, under the applicable laws of the United States of America and the State of Texas in force and effect on the date hereof:

1. The Certificates have been duly authorized by the City and, when issued in compliance with the provisions of the Ordinance, are valid, legally binding and enforceable obligations of the City, payable from an ad valorem tax levied, within the limits prescribed by law, upon all taxable property in the City, and are additionally payable from and secured by a limited pledge of the Net Revenues (as defined in the Ordinance) of the City's Waterworks and Sewer System in the manner and to the extent provided in the Ordinance, except to the extent that the enforceability thereof may be affected by bankruptcy, insolvency, reorganization, moratorium, or other similar laws affecting creditors' rights or the exercise of judicial discretion in accordance with the general principles of equity.

Page 2 of Legal Opinion of Fulbright & Jaworski L.L.P.

Re: "City of Grand Prairie, Texas, Combination Tax and Revenue Certificates of Obligation, Series 2013"

2. Pursuant to section 103 of the Internal Revenue Code of 1986, as amended to the date hereof (the "Code"), and existing regulations, published rulings, and court decisions thereunder, and assuming continuing compliance after the date hereof by the City with the provisions of the Ordinance relating to sections 141 through 150 of the Code, interest on the Certificates for federal income tax purposes (a) will be excludable from the gross income, as defined in section 61 of the Code, of the owners thereof, and (b) will not be included in computing the alternative minimum taxable income of individuals or, except as hereinafter described, corporations. Interest on the Certificates owned by a corporation will be included in such corporation's adjusted current earnings for purposes of calculating the alternative minimum taxable income of such corporations, other than an S corporation, a qualified mutual fund, a real estate mortgage investment conduit, a real estate investment trust, or a financial asset securitization investment trust ("FASIT"). A corporation's alternative minimum taxable income is the basis on which the alternative minimum tax imposed by section 55 of the Code will be computed.

WE EXPRESS NO OPINION with respect to any other federal, state, or local tax consequences under present law or any proposed legislation resulting from the receipt or accrual of interest on, or the acquisition or disposition of, the Certificates. Ownership of tax-exempt obligations such as the Certificates may result in collateral federal tax consequences to, among others, financial institutions, life insurance companies, property and casualty insurance companies, certain foreign corporations doing business in the United States, S corporations with subchapter C earnings and profits, owners of an interest in a FASIT, individual recipients of Social Security or Railroad Retirement benefits, individuals otherwise qualifying for the earned income tax credit, and taxpayers who may be deemed to have incurred or continued indebtedness to purchase or carry, or who have paid or incurred certain expenses allocable to, tax-exempt obligations.

OUR OPINIONS ARE BASED on existing law, which is subject to change. Such opinions are further based on our knowledge of facts as of the date hereof. We assume no duty to update or supplement our opinions to reflect any facts or circumstances that may thereafter come to our attention or to reflect any changes in any law that may thereafter occur or become effective. Moreover, our opinions are not a guarantee of result and are not binding on the Internal Revenue Service; rather, such opinions represent our legal judgment based upon our review of existing law that we deem relevant to such opinions and in reliance upon the representations and covenants referenced above.

