

OFFICIAL STATEMENT

Dated November 1, 2011

NEW ISSUE - Book-Entry-Only

MATTERS" herein, including the alternative minimum tax on corporations.

(see "OTHER INFORMATION - Ratings" herein) In the opinion of Bond Counsel, interest on the Bonds will be excludable from gross income for federal income tax purposes under statutes, regulations, published rulings and court decisions existing on the date thereof, subject to the matters described under "TAX

THE BONDS HAVE NOT BEEN DESIGNATED AS "QUALIFIED TAX-EXEMPT OBLIGATIONS" FOR

FINANCIAL INSTITUTIONS

\$30,115,000

CITY OF GRAND PRAIRIE, TEXAS

(Dallas, Tarrant and Ellis Counties) **GENERAL OBLIGATION REFUNDING AND IMPROVEMENT BONDS, SERIES 2011A**

Dated Date: November 1, 2011

Due: August 15 and February 15, as shown on page 2 hereof

Ratings:

S&P: "AA+" (stable outlook)

Fitch: "AA+" (stable outlook)

PAYMENT TERMS. . . Interest on the \$30,115,000 City of Grand Prairie, Texas, General Obligation Refunding and Improvement Bonds, Series 2011A (the "Bonds", and together with the City of Grand Prairie, Texas, Combination Tax and Revenue Certificates of Obligation, Series 2011A [the "Certificates"] being offered herein, the "Obligations") will accrue from November 1, 2011 (the "Dated Date"), will be payable February 15 and August 15 of each year commencing February 15, 2012 until maturity or prior redemption, and will be calculated on the basis of a 360-day year consisting of twelve 30-day months. The definitive Bonds will be initially registered and delivered only to Cede & Co., the nominee of The Depository Trust Company, New York, New York ("DTC") pursuant to the Book-Entry-Only System described herein. Beneficial ownership of the Bonds may be acquired in denominations of \$5,000 or integral multiples thereof within a stated maturity. No physical delivery of the Bonds will be made to the beneficial owners thereof. Principal of, premium, if any, and interest on the Bonds will be payable by the Paying Agent/Registrar to Cede & Co., which will make distribution of the amounts so paid to the participating members of DTC for subsequent payment to the beneficial owners of the Bonds. See "THE OBLIGATIONS - Book-Entry-Only System" herein. The initial Paying Agent/Registrar is The Bank of New York Mellon Trust Company, N.A., Dallas, Texas (see "THE OBLIGATIONS - Paying Agent/Registrar").

AUTHORITY FOR ISSUANCE... The Bonds are issued pursuant to the Constitution and general laws of the State of Texas (the "State"), including particularly Texas Government Code, Chapters 1207 and 1331, as amended, an election held on November 6, 2001 and passed by a majority of the participating voters, and are direct obligations of the City of Grand Prairie, Texas (the "City"), payable from a continuing ad valorem tax levied on all taxable property within the City, within the limits prescribed by law, as provided in the ordinance authorizing the Bonds (the "Bond Ordinance") (see "THE OBLIGATIONS - Authority for Issuance of the Bonds").

PURPOSE... Proceeds from the sale of the Bonds will be used for (i) refunding a portion of the City's outstanding debt as shown on Schedule I hereto, for a debt service savings, (ii) constructing and improving streets, (iii) public safety and (iv) paying costs of issuing the Bonds.

CUSIP PREFIX: 386138

MATURITY SCHEDULE & 9 DIGIT CUSIP

See Schedule on Page 2

SEPARATE ISSUES... The Bonds are being offered by the City concurrently with the "City of Grand Prairie, Texas, Combination Tax and Revenue Certificates of Obligation, Series 2011A" (the "Certificates"), under a common Official Statement, and such Bonds and Certificates are hereinafter sometimes referred to collectively as the "Obligations". The Bonds and the Certificates are separate and distinct securities offerings being issued and sold independently except for the common Official Statement, and, while the Obligations share certain common attributes, each issue is separate from the other and should be reviewed and analyzed independently, including the type of obligation being offered, its terms for payment, the security for its payment, the rights of the holders, the federal, state or local tax consequences of the purchase, ownership or disposition of the Obligations and other features.

LEGALITY ... The Bonds are offered for delivery when, as and if issued and received by the Underwriters and subject to the approving opinion of the Attorney General of Texas and the opinion of Fulbright & Jaworski L.L.P., Bond Counsel, Dallas, Texas (see Appendix C, "Forms of Bond Counsel's Opinions"). Certain legal matters will be passed upon for the Underwriters by West & Associates, LLP, Dallas, Texas, Counsel for the Underwriters.

DELIVERY... It is expected that the Bonds will be available for delivery through DTC on November 22, 2011.

STIFEL, NICOLAUS & COMPANY, INCORPORATED

COASTAL SECURITIES

STEPHENS, INC.

MATURITY SCHEDULE

Principal	Maturity	Interest	Initial	CUSIP
Amount	Date	Rate	Yield	Suffix ⁽¹⁾
\$ 370,000	8/15/2012	2.000%	0.400%	DJ7
2,245,000	2/15/2013	3.000%	0.600%	DK4
2,325,000	2/15/2014	4.000%	0.875%	DL2
2,215,000	2/15/2015	5.000%	1.220%	DM0
2,105,000	2/15/2016	4.000%	1.540%	DN8
2,200,000	2/15/2017	5.000%	1.800%	DP3
3,045,000	2/15/2018	5.000%	2.125%	DQ1
3,000,000	2/15/2019	4.000%	2.430%	DR9
3,140,000	2/15/2020	5.000%	2.710%	DS7
2,765,000	2/15/2021	4.000%	2.930% (2)	DT5
1,885,000	2/15/2022	3.000%	3.160%	ET4
1,000,000	2/15/2022	4.000%	3.125% (2)	DU2
1,655,000	2/15/2023	4.000%	3.320% (2)	DV0
1,725,000	2/15/2024	4.000%	3.480% (2)	DW8
440,000	2/15/2025	3.500%	3.625%	DX6

(Accrued Interest from November 1, 2011 to be added)

- (1) CUSIP is a registered trademark of the American Bankers Association. CUSIP data herein is provided by CUSIP Global Services, managed by Standard & Poor's Financial Services LLC on behalf of the American Bankers Association. This data is not intended to create a database and does not serve in any way as a substitute for the CUSIP Services. The City, the Financial Advisor and the Underwriters take no responsibility for the accuracy of such numbers.
- (2) Yield shown is yield to first call date, February 15, 2020.

OPTIONAL REDEMPTION... The City reserves the right, at its option, to redeem Bonds having stated maturities on and after February 15, 2021, in whole or in part in principal amounts of \$5,000 or any integral multiple thereof, on February 15, 2020, or any date thereafter, at the par value thereof plus accrued interest to the date of redemption (see "THE OBLIGATIONS - Optional Redemption of the Obligations").



OFFICIAL STATEMENT

Dated November 1, 2011

Ratings: S&P: "AA+" (Stable outlook) Fitch: "AA+" (stable outlook) (see "OTHER INFORMATION -Ratings" herein)

NEW ISSUE - Book-Entry-Only

In the opinion of Bond Counsel, interest on the Certificates will be excludable from gross income for federal income tax purposes under statutes, regulations, published rulings and court decisions existing on the date thereof, subject to the matters described under "TAX MATTERS" herein, including the alternative minimum tax on corporations.

THE CERTIFICATES HAVE NOT BEEN DESIGNATED AS "QUALIFIED TAX-EXEMPT OBLIGATIONS" FOR

FINANCIAL INSTITUTIONS

\$7,430,000 CITY OF GRAND PRAIRIE, TEXAS (Dallas, Tarrant and Ellis Counties) COMBINATION TAX AND REVENUE CERTIFICATES OF OBLIGATION, SERIES 2011A

Dated Date: November 1, 2011

Due: February 15, as shown on page 4 hereof

PAYMENT TERMS. . . Interest on the \$7,430,000 City of Grand Prairie, Texas, Combination Tax and Revenue Certificates of Obligation, Series 2011A (the "Certificates," and together with the City of Grand Prairie, Texas, General Obligation Refunding and Improvement Bonds, Series 2011A [the "Bonds"] being offered herein, the "Obligations") will accrue from November 1, 2011 (the "Dated Date"), and will be payable February 15 and August 15 of each year commencing February 15, 2012 until maturity or prior redemption, and will be calculated on the basis of a 360-day year consisting of twelve 30-day months. The definitive Certificates will be initially registered and delivered only to Cede & Co., the nominee of The Depository Trust Company, New York, New York ("DTC") pursuant to the Book-Entry-Only System described herein. Beneficial ownership of the Certificates may be acquired in denominations of \$5,000 or integral multiples thereof within a stated maturity. **No physical delivery of the Certificates will be made to the beneficial owners thereof.** Principal of, premium, if any, and interest on the Certificates will be payable by the Paying Agent/Registrar to Cede & Co., which will make distribution of the amounts so paid to the participating members of DTC for subsequent payment to the beneficial owners of the Certificates. See "THE OBLIGATIONS - Book-Entry-Only System" herein. The initial Paying Agent/Registrar is The Bank of New York Mellon Trust Company, N.A., Dallas, Texas (see "THE OBLIGATIONS - Paying Agent/Registrar").

AUTHORITY FOR ISSUANCE... The Certificates are issued pursuant to the Constitution and general laws of the State, particularly Subchapter C of Chapter 271, Texas Local Government Code, as amended, and constitute direct obligations of the City, payable from a combination of (i) the levy and collection of a direct and continuing ad valorem tax, within the limits prescribed by law, on all taxable property located within the City of Grand Prairie, Texas (the "City"), and (ii) a limited pledge of \$2,500 of the net revenues of the City's water and wastewater, as provided in the ordinance authorizing the Certificates (the "Certificate Ordinance") (see "The Obligations - Authority for Issuance of the Certificates").

PURPOSE... Proceeds from the sale of the Certificates will be used for the purpose of paying contractual obligations to be incurred for (i) constructing street improvements, including drainage, landscaping, curbs, gutters, sidewalks, signage, traffic signalization and street noise abatement incidental thereto and the acquisition of land and rights-of-way therefor, (ii) acquiring equipment for fire-fighting facilities, (iii) acquiring, constructing, improving and equipping the Municipal Court building, Betty Warmack Library, Veterans Park Event Center and City Hall and (iv) professional services rendered in connection therewith.

CUSIP PREFIX: 386138

MATURITY SCHEDULE & 9 DIGIT CUSIP

See Schedule on Page 4

SEPARATE ISSUES...The Certificates are being offered by the City concurrently with the "City of Grand Prairie, Texas, General Obligation Refunding and Improvement Bonds, Series 2011A" (the "Bonds"), under a common Official Statement, and such Certificates and Bonds are hereinafter sometimes referred to collectively as the "Obligations". The Certificates and the Bonds are separate and distinct securities offerings being issued and sold independently except for the common Official Statement, and, while the Obligations share certain common attributes, each issue is separate from the other and should be reviewed and analyzed independently, including the type of obligation being offered, its terms for payment, the security for its payment, the rights of the holders, the federal, state or local tax consequences of the purchase, ownership or disposition of the Obligations and other features.

LEGALITY... The Certificates are offered for delivery when, as and if issued and received by the Underwriters and subject to the approving opinion of the Attorney General of Texas and the opinion of Fulbright & Jaworski L.L.P., Bond Counsel, Dallas, Texas (see Appendix C, "Forms of Bond Counsel's Opinions"). Certain legal matters will be passed upon for the Underwriters by West & Associates, LLP, Dallas, Texas, Counsel for the Underwriters.

DELIVERY... It is expected that the Certificates will be available for delivery through DTC on November 22, 2011.

STIFEL, NICOLAUS & COMPANY, INCORPORATED

COASTAL SECURITIES

STEPHENS, INC.

MATURITY SCHEDULE

CUSIP Prefix: 386138⁽¹⁾

Principal Amount	Maturity 15-Feb	Interest Rate	Initial Yield	CUSIP Suffix ⁽¹⁾	Principal Amount	Maturity 15-Feb	Interest Rate	Initial Yield	CUSIP Suffix ⁽¹⁾
\$ 305,000	2013	2.000%	0.600%	DY4	 \$ 380,000	2022	3.000%	3.125%	EH0
310,000	2014	2.000%	0.875%	DZ1	390,000	2023	3.125%	3.320%	EJ6
320,000	2015	2.000%	1.220%	EA5	400,000	2024	3.300%	3.480%	EK3
325,000	2016	2.000%	1.540%	EB3	415,000	2025	3.500%	3.625%	EL1
330,000	2017	2.000%	1.800%	EC1	430,000	2026	3.600%	3.720%	EM9
340,000	2018	2.250%	2.125%	ED9	445,000	2027	3.700%	3.830%	EN7
345,000	2019	2.500%	2.430%	EE7	465,000	2028	3.800%	3.930%	EP2
355,000	2020	3.000%	2.710%	EF4	485,000	2029	4.000%	4.030%	EQ0
365,000	2021	3.000%	2.930% (2)	EG2	500,000	2030	4.000%	4.100%	ER8
					525,000	2031	4.000%	4.150%	ES6

(Accrued Interest from November 1, 2011 to be added)

- (1) CUSIP is a registered trademark of the American Bankers Association. CUSIP data herein is provided by CUSIP Global Services, managed by Standard & Poor's Financial Services LLC on behalf of the American Bankers Association. This data is not intended to create a database and does not serve in any way as a substitute for the CUSIP Services. The City, the Financial Advisor and the Underwriters take no responsibility for the accuracy of such numbers.
- (2) Yield shown is yield to first call date, February 15, 2020.

OPTIONAL REDEMPTION... The City reserves the right, at its option, to redeem Certificates having stated maturities on and after February 15, 2021, in whole or in part in principal amounts of \$5,000 or any integral multiple thereof, on February 15, 2020, or any date thereafter, at the par value thereof plus accrued interest to the date of redemption (see "THE OBLIGATIONS - Optional Redemption of the Obligations").

This Official Statement, which includes the cover pages, the Schedule of Refunded Obligations, and the Appendices hereto, does not constitute an offer to sell or the solicitation of an offer to buy in any jurisdiction to any person to whom it is unlawful to make such offer, solicitation or sale.

No dealer, broker, salesperson or other person has been authorized to give information or to make any representation other than those contained in this Official Statement, and, if given or made, such other information or representations must not be relied upon as having been authorized by the City or the Underwriters.

The information set forth herein has been obtained from the City and other sources believed to be reliable, but such information is not guaranteed as to accuracy or completeness and is not to be construed as the promise or guarantee of the Financial Advisor or the Underwriters. This Official Statement contains, in part, estimates and matters of opinion which are not intended as statements of fact, and no representation is made as to the correctness of such estimates and opinions, or that they will be realized.

The Obligations are exempt from registration with the United States Securities and Exchange Commission and consequently have not been registered therewith. The registration, qualification, or exemption of the Obligations in accordance with applicable securities law provisions of the jurisdiction in which the Obligations have been registered, qualified, or exempted should not be regarded as a recommendation thereof.

Neither the City, its Financial Advisor, nor the Underwriters make any representation or warranty with respect to the information contained in this Official Statement regarding DTC or its Book-Entry-Only System.

The Underwriters have provided the following sentence for inclusion in this Official Statement. The Underwriters have reviewed the information in this Official Statement in accordance with, and as part of, their responsibilities to investors under the federal securities laws as applied to the facts and circumstances of this transaction, but the Underwriters do not guarantee the accuracy or completeness of such information.

In connection with the offering of the Obligations, the Underwriters may over-allot or effect transactions which stabilize or maintain the market prices of the Obligations at a level above that which might otherwise prevail in the open market. Such stabilizing, if commenced, may be discontinued at any time.

The information and expressions of opinion contained herein are subject to change without notice, and neither the delivery of this Official Statement nor any sale made hereunder shall, under any circumstances, create any implication that there has been no change in the affairs of the City or other matters described herein. See "CONTINUTING DISCLOSURE OF INFORMATION" for a description of the City's undertaking to provide certain information on a continuing basis.

The cover pages contain certain information for general reference only and are not intended as a summary of this offering. Investors should read the entire Official Statement, including the Schedule and all Appendices attached hereto, to obtain information essential to making an informed investment decision.

This Official Statement contains "Forward-Looking" Statements within the meaning of Section 21E of the Securities Exchange Act of 1934, as amended. Such statements may involve known and unknown risks, uncertainties and other factors which may cause the actual results, performance and achievements to be different from future results, performance, and achievements expressed or implied by such Forward-Looking Statements. Investors are cautioned that the actual results could differ materially from those set forth in the Forward-Looking Statements.

TABLE OF CONTENTS

OFFICIAL STATEMENT SUMMARY
CITY OFFICIALS, STAFF AND CONSULTANTS
ELECTED OFFICIALS
SELECTED ADMINISTRATIVE STAFF
CONSULTANTS AND ADVISORS
INTRODUCTION10
PLAN OF FINANCING
THE OBLIGATIONS12
TAX INFORMATION
TABLE 1 - VALUATION, EXEMPTIONS AND GENERAL
OBLIGATION DEBT21
TABLE 2 - TAXABLE ASSESSED VALUATIONS BY
CATEGORY22
TABLE 3 - VALUATION AND GENERAL OBLIGATION DEBT
HISTORY
TABLE 4 - TAX RATE, LEVY AND COLLECTION HISTORY
TABLE 5 - TEN LARGEST TAXPAYERS 23
TABLE 6 - ESTIMATED OVERLAPPING DEBT
DEBT INFORMATION
DEDI INFORMATION
TABLE 7 - GENERAL OBLIGATION DEBT SERVICE
TABLE 7 - GENERAL OBLIGATION DEBT SERVICE
TABLE 7 - GENERAL OBLIGATION DEBT SERVICE 25 REQUIREMENTS 25 TABLE 8 - INTEREST AND SINKING FUND BUDGET 26
TABLE 7 - GENERAL OBLIGATION DEBT SERVICE 25 REQUIREMENTS 25 TABLE 8 - INTEREST AND SINKING FUND BUDGET 26 PROJECTION 26 TABLE 9 - COMPUTATION OF SELF-SUPPORTING DEBT 26
TABLE 7 - GENERAL OBLIGATION DEBT SERVICE 25 REQUIREMENTS 25 TABLE 8 - INTEREST AND SINKING FUND BUDGET 26
TABLE 7 - GENERAL OBLIGATION DEBT SERVICE 25 REQUIREMENTS 25 TABLE 8 - INTEREST AND SINKING FUND BUDGET 26 PROJECTION 26 TABLE 9 - COMPUTATION OF SELF-SUPPORTING DEBT 26 TABLE 10 - OTHER OBLIGATIONS 25 TABLE 11 - CHANGE IN NET ASSETS 28
TABLE 7 - GENERAL OBLIGATION DEBT SERVICE 25 REQUIREMENTS 25 TABLE 8 - INTEREST AND SINKING FUND BUDGET 26 PROJECTION 26 TABLE 9 - COMPUTATION OF SELF-SUPPORTING DEBT 26 TABLE 10 - OTHER OBLIGATIONS 25 TABLE 11 - CHANGE IN NET ASSETS 28 TABLE 12 - GENERAL FUND REVENUES AND EXPENDITURE
TABLE 7 - GENERAL OBLIGATION DEBT SERVICE 25 REQUIREMENTS 25 TABLE 8 - INTEREST AND SINKING FUND BUDGET 26 PROJECTION 26 TABLE 9 - COMPUTATION OF SELF-SUPPORTING DEBT 26 TABLE 10 - OTHER OBLIGATIONS 25 TABLE 11 - CHANGE IN NET ASSETS 28 TABLE 12 - GENERAL FUND REVENUES AND EXPENDITURE 415 HISTORY 29
TABLE 7 - GENERAL OBLIGATION DEBT SERVICE 25 REQUIREMENTS 25 TABLE 8 - INTEREST AND SINKING FUND BUDGET 26 PROJECTION 26 TABLE 9 - COMPUTATION OF SELF-SUPPORTING DEBT 26 TABLE 10 - OTHER OBLIGATIONS 25 TABLE 11 - CHANGE IN NET ASSETS 28 TABLE 12 - GENERAL FUND REVENUES AND EXPENDITURE 29 TABLE 13 - MUNICIPAL SALES TAX HISTORY 30
TABLE 7 - GENERAL OBLIGATION DEBT SERVICE 25 REQUIREMENTS 25 TABLE 8 - INTEREST AND SINKING FUND BUDGET 26 PROJECTION 26 TABLE 9 - COMPUTATION OF SELF-SUPPORTING DEBT 26 TABLE 10 - OTHER OBLIGATIONS 25 TABLE 11 - CHANGE IN NET ASSETS 28 TABLE 12 - GENERAL FUND REVENUES AND EXPENDITURE 415 HISTORY 29
TABLE 7 - GENERAL OBLIGATION DEBT SERVICE 25 REQUIREMENTS 25 TABLE 8 - INTEREST AND SINKING FUND BUDGET 26 PROJECTION 26 TABLE 9 - COMPUTATION OF SELF-SUPPORTING DEBT 26 TABLE 10 - OTHER OBLIGATIONS 25 TABLE 11 - CHANGE IN NET ASSETS 28 TABLE 12 - GENERAL FUND REVENUES AND EXPENDITURE 29 TABLE 13 - MUNICIPAL SALES TAX HISTORY 30
TABLE 7 - GENERAL OBLIGATION DEBT SERVICE 25 REQUIREMENTS 25 TABLE 8 - INTEREST AND SINKING FUND BUDGET 26 PROJECTION 26 TABLE 9 - COMPUTATION OF SELF-SUPPORTING DEBT 26 TABLE 10 - OTHER OBLIGATIONS 25 TABLE 11 - CHANGE IN NET ASSETS 28 TABLE 12 - GENERAL FUND REVENUES AND EXPENDITURE 29 TABLE 13 - MUNICIPAL SALES TAX HISTORY 30 TABLE 14 - CURRENT INVESTMENTS 30
TABLE 7 - GENERAL OBLIGATION DEBT SERVICE 25 REQUIREMENTS 25 TABLE 8 - INTEREST AND SINKING FUND BUDGET 26 PROJECTION 26 TABLE 9 - COMPUTATION OF SELF-SUPPORTING DEBT 26 TABLE 10 - OTHER OBLIGATIONS 25 TABLE 11 - CHANGE IN NET ASSETS 28 TABLE 12 - GENERAL FUND REVENUES AND EXPENDITURE 29 TABLE 13 - MUNICIPAL SALES TAX HISTORY 30 TABLE 14 - CURRENT INVESTMENTS 30 TAX MATTERS 36 CONTINUING DISCLOSURE OF INFORMATION 37
TABLE 7 - GENERAL OBLIGATION DEBT SERVICE 25 REQUIREMENTS 25 TABLE 8 - INTEREST AND SINKING FUND BUDGET 26 PROJECTION 26 TABLE 9 - COMPUTATION OF SELF-SUPPORTING DEBT 26 TABLE 10 - OTHER OBLIGATIONS 25 TABLE 11 - CHANGE IN NET ASSETS 28 TABLE 12 - GENERAL FUND REVENUES AND EXPENDITURE 29 TABLE 13 - MUNICIPAL SALES TAX HISTORY 29 TABLE 14 - CURRENT INVESTMENTS 30 TAX MATTERS 36
TABLE 7 - GENERAL OBLIGATION DEBT SERVICE REQUIREMENTS

REGISTRATION AND QUALIFICATION OF OBLIGATIONS FOR

20

SALE	
LEGAL INVESTMENTS AND ELIGIBILITY TO SECURE PUBLIC	
Funds in Texas	39
LEGAL OPINIONS	39
FINANCIAL ADVISOR	40
UNDERWRITING FOR THE OBLIGATIONS	40
FORWARD-LOOKING STATEMENTS DISCLAIMER	41
MISCELLANEOUS	41

SCHEDULE OF 2011A REFUNDED OBLIGATIONS ... Schedule I

APPENDICES

GENERAL INFORMATION REGARDING THE CITY A	
EXCERPTS FROM THE ANNUAL FINANCIAL REPORT B	
FORMS OF BOND COUNSEL'S OPINIONS C	

The cover pages hereof, this page, the schedule, the appendices included herein and any addenda, supplement or amendment hereto, are part of the Official Statement.

OFFICIAL STATEMENT SUMMARY

This summary is subject in all respects to the more complete information and definitions contained or incorporated in this Official Statement. The offering of the Obligations to potential investors is made only by means of this entire Official Statement. No person is authorized to detach this summary from this Official Statement or to otherwise use it without the entire Official Statement.

ТНЕ СІТУ	The City of Grand Prairie, Texas (the "City") is a political subdivision and home rule municipal corporation of the State of Texas, located in Dallas, Tarrant and Ellis Counties, Texas. The City covers approximately 80 square miles (see "INTRODUCTION - Description of the City").
THE BONDS	The Bonds are issued as \$30,115,000 General Obligation Refunding and Improvement Bonds, Series 2011A. The Bonds are issued as serial bonds maturing on August 15, 2012 and on February 15 in each of the years 2013 through 2025, unless redeemed in accordance with the provisions described herein (see "THE OBLIGATIONS – Description of the Obligations" and "THE OBLIGATIONS – Optional Redemption of the Obligations").
THE CERTIFICATES	The Certificates are issued as \$7,430,000 Combination Tax and Revenue Certificates of Obligation, Series 2011A. The Certificates are issued as serial certificates maturing on February 15 in each of the years 2013 through 2031, unless redeemed in accordance with the provisions described herein (see "THE OBLIGATIONS – Description of the Obligations" and "THE OBLIGATIONS – Optional Redemption of the Obligations").
PAYMENT OF INTEREST	Interest on the Obligations accrues from November 1, 2011, and is payable February 15, 2012, and each August 15 and February 15 thereafter until maturity or prior redemption (see "THE OBLIGATIONS - Description of the Obligations" and "THE OBLIGATIONS - Optional Redemption of the Obligations").
AUTHORITY FOR ISSUANCE For the Bonds	The Bonds are issued pursuant to the Constitution and general laws of the State, including particularly Texas Government Code, Chapters 1207 and 1331, as amended, an election held on November 6, 2001 and passed by a majority of the participating voters and the Bond Ordinance passed by the City Council of the City (see "THE OBLIGATIONS - Authority for Issuance of the Bonds").
AUTHORITY FOR ISSUANCE For the Certificates	The Certificates are authorized and issued pursuant to the Constitution and general laws of the State, particularly Subchapter C of Chapter 271, Texas Local Government Code, as amended, and the Certificate Ordinance passed by the City Council of the City (see "THE OBLIGATIONS – Authority for Issuance of the Certificates").
SECURITY FOR THE BONDS	The Bonds constitute direct obligations of the City, payable from the levy and collection of a direct and continuing ad valorem tax, within the limits prescribed by law, on all taxable property located within the City, as provided in the Bond Ordinance (see "THE OBLIGATIONS - Security and Source of Payment for the Bonds").
SECURITY FOR THE CERTIFICATES	The Certificates constitute direct obligations of the City, payable from a combination of (i) the levy and collection of a direct and continuing ad valorem tax, within the limits prescribed by law, on all taxable property within the City and (ii) a limited pledge of \$2,500 of the net revenues of the City's water and wastewater, as provided in the Certificate Ordinance (see "THE OBLIGATIONS – Security and Source of Payment for the Certificates").

REDEMPTION OF	
THE OBLIGATIONS	The City reserves the right, at its option, to redeem Obligations having stated maturities on and after February 15, 2021, in whole or in part in principal amounts of \$5,000 or any integral multiple thereof, on February 15, 2020 or any date thereafter, at the par value thereof plus accrued interest to the date of redemption (see "THE OBLIGATIONS - Optional Redemption of the Obligations").
TAX EXEMPTION	In the opinion of Bond Counsel, the interest on the Obligations will be excludable from gross income for federal income tax purposes under existing law, subject to the matters described under the caption "TAX MATTERS –Tax Exemption" herein, including the alternative minimum tax on corporations.
USE OF PROCEEDS FOR THE BONDS	Proceeds from the sale of the Bonds will be used for (i) refunding a portion of the City's outstanding debt as shown on Schedule I hereto for a debt service savings, (ii) constructing and improving streets, (iii) public safety and (iv) paying costs of issuing the Bonds.
USE OF PROCEEDS FOR THE CERTIFICATES	Proceeds from the sale of the Certificates will be used for the purpose of paying contractual obligations to be incurred for (i) constructing street improvements, including drainage, landscaping, curbs, gutters, sidewalks, signage, traffic signalization and street noise abatement incidental thereto and the acquisition of land and rights-of-way therefor, (ii) acquiring equipment for fire-fighting facilities, (iii) acquiring, constructing, improving and equipping the Municipal Court building, Betty Warmack Library, Veterans Park Event Center and City Hall and (iv) professional services rendered in connection therewith.
RATINGS	The Obligations have been rated "AA+" with a stable outlook by Standard and Poor's Ratings Services, a Standard and Poor's Financial Services LLC business ("S&P") and "AA+" with a stable outlook by Fitch Ratings ("Fitch") (see "OTHER INFORMATION – Ratings").
BOOK-ENTRY-ONLY System	The definitive Obligations will be initially registered and delivered only to Cede & Co., the nominee of DTC pursuant to the Book-Entry-Only System described herein. Beneficial ownership of the Obligations may be acquired in denominations of \$5,000 or integral multiples thereof. No physical delivery of the Obligations will be made to the beneficial owners thereof. Principal of, premium, if any, and interest on the Obligations will be payable by the Paying Agent/Registrar to Cede & Co., which will make distribution of the amounts so paid to the participating members of DTC for subsequent payment to the beneficial owners of the Obligations (see "THE OBLIGATIONS - Book-Entry-Only System").
PAYMENT RECORD	The City has not defaulted on its general obligation bonds since 1939 when defaults were corrected without refunding and has never defaulted on its revenue bonds.

SELECTED FINANCIAL INFORMATION

					Net	Net	Ratio of Net	
Fiscal				Taxable	General	G.O. Tax	G.O. Tax Debt	
Year		Taxable		Assessed	Obligation	Debt	to Taxable	% of
Ended	Estimated	Assessed		Valuation	(G.O.)	Per	Assessed	Total Tax
9/30	Population ⁽¹⁾	Valuation ⁽²⁾		Per Capita	Tax Debt ⁽³⁾	Capita	Valuation	Collections
2007	161,550	\$8,282,647,144	(4)	51,270	\$133,012,120	\$ 823	1.61%	99.10%
2008	166,650	9,209,069,370	(5)	55,260	146,140,560	877	1.59%	98.29%
2009	168,500	9,757,579,695	(6)	57,908	161,559,400	959	1.66%	99.45%
2010	175,396	9,577,719,565	(7)	54,606	155,426,260	886	1.62%	101.32%
2011	175,960	9,288,255,529	(8)	52,786	155,711,000	885	1.68%	98.32%

(1) Source: City Staff.

(2) As reported by the Dallas Central Appraisal District, Tarrant Appraisal District, and Ellis Central Appraisal District on the City's Annual State Property Tax Board Reports; subject to change during the ensuring year.

(3) Projected. Excludes revenue supported general obligation debt.

(4) Includes taxable incremental value of approximately \$472,348,460 that is not available for the City's general use.

(5) Includes taxable incremental value of approximately \$671,806,230 that is not available for the City's general use.

(6) Includes taxable incremental value of approximately \$855,162,990 that is not available for the City's general use.

(7) Includes taxable incremental value of approximately \$875,095,331 that is not available for the City's general use.

(8) Includes taxable incremental value of approximately \$850,473,176 that is not available for the City's general use.

GENERAL FUND CONSOLIDATED STATEMENT SUMMARY

	 For Fiscal Year Ended September 30,							
	 2010		2009		2008		2007	 2006
Beginning Balance	\$ 30,346,058	\$	24,286,735	\$	25,452,473	\$	24,999,898	\$ 17,713,040
Total Revenue	92,633,990		95,707,182		92,206,669		88,023,971	86,814,882
Total Expenditures	82,479,815		82,944,445		84,899,333		78,203,980	71,518,447
Net Transfers	(10,398,717)		(6,703,414)		(8,473,074)		(9,367,416)	(8,009,577)
Sale of Capital Assets	-		-		-		-	-
Net Funds Available	 (244,542)		6,059,323		(1,165,738)		452,575	 7,286,858
Ending Balance	\$ 30,101,516	\$	30,346,058	\$	24,286,735	\$	25,452,473	\$ 24,999,898

For additional information regarding the City, please contact:

Diana Ortiz, RTA dortiz@GPTX.org Chief Financial Officer City of Grand Prairie 317 College Street Grand Prairie, Texas 75050 (972) 237-8090

or

Jim S. Sabonis jim.sabonis@firstsw.com First Southwest Company 325 N. St. Paul Street, Suite 800 Dallas, Texas 75201 (214) 953-4195

CITY OFFICIALS, STAFF AND CONSULTANTS

ELECTED OFFICIALS

ED OFFICIALS			
	Length of	Term	
	Service	Expires	Occupation
Charles England Mayor - At Large	19 Years	May 2013	Agent, State Farm Insurance
Mark Hepworth Place 1 - District 1	4 Years	May 2014	Managing Partner, S&P Investors, Inc.
Jim Swafford Place 2 - District 2 Mayor Pro-Tem	13 Years	May 2013	Retired Bank President
Bill Thorn Place 3 - District 3	6 Years	May 2014	Real Estate Broker
Richard Fregoe Place 4 - District 4	17 Years	May 2013	Retired Senior Executive U.S. Army/Air Force Exchange Service
Tony Shotwell Place 5 - District 5	16 Years	May 2012	Machinery Programmer, Rheaco, Inc
Ron Jensen Place 6 - District 6	9 Years	May 2012	President - Control Products Corporation
Ruthe Jackson Place 7 - At Large Deputy Mayor Pro-Tem	18 Years	May 2014	Co-owner, Jackson Vending Supply
Greg Giessner Place 8 - At Large	3 Years	May 2012	Agent, Farmers Insurance

SELECTED ADMINISTRATIVE STAFF

Name	Position	Length of Service In Grand Prairie	Total Municipal Government Experience
Tom Hart	City Manager	12 Years	36 Years
Anna Doll	Deputy City Manager	28 Years	29 Years
Tom Cox	Deputy City Manager	10 Years	20 Years
Andrew White	Assistant to City Manager	7 Years	11 Years
Don Postell	City Attorney	13 Years	26 Years
Cathy Dimaggio	City Secretary	11 Years	24 Years
Diana Ortiz, RTA	Chief Financial Officer	5 Years	25 Years
Kathleen Mercer	Budget Director	11 Years	13 Years
Ron McCuller	Public Works Director	14 Years	38 Years
Cathy Patrick, CPA, CIA	Internal Auditor	13 Years	18 Years
Tannie Camarata, CTP	Cash/Debt Manager	21 Years	21 Years
Li Jen Lee, CPA, CIA	Controller	4 Years	23 Years

CONSULTANTS AND ADVISORS

Auditors	
Bond Counsel	Fulbright & Jaworski L.L.P. Dallas, Texas
Financial Advisor	First Southwest Company Dallas, Texas

OFFICIAL STATEMENT

RELATING TO

\$30,115,000 CITY OF GRAND PRAIRIE, TEXAS GENERAL OBLIGATION REFUNDING AND IMPROVEMENT BONDS, SERIES 2011A

\$7,430,000

CITY OF GRAND PRAIRIE, TEXAS COMBINATION TAX AND REVENUE CERTIFICATES OF OBLIGATION, SERIES 2011A

INTRODUCTION

This Official Statement, which includes Schedule I and the Appendices hereto, provides certain information regarding the issuance of \$30,115,000 City of Grand Prairie, Texas, General Obligation Refunding and Improvement Bonds, Series 2011A (the "Bonds") and the \$7,430,000 City of Grand Prairie, Texas, Combination Tax and Revenue Certificates of Obligation, Series 2011A (the "Certificates"). Capitalized terms used in this Official Statement have the same meanings assigned to such terms in the respective ordinances adopted on the date of sale of the Obligations which authorized the issuance of the respective Obligations, except as otherwise indicated herein (the ordinance authorizing the issuance of the Bonds (the "Bond Ordinance") and the ordinance authorizing the issuance of the Certificates (the "Certificate Ordinance") are sometimes herein referred to jointly as the "Ordinances").

There follows in this Official Statement descriptions of the Obligations and certain information regarding the City of Grand Prairie, Texas (the "City") and its finances. All descriptions of documents contained herein are only summaries and are qualified in their entirety by reference to each such document. Copies of such documents may be obtained from the City's Financial Advisor, First Southwest Company, Dallas, Texas.

SEPARATE ISSUES... The Bonds and the Certificates are being offered concurrently by the City under a common Official Statement, and such Bonds and Certificates are hereinafter sometimes referred to collectively as the "Obligations". The Bonds and the Certificates are separate and distinct securities offerings being issued and sold independently except for the common Official Statement, and, while the Obligations share certain common attributes, each issue is separate from the other and should be reviewed and analyzed independently, including the type of obligation being offered, its terms for payment, the security for its payment, the rights of holders, and other features.

DESCRIPTION OF THE CITY... The City is a political subdivision and home rule municipal corporation of the State of Texas (the "State"), duly organized and existing under the laws of the State, including the City's Home Rule Charter. The City first adopted its Home Rule Charter in 1948. The City operates under a Council/Manager form of government with a City Council comprised of the Mayor and eight Council members who are elected for staggered three-year terms. The City Manager is the chief administrative officer for the City. Some of the services that the City provides are: public safety (police and fire protection), streets, water and sanitary sewer utilities, environmental health services, parks and recreation, public transportation, public facilities, planning and zoning, and general administrative services. The 1970 Census population for the City was 71,462, while the 2010 population was 175,396. The estimated population for 2011 is 175,960. The City covers approximately 80 square miles.

PLAN OF FINANCING

PURPOSE... The Bonds are being issued for the purpose of (i) refunding a portion of the City's outstanding debt (the "2011A Refunded Obligations"), as shown on Schedule I hereto, in order to lower the overall debt service requirements of the City, (ii) constructing and improving streets, (iii) public safety and (iv) paying costs of issuing the Bonds. See Schedule I for a detailed listing of the 2011A Refunded Obligations and their call dates.

The Certificates are being issued for the purpose of paying contractual obligations to be incurred for (i) constructing street improvements, including drainage, landscaping, curbs, gutters, sidewalks, signage, traffic signalization and street noise abatement incidental thereto and the acquisition of land and rights-of-way therefor, (ii) acquiring equipment for fire-fighting facilities, (iii) acquiring, constructing, improving and equipping the Municipal Court building, Betty Warmack Library, Veterans Park Event Center and City Hall and (iv) professional services rendered in connection therewith.

2011A REFUNDED OBLIGATIONS. . . The principal and interest due on the 2011A Refunded Obligations are to be paid on the scheduled interest payment dates and the redemption dates thereof from funds to be deposited pursuant to an escrow agreement (the "Escrow Agreement") between the City and The Bank of New York Mellon Trust Company, N.A., Dallas, Texas (the "Escrow Agent"). The Bond Ordinance provides that from the proceeds of the sale of the Bonds received from the Underwriters, together with other available funds of the City, the City will deposit with the Escrow Agent an amount which, together with the Federal Securities (defined below) purchased with a portion of the Bond proceeds and the interest to be earned on such Federal Securities, will be sufficient to accomplish the discharge and final payment of the 2011A Refunded Obligations on their redemption dates. Such funds will be held by the Escrow Agent in a special escrow account (the "Escrow Fund") and used to purchase direct obligations of the United States of America (the "Federal Securities"). Under the Escrow Agreement, the Escrow Fund is irrevocably pledged to the payment of the principal of and interest on the 2011A Refunded Obligations.

Grant Thornton LLP, a nationally recognized accounting firm, will verify at the time of delivery of the Bonds to the Underwriters the mathematical accuracy of the schedules that demonstrate the Federal Securities will mature and pay interest in such amounts which, together with uninvested funds, if any, in the Escrow Fund, will be sufficient to pay, when due, the principal of and interest on the 2011A Refunded Obligations. Such maturing principal of and interest on the Federal Securities will not be available to pay the Obligations (see "OTHER INFORMATION - Verification of Arithmetical and Mathematical Computations").

By the deposit of the Federal Securities and cash, if necessary, with the Escrow Agent pursuant to the Escrow Agreement, the City will have effected the defeasance of all of the 2011A Refunded Obligations in accordance with the law. It is the opinion of Bond Counsel that as a result of such defeasance and in reliance upon the report of Grant Thornton LLP, the 2011A Refunded Obligations will be outstanding only for the purpose of receiving payments from the Federal Securities and any cash held for such purpose by the Escrow Agent and such 2011A Refunded Obligations will not be deemed as being outstanding obligations of the City payable from taxes or other revenues nor for the purpose of applying any limitation on the issuance of debt.

In the Escrow Agreement, the City covenants to make timely deposits to the Escrow Fund, from lawfully available funds, of any additional amounts required to pay the principal of and interest on the 2011A Refunded Obligations, if for any reason, the cash balances on deposit or scheduled to be on deposit in the Escrow Fund are insufficient to make such payment.

USE OF BOND PROCEEDS.. Proceeds from the sale of the Bonds, together with the available funds of the City, are expected to be expended as follows:

SOURCES OF FUNDS:				
Par Amount of Bonds	\$30,115,000.00			
Net Premium	2,791,651.65			
Accrued Interest	73,482.50			
Transfer from City Funds	8,782,008.11			
TOTAL SOURCES:	\$41,762,142.26			
USES OF FUNDS:				
Total Underwriters' Discount	\$ 182,891.66			
Costs of Issuance	148,389.26			
Deposit Escrow Fund	40,791,283.84			
Deposit to Debt Service Fund	73,577.50			
Deposit to Project Fund	566,000.00			
TOTAL USES:	\$41,762,142.26			

USE OF CERTIFICATE PROCEEDS. . . Proceeds from the sale of the Certificates are expected to be expended as follows:

SOURCES OF FUNDS:	
Par Amount of Certificates	\$ 7,430,000.00
Net Original Issue Discount	(18,399.30)
Accrued Interest	13,475.15
TOTAL SOURCES:	\$ 7,425,075.85
USES OF FUNDS:	
Total Underwriters' Discount	\$ 50,180.39
Costs of Issuance	36,610.74
Deposit to Debt Service Fund	18,284.72
Deposit to Project Fund	7,320,000.00
TOTAL USES:	\$ 7,425,075.85

THE OBLIGATIONS

DESCRIPTION OF THE OBLIGATIONS. . . The Obligations are dated November 1, 2011 (the "Dated Date"), and are scheduled to mature on August 15 and February 15 in each of the years and in the amounts shown on page 2 hereof with regard to the Bonds and on February 15 in each of the years and in the amounts shown on page 4 hereof with regard to the Certificates. Interest on the Obligations will accrue from the Dated Date, will be computed on the basis of a 360-day year of twelve 30-day months, and will be payable on each February 15 and August 15 until maturity or prior redemption, commencing February 15, 2012. The definitive Obligations will be issued only in fully registered form in any integral multiple of \$5,000 for any one maturity and will be initially registered and delivered only to Cede & Co., the nominee of The Depository Trust Company, New York, New York ("DTC") pursuant to the Book-Entry-Only System described herein. **No physical delivery of the Obligations will be made to the beneficial owners thereof.** Principal of, premium, if any, and interest on the Obligations will be payable by the Paying Agent/Registrar to Cede & Co., which will make distribution of the amounts so paid to the participating members of DTC for subsequent payment to the beneficial owners of the Obligations. See "THE OBLIGATIONS - Book-Entry-Only System" herein.

Interest on the Obligations shall be paid to the registered owners appearing on the registration books of the Paying Agent/Registrar at the close of business on the Record Date (hereinafter defined), and such interest shall be paid (i) by check sent United States Mail, first class postage prepaid to the address of the registered owner recorded in the registration books of the Paying Agent/Registrar or (ii) by such other method, acceptable to the Paying Agent/Registrar requested by, and at the risk and expense of, the registered owner. Principal of the Obligations will be paid to the registered owner at their stated maturity or upon earlier redemption upon presentation to designated payment/transfer office of the Paying Agent/Registrar; provided, however, that so long as Cede & Co. (or other DTC nominee) is the registered owner of the Obligations, all payments will be made as described under "THE OBLIGATIONS - Book-Entry-Only System" herein. If the date for any payment on the Obligations shall be a Saturday, Sunday, a legal holiday or a day when banking institutions in the city where the designated payment/transfer office of the Paying Agent/Registrar is located are authorized to close, then the date for such payment shall be the next succeeding day which is not such a day, and payment on such date shall have the same force and effect as if made on the date payment was due.

AUTHORITY FOR ISSUANCE OF THE BONDS... The Bonds are being authorized and issued pursuant to the Constitution and general laws of the State, particularly Texas Government Code, Chapters 1207 and 1331, as amended, an election held on November 6, 2001 and passed by a majority of the participating voters and the Bond Ordinance.

AUTHORITY FOR ISSUANCE OF THE CERTIFICATES... The Certificates are being issued pursuant to the Constitution and general laws of the State, particularly Subchapter C of Chapter 271, Texas Local Government Code, as amended, and the Certificate Ordinance.

SECURITY AND SOURCE OF PAYMENT FOR THE BONDS. . . All taxable property within the City is subject to a continuing direct annual ad valorem tax levied by the City, within the limits prescribed by law, sufficient to provide for the payment of principal of and interest on the Bonds.

SECURITY AND SOURCE OF PAYMENT FOR THE CERTIFICATES... The Certificates are payable from a combination of (i) a continuing direct annual ad valorem tax levied by the City, within the limits prescribed by law, upon all taxable property within the City and (ii) a limited pledge of \$2,500 of the net revenues of the City's water and wastewater system, as provided in the Certificate Ordinance.

TAX RATE LIMITATION... All taxable property within the City is subject to the assessment, levy and collection by the City of a continuing, direct annual ad valorem tax sufficient to provide for the payment of principal of and interest on all ad valorem tax debt within the limits prescribed by law. Article XI, Section 5, of the Texas Constitution is applicable to the City, and limits its

maximum ad valorem tax rate to \$2.50 per each \$100 of Taxable Assessed Valuation for all City purposes. The Home Rule Charter of the City adopts the constitutionally authorized maximum tax rate of \$2.50 per each \$100 of Taxable Assessed Valuation. Administratively, the Attorney General of the State of Texas will permit allocation of \$1.50 of the \$2.50 maximum tax rate for all general obligation debt, based on 90% tax collection rate as calculated at the time of issuance.

OPTIONAL REDEMPTION OF THE OBLIGATIONS... The City reserves the right, at its option, to redeem Obligations having stated maturities on and after February 15, 2021, in whole or in part in principal amounts of \$5,000 or any integral multiple thereof, on February 15, 2020, or any date thereafter, at the par value thereof plus accrued interest to the date of redemption. If less than all of the Obligations are to be redeemed, the City may select the maturities of the Obligations to be redeemed. If less than all of the Obligations of any maturity are to be redeemed, the Paying Agent/Registrar (or DTC while the Obligations are in Book-Entry-Only form) shall determine by lot the Obligations, or portions thereof, within such maturity to be redeemed. If an Obligation (or any portion of the principal sum thereof) shall have been called for redemption and notice of such redemption shall have been given, such Obligation (or the principal amount thereof to be redeemed) shall become due and payable on such redemption date and interest thereon shall cease to accrue from and after the redemption date, provided funds for the payment of the redemption price and accrued interest thereon are held by the Paying Agent/Registrar on the redemption date.

NOTICE OF REDEMPTION... Not less than 30 days prior to a redemption date for the Obligations, the City shall cause a notice of redemption to be sent by United States mail, first class, postage prepaid, to the registered owners of the Obligations to be redeemed, in whole or in part, at the address of each registered owner appearing on the registration books of the Paying Agent/Registrar at the close of business on the business day next preceding the date of mailing such notice. ANY NOTICE SO MAILED SHALL BE CONCLUSIVELY PRESUMED TO HAVE BEEN DULY GIVEN, WHETHER OR NOT THE REGISTERED OWNER RECEIVES SUCH NOTICE. NOTICE HAVING BEEN SO GIVEN, THE OBLIGATIONS CALLED FOR REDEMPTION SHALL BECOME DUE AND PAYABLE ON THE SPECIFIED REDEMPTION DATE, AND NOTWITHSTANDING THAT ANY OBLIGATION OR PORTION THEREOF HAS NOT BEEN SURRENDERED FOR PAYMENT, INTEREST ON SUCH OBLIGATION OR PORTION THEREOF SHALL CEASE TO ACCRUE.

With respect to any optional redemption of the Obligations, unless moneys sufficient to pay the principal of and premium, if any, and interest on the Obligations to be redeemed shall have been received by the Paying Agent/Registrar prior to the giving of such notice of redemption, such notice may state that said redemption is conditional upon the receipt of such moneys by the Paying Agent/Registrar on or prior to the date fixed for such redemption, or upon the satisfaction of any prerequisites set forth in such notice of redemption; and, if sufficient moneys are not received, such notice shall be of no force and effect, the City shall not redeem such Obligations and the Paying Agent/Registrar shall give notice, in the manner in which the notice of redemption was given, to the effect that the Obligations have not been redeemed.

DEFEASANCE... The Ordinances provide for the defeasance of the Bonds or the Certificates, as the case may be, when the payment of the principal of and premium, if any, on the Bonds or the Certificates, as the case may be, plus interest thereon to the due date thereof (whether such due date be by reason of maturity, redemption or otherwise), is provided by irrevocably depositing with the Paying Agent/Registrar, or other authorized escrow agent, in trust (1) money sufficient to make such payment or (2) Government Securities to mature as to principal and interest in such amounts and at such times to insure the availability, without reinvestment, of sufficient money to make such payment, and all necessary and proper fees, compensation and expenses of the paying agent for the Bonds or the Certificates, as the case may be. The Ordinances provide that "Government Securities" means (a) direct, noncallable obligations of the United States of America, including obligations that are unconditionally guaranteed by the United States of America, (b) noncallable obligations of an agency or instrumentality of the United States of America, including obligations that are unconditionally guaranteed or insured by the agency or instrumentality and that, on the date of their acquisition or purchase by the City, are rated as to investment quality by a nationally recognized investment rating firm not less than "AAA" or its equivalent, (c) noncallable obligations of a state or an agency or a county, municipality, or other political subdivision of a state that have been refunded and that, on the date of their acquisition or purchase by the City, are rated as to investment quality by a nationally recognized investment rating firm not less than "AAA" or its equivalent, and (d) any other then authorized securities or obligations that may be used to defease obligations such as the Obligations under applicable laws of the State of Texas. The City has the right, subject to satisfying the requirements of (1) and (2) above, to substitute other Government Securities for the Government Securities originally deposited, to reinvest the uninvested moneys on deposit for such defeasance and to withdraw for the benefit of the City moneys in excess of the amount required for such defeasance.

There is no assurance that the current law will not be changed in a manner which would permit investments other than those described above to be made with amounts deposited to defease the Obligations. Because the Ordinances do not contractually limit such investments, registered owners may be deemed to have consented to defeasance with such other investments, notwithstanding the fact that such investments may not be of the same investment quality as those currently permitted under State law. There is no assurance that the ratings for U.S. Treasury securities used as Government Securities or that for any other Government Security will be maintained at any particular rating category.

Upon such deposit as described above, the applicable Obligations shall no longer be regarded to be outstanding or unpaid. After firm banking and financial arrangements for the discharge and final payment of the Obligations have been made as described above, all rights of the City to initiate proceedings to call the Obligations for redemption or take any other action amending the terms of the Obligations are extinguished; provided, however, that the right to call the Obligations for redemption is not

extinguished if the City: (i) in the proceedings providing for the firm banking and financial arrangements, expressly reserves the right to call the Obligations for redemption; (ii) gives notice of the reservation of that right to the owners of the Obligations immediately following the making of the firm banking and financial arrangements; and (iii) directs that notice of the reservation be included in any redemption notices that it authorizes.

AMENDMENTS. . .The City may, without the consent of or notice to any Holders of the Bonds or the Certificates, from time to time and at any time, amend the Bond Ordinance or the Certificate Ordinance in any manner not detrimental to the interests of the Holders of the Bonds or the Certificates, as applicable, including the curing of any ambiguity, inconsistency, or formal defect or omission therein. In addition, the City may, with the written consent of Holders of a majority in aggregate principal amount of the Bonds or Certificates, as applicable, then Outstanding, amend, add to, or rescind any of the provisions of the Bond Ordinance or Certificate Ordinance; provided that, without the consent of all Holders of Outstanding Bonds or Certificates, as applicable, no such amendment, addition, or rescission shall (1) extend the time or times of payment of the principal of, premium, if any, and interest on the Obligations, reduce the principal amount thereof, the redemption price, or the rate of interest thereon, or in any other way modify the terms of payment of the principal of, premium, if any, or interest on the Obligations, (2) give any preference to any Bond or Certificates, as applicable, required to be held by Holders for consent to any such amendment, addition, or rescission.

BOOK-ENTRY-ONLY SYSTEM... This section describes how ownership of the Obligations is to be transferred and how the principal of, premium, if any and interest on the Obligations are to be paid to and credited by DTC while the Obligations are registered in its nominee name. The information in this section concerning DTC and the Book-Entry-Only System has been provided by DTC for use in disclosure documents such as this Official Statement. The City believes the source of such information to be reliable, but takes no responsibility for the accuracy or completeness thereof.

The City cannot and does not give any assurance that (1) DTC will distribute payments of debt service on the Obligations, or redemption or other notices, to DTC Participants, (2) DTC Participants or others will distribute debt service payments paid to DTC or its nominee (as the registered owner of the Obligations), or redemption or other notices, to the Beneficial Owners, or that they will do so on a timely basis, or (3) DTC will serve and act in the manner described in this Official Statement. The current rules applicable to DTC are on file with the Securities and Exchange Commission, and the current procedures of DTC to be followed in dealing with DTC Participants are on file with DTC.

DTC will act as securities depository for the Obligations. The Obligations will be issued as fully-registered securities registered in the name of Cede & Co. (DTC's partnership nominee). One fully-registered certificate will be issued for each maturity of the Obligations in the aggregate principal amount of each such maturity and will be deposited with DTC.

DTC, the world's largest securities depository, is a limited-purpose trust company organized under the New York Banking Law, a "banking organization" within the meaning of the New York Banking Law, a member of the Federal Reserve System, a "clearing corporation" within the meaning of the New York Uniform Commercial Code, and a "clearing agency" registered pursuant to the provisions of Section 17A of the Securities Exchange Act of 1934. DTC holds and provides asset servicing for over 3.5 million issues of U.S. and non-U.S. equity issues, corporate and municipal debt issues, and money market instruments (from over 100 countries) that DTC's participants ("Direct Participants") deposit with DTC. DTC also facilitates the post-trade settlement among Direct Participants of sales and other securities transactions in deposited securities, through electronic computerized book-entry transfers and pledges between Direct Participants' accounts. This eliminates the need for physical movement of securities certificates. Direct Participants include both U.S. and non-U.S. securities brokers and dealers, banks, trust companies, clearing corporations, and certain other organizations. DTC is a wholly-owned subsidiary of The Depository Trust & Clearing Corporation ("DTCC"). DTCC is the holding company for DTC, National Securities Clearing Corporation and Fixed Income Clearing Corporation, all of which are registered clearing agencies. DTCC is owned by the users of its regulated subsidiaries. Access to the DTC system is also available to others such as both U.S. and non-U.S. securities brokers and dealers, banks, trust companies, and clearing corporations that clear through or maintain a custodial relationship with a Direct Participant, either directly or indirectly ("Indirect Participants"). DTC has Standard & Poor's rating of: AA+. The DTC Rules applicable to its Participants are on file with the Securities and Exchange Commission. More information about DTC can be found at www.dtcc.com and www.dtc.org.

Purchases of Obligations under the DTC system must be made by or through DTC Participants, which will receive a credit for such purchases on DTC's records. The ownership interest of each actual purchaser of each Obligation ("Beneficial Owner") is in turn to be recorded on the Direct or Indirect Participants' records. Beneficial Owners will not receive written confirmation from DTC of their purchase, but Beneficial Owners are expected to receive written confirmations providing details of the transaction, as well as periodic statements of their holdings, from the Direct or Indirect Participant through which the Beneficial Owner entered into the transaction. Transfers of ownership interest in the Obligations are to be accomplished by entries made on the books of Participants acting on behalf of Beneficial Owners. Beneficial Owners will not receive certificates representing their ownership interests in the Obligations, except in the event that use of the book-entry system described herein is discontinued.

To facilitate subsequent transfers, all Obligations deposited by Direct Participants with DTC are registered in the name of DTC's partnership nominee, Cede & Co., or such other name as may be requested by an authorized representative of DTC. The deposit of Obligations with DTC and their registration in the name of Cede & Co. or such other DTC nominee do not affect any change in beneficial ownership. DTC has no knowledge of the actual Beneficial Owners of the Obligations; DTC's records reflect only the identity of the Direct Participants to whose accounts such Obligations are credited, which may or may not be the Beneficial Owners. The Direct and Indirect Participants will remain responsible for keeping account of their holdings on behalf of their customers.

Conveyance of notices and other communications by DTC to Direct Participants, by Direct Participants to Indirect Participants, and by Direct Participants and Indirect Participants to Beneficial Owners will be governed by arrangements among them, subject to any statutory or regulatory requirements as may be in effect from time to time. Beneficial Owners of Obligations may wish to take certain steps to augment the transmission to them of notices of significant events with respect to the Obligations, such as redemptions, tenders, defaults, and proposed amendments to the Obligation documents. For example, Beneficial Owners of Obligations may wish to ascertain that the nominee holding the Obligations for their benefit has agreed to obtain and transmit notices to Beneficial Owners. In the alternative, Beneficial Owners may wish to provide their names and addresses to the registrar and request that copies of notices be provided directly to them.

Redemption notices shall be sent to DTC. If less than all of the Obligations within a maturity are being redeemed, DTC's practice is to determine by lot the amount of the interest of each Direct Participant in such maturity to be redeemed.

Neither DTC nor Cede & Co. (nor any other DTC nominee) will consent or vote with respect to the Obligations, unless authorized by a Direct Participant in accordance with DTC's Procedures. Under its usual procedures, DTC mails an Omnibus Proxy to the City as soon as possible after the Record Date (hereinafter defined). The Omnibus Proxy assigns Cede & Co.'s consenting or voting rights to those Direct Participants to whose accounts the Obligations are credited on the Record Date (identified in a listing attached to the Omnibus Proxy).

Redemption proceeds and principal and interest payments on the Obligations will be made to Cede & Co. or such other nominee as may be requested by an authorized representative of DTC. DTC's practice is to credit Direct Participants' accounts upon DTC's receipt of funds and corresponding detail information from the City or the Paying Agent/Registrar, on payable date in accordance with their respective holdings shown on DTC's records. Payments by Participants to Beneficial Owners will be governed by standing instructions and customary practices, as is the case with securities held for the accounts of customers in bearer form or registered in "street name," and will be the responsibility of such Participant and not of DTC nor its nominee, the Paying Agent/Registrar or the City, subject to any statutory or regulatory requirements as may be in effect from time to time. Payment of redemption proceeds and principal and interest to Cede & Co. (or such other nominee as may be requested by an authorized representative of DTC) is the responsibility of the City or the Paying Agent/Registrar, disbursement of such payments to Direct Participants shall be the responsibility of DTC, and disbursement of such payments to the Beneficial Owners shall be the responsibility of Direct and Indirect Participants.

DTC may discontinue providing its services as securities depository with respect to one or both series of the Obligations at any time by giving reasonable notice to the City or Paying Agent/Registrar. Under such circumstances, in the event that a successor securities depository is not obtained, Obligations are required to be printed and delivered.

The City may decide to discontinue use of the system of book-entry transfers through DTC (or a successor securities depository). In that event, Obligation certificates will be printed and delivered.

Effect of Termination of Book-Entry-Only System...In the event that the Book-Entry-Only System is discontinued, printed Obligation certificates will be issued to the holders and the Obligations will be subject to transfer, exchange and registration provisions as set forth in the Ordinances and summarized under "THE OBLIGATIONS - Transfer, Exchange and Registration" herein.

Use of Certain Terms in Other Sections of this Official Statement. In reading this Official Statement it should be understood that while the Obligations are in the Book-Entry-Only System, references in other sections of this Official Statement to registered owners should be read to include the person for which the Participant acquires an interest in the Obligations, but (i) all rights of ownership must be exercised through DTC and the Book-Entry-Only System, and (ii) except as described above, notices that are to be given to registered owners under the Ordinances will be given only to DTC.

Information concerning DTC and the Book-Entry-Only System has been obtained from DTC and is not guaranteed as to accuracy or completeness by, and is not to be construed as a representation by the City, the Financial Advisor or the Underwriters.

PAYING AGENT/REGISTRAR... The initial Paying Agent/Registrar is The Bank of New York Mellon Trust Company, N.A., Dallas, Texas. In the Ordinances, the City retains the right to replace the Paying Agent/Registrar. The City covenants to maintain and provide a Paying Agent/Registrar at all times until the Obligations are duly paid, and any successor Paying Agent/Registrar shall be a bank, trust company, financial institution or other entity duly qualified and legally authorized to serve as and perform the duties and services of Paying Agent/Registrar for the Obligations. Upon any change in the Paying

Agent/Registrar for the Obligations, the City agrees to promptly cause a written notice thereof to be sent to each registered owner of the Obligations by United States mail, first class, postage prepaid, which notice shall also give the address of the new Paying Agent/Registrar.

TRANSFER, EXCHANGE AND REGISTRATION... In the event the Book-Entry-Only System should be discontinued with respect to the Bonds or the Certificates, printed Bonds or Certificates, as the case may be, will be delivered to the registered owners thereof, and thereafter the Bonds or Certificates, as the case may be, may be transferred and exchanged on the registration books of the Paying Agent/Registrar only upon presentation and surrender to the Paying Agent/Registrar, and such transfer or exchange shall be without expense or service charge to the registered owner, except for any tax or other governmental charges required to be paid with respect to such registration, exchange and transfer. Obligations may be assigned by the execution of an assignment form on the respective Obligations or by other instrument of transfer and assignment acceptable to the Paying Agent/Registrar. New Obligations will be delivered by the Paying Agent/Registrar, in lieu of the Obligations being transferred or exchanged, at the designated office of the Paying Agent/Registrar, or sent by United States mail, first class, postage prepaid, to the new registered owner or his designee. To the extent possible, new Obligations issued in an exchange or transfer of Obligations will be delivered to the registered owner or assignee of the registered owner in not more than three business days after the receipt of the Obligations to be canceled, and the written instrument of transfer or request for exchange duly executed by the registered owner or his duly authorized agent, in form satisfactory to the Paying Agent/Registrar. New Obligations registered and delivered in an exchange or transfer shall be in any integral multiple of \$5,000 for any one maturity and for a like aggregate principal amount as the Obligations surrendered for exchange or transfer. See "THE OBLIGATIONS - Book-Entry-Only System" herein for a description of the system to be utilized initially in regard to ownership and transferability of the Obligations. Neither the City nor the Paving Agent/Registrar shall be required to transfer or exchange any Obligation called for redemption, in whole or in part, within 45 days of the date fixed for redemption; provided, however, such limitation on transfer shall not be applicable to an exchange by the registered owner of the uncalled balance of an Obligation.

RECORD DATE FOR INTEREST PAYMENT... The record date ("Record Date") for the interest payable on the Obligations on any interest payment date means the close of business on the last business day of the preceding month.

In the event of a non-payment of interest on a scheduled payment date, and for 30 days thereafter, a new record date for such interest payment (a "Special Record Date") will be established by the Paying Agent/Registrar, if and when funds for the payment of such interest have been received from the City. Notice of the Special Record Date and of the scheduled payment date of the past due interest (which shall be 15 days after the Special Record Date) shall be sent at least five business days prior to the Special Record Date by United States mail, first class postage prepaid, to the address of each registered owner of an Obligation appearing on the registration books of the Paying Agent/Registrar at the close of business on the last business day next preceding the date of mailing of such notice.

OBLIGATIONHOLDERS' REMEDIES. . . If the City defaults in the payment of principal, interest or redemption price, as applicable, on the Obligations when due, or if it fails to make payments into any fund or funds created in the Ordinances, or defaults in the observation or performance of any other covenants, conditions or obligations set forth in the Ordinances, the registered owners may seek a writ of mandamus to compel City officials to carry out their legally imposed duties with respect to the Obligations if there is no other available remedy at law to compel performance of the Obligations or the Ordinances and the City's obligations are not uncertain or disputed. The issuance of a writ of mandamus is controlled by equitable principles, and rests with the discretion of the court, but may not be arbitrarily refused. There is no acceleration of maturity of the Obligations in the event of default and, consequently, the remedy of mandamus may have to be relied upon from year to year. The Ordinances do not provide for the appointment of a trustee to represent the interest of the holders of the Obligations upon any failure of the City to perform in accordance with the terms of the Ordinances, or upon any other condition and, accordingly, all legal actions to enforce such remedies would have to be undertaken at the initiative of, and be financed by, the registered owners. On June 30, 2006, the Texas Supreme Court ruled in Tooke v. City of Mexia, 197 S.W.3d 325 (Tex. 2006) that a waiver of sovereign immunity in a contractual dispute must be provided for by statute in "clear and unambiguous" language. Because it is unclear whether the Texas legislature has effectively waived the City's sovereign immunity from a suit for money damages, holders of the Obligations may not be able to bring such a suit against the City for breach of the Obligations or the covenants in the Ordinances. Even if a judgment against the City could be obtained, it could not be enforced by direct levy and execution against the City's property. Further, the registered owners cannot themselves foreclose on property within the City or sell property within the City to enforce the tax lien on taxable property to pay the principal of and interest on the Obligations. Furthermore, the City is eligible to seek relief from its creditors under Chapter 9 of the U.S. Bankruptcy Code ("Chapter 9"). Although Chapter 9 provides for the recognition of a security interest represented by a specifically pledged source of revenues, the pledge of ad valorem taxes in support of a general obligation of a bankrupt entity is not specifically recognized as a security interest under Chapter 9. Chapter 9 also includes an automatic stay provision that would prohibit, without Bankruptcy Court approval, the prosecution of any other legal action by creditors or holders of the Obligations of an entity which has sought protection under Chapter 9. Therefore, should the City avail itself of Chapter 9 protection from creditors, the ability to enforce would be subject to the approval of the Bankruptcy Court (which could require that the action be heard in Bankruptcy Court instead of other federal or state court); and the Bankruptcy Code provides for broad discretionary powers of a Bankruptcy Court in administering any proceeding brought before it. The opinions of Bond Counsel will note that all opinions relative to the enforceability of the Ordinances and the Obligations are qualified with respect to the customary rights of debtors relative to their creditors.

TAX INFORMATION

AD VALOREM TAX LAW... The appraisal of property within the City is the responsibility of the Dallas Central Appraisal District, the Tarrant Appraisal District and the Ellis County Appraisal District (collectively the "Appraisal District"). Excluding agricultural and open-space land, which may be taxed on the basis of productive capacity, the Appraisal District is required under V.T.C.A., Title 1, Tax Code, as amended (the "Property Tax Code"), to appraise all property within the Appraisal District on the basis of 100% of its market value and is prohibited from applying any assessment ratios. In determining the market value of property, different methods of appraisal may be used, including the cost method of appraisal, the income method of appraisal and the market data comparison method of appraisal, and the method considered most appropriate by the chief appraiser is to be used. Effective January 1, 2010, State law requires the appraised value of a residence homestead to be based solely on the property's value as a residence homestead, regardless of whether residential use is considered to be the highest and best use of the property. State law further limits the appraised value of a residence homestead for a tax year to an amount not to exceed the lesser of (1) the property's market value for the most recent tax year in which the market value was determined by the appraisal office or (2) the sum of (a) 10% of the property's appraised value for the preceding tax year, plus (b) the property's appraised value for the preceding tax year, plus (c) the market value of all new improvements to the property. The value placed upon property within the Appraisal District is subject to review by an Appraisal Review Board within each Appraisal District, consisting of members appointed by the Board of Directors of each respective Appraisal District. Each respective Appraisal District is required to review the value of property within each respective Appraisal District at least every three years. The City may require annual review at its own expense, and is entitled to challenge the determination of appraised value of property within the City by petition filed with the appropriate Appraisal Review Board.

Reference is made to the Property Tax Code for identification of property subject to taxation; property exempt or which may be exempted from taxation, if claimed; the appraisal of property for ad valorem taxation purposes; and the procedures and limitations applicable to the levy and collection of ad valorem taxes.

Article VIII of the State Constitution ("Article VIII") and State law provide for certain exemptions from property taxes, the valuation of agricultural and open-space lands at productivity value, and the exemption of certain personal property from ad valorem taxation.

Under Section 1-b, Article VIII, and State law, the governing body of a political subdivision, at its option, may grant an exemption of not less than \$3,000 of the market value of the residence homestead of persons 65 years of age or older and the disabled from all ad valorem taxes thereafter levied by the political subdivision. Once authorized, such exemption may be repealed or decreased or increased in amount (i) by the governing body of the political subdivision or (ii) by a favorable vote of a majority of the qualified voters at an election called by the governing body of the political subdivision, which election must be called upon receipt of a petition signed by at least 20% of the number of qualified voters who voted in the preceding election of the political subdivision. In the case of a decrease, the amount of the exemption may not be reduced to less than \$3,000 of the market value.

The surviving spouse of an individual who qualifies for the foregoing exemption for the residence homestead of a person 65 or older (but not the disabled) is entitled to an exemption for the same property in an amount equal to that of the exemption for which the deceased spouse qualified if (i) the deceased spouse died in a year in which the deceased spouse qualified for the exemption, (ii) the surviving spouse was at least 55 years of age at the time of the death of the individual's spouse and (iii) the property was the residence homestead of the surviving spouse when the deceased spouse died and remains the residence homestead of the surviving spouse.

In addition to any other exemptions provided by the Property Tax Code, the governing body of a political subdivision, at its option, may grant an exemption of up to 20% of the market value of residence homesteads, with a minimum exemption of \$5,000

In the case of residence homestead exemptions granted under Section 1-b, Article VIII, ad valorem taxes may continue to be levied against the value of homesteads exempted where ad valorem taxes have previously been pledged for the payment of debt if cessation of the levy would impair the obligation of the contract by which the debt was created.

State law and Section 2, Article VIII, mandate an additional property tax exemption for disabled veterans or the surviving spouse or children of a deceased veteran who died while on active duty in the armed forces. The exemption applies to either real or personal property with the amount of assessed valuation exempted ranging from \$5,000 a maximum of \$12,000; provided, however, that beginning in the 2009 tax year, a disabled veteran who receives from the from the United States Department of Veterans Affairs or its successor 100 percent disability compensation due to a service-connected disability and a rating of 100 percent disabled or of individual unemployability is entitled to an exemption from taxation of the total appraised value of the veteran's residence homestead. Furthermore, subject to the approval by the voters at the November 8, 2011 election of Senate Joint Resolution 14, effective January 1, 2012, surviving spouses of a deceased veteran who had received a disability rating of 100% will be entitled to receive a residential homestead exemption equal to the exemption received by the deceased spouse until such surviving spouse remarries.

Under Article VIII and State law, the governing body of a county, municipality, or junior college district may freeze the total amount of ad valorem taxes levied on the residence homestead of a disabled person or persons 65 years of age or older to the amount of taxes imposed in the year such residence qualified for such exemption. Also, upon receipt of a petition signed by five percent of the registered voters of the county, municipality, or junior college district, an election must be held to determine by majority vote whether to establish such a limitation on taxes paid on residence homesteads of persons 65 years of age or who are disabled. Upon providing for such exemption, such freeze on ad valorem taxes is transferable to a different residence homestead. Also, a surviving spouse of a taxpayer who qualifies for the freeze on ad valorem taxes is entitled to the same exemption so long as the property was the residence homestead of the surviving spouse when the deceased spouse died and remains the residence homestead of the surviving spouse was at least 55 years of age at the time of the death of the individual's spouse. If improvements (other than repairs or improvements required to comply with governmental requirements) are made to the property, the value of the improvements is taxed at the then current tax rate, and the total amount of taxes imposed is increased to reflect the new improvements with the new amount of taxes then serving as the ceiling on taxes for the following years. Once established, the tax rate limitation may not be repealed or rescinded.

Article VIII provides that eligible owners of both agricultural land (Section 1-d) and open-space land (Section 1-d-1), including open-space land devoted to farm or ranch purposes or open-space land devoted to timber production, may elect to have such property appraised for property taxation on the basis of its productive capacity. The same land may not be qualified under both Sections 1-d and 1-d-1.

Nonbusiness personal property, such as automobiles or light trucks, are exempt from ad valorem taxation unless the governing body of a political subdivision elects to tax this property. Boats owned as nonbusiness property are exempt from ad valorem taxation.

Article VIII, Section 1-j, provides for "freeport property" to be exempted from ad valorem taxation. Freeport property is defined as goods detained in Texas for 175 days or less for the purpose of assembly, storage, manufacturing, processing or fabrication. Decisions to continue to tax may be reversed in the future; decisions to exempt freeport property are not subject to reversal.

Effective for tax years 2008 and thereafter, Article VIII, Section 1-n of the Texas Constitution provides for an exemption from taxation for "goods-in-transit," which are defined as personal property acquired or imported into the State and transported to another location inside or outside the State within 175 days of the date the property was acquired or imported into the State. The exemption excludes oil, natural gas, petroleum products, aircraft and special inventory, including motor vehicle, vessel and outboard motor, heavy equipment and manufactured housing inventory. After holding a public hearing, a taxing unit may take action by January 1 of the year preceding a tax year to tax goods-in-transit during the following year. A taxpayer may obtain only a freeport exemption or a goods-in-transit exemption, but not both, for items of personal property.

A city or a county may utilize tax increment financing ("TIF"), pursuant to the Tax Increment Financing Act, Texas Tax Code, Chapter 311, to encourage development and redevelopment within a designated reinvestment zone. Taxes collected from increases in valuation above the base value (the "captured appraised value") by each taxing unit that levies ad valorem taxes on real property in the reinvestment zone may be used to pay costs of infrastructure or other public improvements in the reinvestment zone and to supplement or act as a catalyst for private development in the defined area of the reinvestment zone. The tax increment base value for a taxing unit is the total appraised value of all real property taxable by the taxing unit and located in the reinvestment zone as of January 1 of the year in which the city created the reinvestment zone. Each taxing unit can choose to dedicate all, any portion or none of its taxes collected from the captured appraised value to the costs of improvements in the reinvestment zone. The amount of a taxing unit's tax increment for a year is the amount of property taxes levied by the taxing unit for that year on the captured appraised value of real property taxable by the taxing unit and located in the reinvestment zone, multiplied by the taxing unit's percentage level of participation.

The City also may enter into tax abatement agreements to encourage economic development. Under the agreements, a property owner agrees to construct certain improvements on its property. The City in turn, agrees not to levy a tax on all or part of the increased value attributable to the improvements until the expiration of the agreement. The abatement agreement could last for a period of up to 10 years.

The City is also authorized, pursuant to Chapter 380, Texas Local Government Code, as amended ("Chapter 380"), to establish programs to promote state or local economic development and to stimulate business and commercial activity in the City. In accordance with a program established pursuant to Chapter 380, the City may make loans or grants of public funds for economic development purposes, however no obligations secured by ad valorem taxes may be issued for such purposes unless approved by voters of the City. The City may contract with the federal government, the State, another political subdivision, a nonprofit organization or any other entity, including private entities, for the administration of such a program.

EFFECTIVE TAX RATE AND ROLLBACK TAX RATE... By each September 1 or as soon thereafter as practicable, the City Council adopts a tax rate per \$100 taxable value for the current year. The City Council will be required to adopt the annual tax rate for the City before the later of September 30 or the 60^{th} day after the date the certified appraisal roll is received by the City. If the City Council does not adopt a tax rate by such required date the tax rate for that tax year is the lower of the effective tax rate calculated for that tax year or the tax rate adopted by the City for the preceding tax year. The tax rate consists of two components: (1) a rate for funding of maintenance and operation expenditures, and (2) a rate for debt service.

Under the Property Tax Code, the City must annually calculate and publicize its "effective tax rate" and "rollback tax rate". A tax rate cannot be adopted by the City Council that exceeds the lower of the rollback tax rate or the effective tax rate until two public hearings are held on the proposed tax rate following a notice of such public hearings (including the requirement that

notice be posted on the City's website if the City owns, operates or controls an internet website and public notice be given by television if the City has free access to a television channel) and the City Council has otherwise complied with the legal requirements for the adoption of such tax rate. If the adopted tax rate exceeds the rollback tax rate the qualified voters of the City by petition may require that an election be held to determine whether or not to reduce the tax rate adopted for the current year to the rollback tax rate.

"Effective tax rate" means the rate that will produce last year's total tax levy (adjusted) from this year's total taxable values (adjusted). "Adjusted" means lost values are not included in the calculation of last year's taxes and new values are not included in this year's taxable values.

"Rollback tax rate" means the rate that will produce last year's maintenance and operation tax levy (adjusted) from this year's values (adjusted) multiplied by 1.08 plus a rate that will produce this year's debt service from this year's values (unadjusted) divided by the anticipated tax collection rate.

The Property Tax Code provides that certain cities and counties in the State may submit a proposition to the voters to authorize an additional one-half cent sales tax on retail sales of taxable items. If the additional tax is levied, the effective tax rate and the rollback tax rate calculations are required to be offset by the revenue that will be generated by the sales tax in the current year.

Reference is made to the Property Tax Code for definitive requirements for the levy and collection of ad valorem taxes and the calculation of the various defined tax rates.

PROPERTY ASSESSMENT AND TAX PAYMENT... Property within the City is generally assessed as of January 1 of each year. Business inventory may, at the option of the taxpayer, be assessed as of September 1. Oil and gas reserves are assessed on the basis of a valuation process which uses an average of the daily price of oil and gas for the prior year. Taxes become due October 1 of the same year, and become delinquent on February 1 of the following year. Taxpayers 65 years old or older are permitted by State law to pay taxes on homesteads in four installments with the first due on February 1 of each year and the final installment due on August 1.

PENALTIES AND INTEREST. . . Charges for penalty and interest on the unpaid balance of delinquent taxes are made as follows:

	Cumulative	Cumulative	
Month	Penalty	Interest (1)	Total
February	6%	1%	7%
March	7	2	9
April	8	3	11
May	9	4	13
June	10	5	15
July	32 (2)	6	38

(1) Interest continues to accrue after July 1 at the rate of 1% per month until paid.

(2) Includes an amount of up to 20% which may be assessed after July 1 to defray attorney expenses. Since 1987, the City has employed an outside attorney to collect its delinquent ad valorem taxes.

After July, penalty remains at 12%, and interest accrues at a rate of one percent (1%) for each month or portion of a month the tax remains unpaid. A delinquent tax continues to accrue interest as long as the tax remains unpaid, regardless of whether a judgment for the delinquent tax has been rendered. The purpose of imposing such interest penalty is to compensate the taxing unit for revenue lost because of the delinquency. In addition, if an account is delinquent in July, an attorney's collection fee of up to 20% may be added to the total tax, penalty and interest charge. Under certain circumstances, taxes which become delinquent on the homestead of a taxpayer 65 years old or older incur a penalty of 8% per annum with no additional penalties or interest assessed. In general, property subject to the City's lien may be sold, in whole or in parcels, pursuant to court order to collect the amounts due. Federal law does not allow for the collection of penalty and interest against an estate in bankruptcy. Federal bankruptcy law provides that an automatic stay of action by creditors and other entities, including governmental units, goes into effect with the filing of any petition in bankruptcy. The automatic stay prevents governmental units from foreclosing on property and prevents liens for post-petition taxes from attaching to property and obtaining secured creditor status unless, in either case, an order lifting the stay is obtained from the bankruptcy court. In many cases post-petition taxes are paid as an administrative expense of the estate in bankruptcy or by order of the bankruptcy court.

CITY APPLICATION OF TAX CODE... The City grants an exemption to the market value of the residence homestead of persons 65 years of age or older of \$45,000; the disabled are also granted an exemption of \$30,000.

The City has granted an additional exemption of 1% of the market value of residence homesteads; minimum exemption of \$5,000.

See Table 1 for a listing of the amounts of the exemptions described above.

The City has adopted the tax freeze for citizens who are disabled or are 65 years of age or older, which became a local option and subject to local referendum on January 1, 2004.

Ad valorem taxes are not levied by the City against the exempt value of residence homesteads for the payment of debt.

The City does not tax nonbusiness personal property; and Dallas County collects taxes for the City by contract.

The City does permit split payments, and discounts are not allowed.

The City does not tax freeport property.

The City does not collect the additional one-half cent sales tax for reduction of ad valorem taxes.

The City has adopted partial tax abatement guidelines. The City granted partial tax abatements to eleven companies.

TABLE 1 - VALUATION, EXEMPTIONS AND GENERAL OBLIGATION DEBT

2011/2012 Market Valuation Established by the Appraisal District (excluding totally exempt property)		\$1	1,421,856,650
Less Exemptions/Reductions at 100% Market Value:			
Homestead	\$ 156,016,489		
Over 65 & Disabled	275,716,360		
Disabled Veterans	26,511,146		
Agricultural Use Reductions	80,695,791		
Non-Taxable/Totally Exempt	681,350,546		
Tax Abatement	28,670,461		
Freeport	641,412,998		
Under \$500	3,348,122		
Pollution Control	31,160		
Com HSE DEV	17,261,197		
Capped Value Loss	64,653,280		
Foreign Trade Zone	3,247,549		1,978,915,099
2011/2012 Taxable Assessed Valuation		\$	9,442,941,551
General Obligation Debt Payable from Ad Valorem Taxes as of 10/15/2011			
General Obligation Bonds and Certificates of Obligation ⁽¹⁾	\$ 209,865,000		
The Bonds	30,115,000		
The Certificates	7,430,000		
		\$	247,410,000
Revenue Supported General Obligation Bonds:			
Airport	1,920,000		
Tax Increment Financing Districts	32,689,000		
Public Improvement Districts	2,040,000		
-			
Crime Control Prevention District	57,720,000		
The Bonds (TIFs)	1,595,000		95,964,000
Less: Revenue Supported General Obligation Bonds		\$	95,964,000
Net Funded Debt Payabale from Ad valorem Taxes		\$	151,446,000
Interest and Sinking Fund as of 8/31/2011		\$	6,723,257
Ratio Net General Obligation Tax Debt to Taxable Assessed Valuation		1.02%	
2011 Estimated Population - 175,960 Per Capita Taxable Assessed Valuation - \$5			

Per Capita Net General Obligation Debt Payable from Ad Valorem Taxes - \$861

⁽¹⁾ Excludes the 2011A Refunded Obligations and \$305,000 of the Combination Tax and Revenue Certificates of Obligation, Series 2006; \$1,160,000 of the Combination Tax and Revenue Certificates of Obligation, Series 2006A; and \$1,335,000 of the Combination Tax and Revenue Certificates of Obligation, Series 2008A which will be defeased on November 22, 2011.

TABLE 2 - TAXABLE ASSESSED VALUATIONS BY CATEGORY

Under 500

Com HSE DEV

Foreign Trade Zone

Capped Value Loss

Total Exemptions Taxable Assessed Value

		2012		_	2011		2010	
			% of			% of		% of
Category	Amou		Total		Amount	Total	Amount	Total
Real, Residential, Single-Family	\$ 4,914,4		43.03%	\$	4,901,553,132	43.99%	\$ 4,937,670,046	43.199
Real, Residential, Multi-Family		74,745	5.82%		630,524,235	5.66%	665,413,011	5.829
Real, Vacant Platted Lots/Tracts		55,984	1.60%		193,059,178	1.73%	187,328,468	1.649
Real, Acreage (Land Only)		45,291	0.99%		115,446,546	1.04%	130,934,415	1.159
Real, Commercial and Industrial	2,006,9		17.57%		1,981,084,770	17.78%	2,112,486,209	18.48
Dil, Gas Mineral Reserve		57,967	0.94%		49,254,590	0.44%	-	0.009
Real and Tangible Personal, Utilities		62,109	1.39%		148,331,951	1.33%	116,528,337	1.02
Cangible Personal, Business	2,320,2		20.31%		2,197,744,995	19.72%	2,163,448,490	18.93
fangible Personal, Other		15,713	0.46%		48,310,087	0.43%	70,153,691	0.61
Special Inventory		33,380	0.17%		34,623,600	0.31%	45,730,230	0.40
Certified values in dispute		70,855	1.74%		157,535,940	1.41%	402,245,019	3.52
Non-Taxable Property		50,546	5.97%		684,901,800	6.15%	599,565,933	5.24
Total Appraised Value Before Exemptions	\$ 11,421,8	56,650	100.00%	\$	11,142,370,824	100.00%	\$11,431,503,849	100.00
Less Exemptions:								
Homestead		16,489		\$	155,289,202		\$ 150,554,618	
Over 65 and Disabled		16,360			267,439,636		255,709,113	
Disabled Veterans		11,146			23,037,958		11,127,788	
Agricultural/Open Space		95,791			85,652,550		81,163,367	
Non-Taxable		50,546			684,901,800		599,565,933	
Tax Abatement		70,461			20,692,425		27,160,150	
Freeport Property		12,998			515,732,084		625,313,388	
Pollution Control	3,3	48,122			3,729,761		952,143	
Under \$500		31,160			31,440		30,330	
Com HSE DEV		61,197			24,495,344		16,058,905	
Foreign Trade Zone		53,280			69,514,820		81,056,189	
Capped Value Loss	3,2	47,549			3,598,275		5,092,360	
Total Exemptions	1,978,9				1,854,115,295		1,853,784,284	
Taxable Assessed Value	\$ 9,442,9	41,551		\$	9,288,255,529		\$ 9,577,719,565	
	Taxable		l Value for F	ïsca	I Year Ended Septe	mber 30,		
		2009	% of	_	2008	% of		
Category	Amou	nt	Total		Amount	Total		
Real, Residential, Single-Family	\$ 5,028,1		44.52%	\$	4,872,327,720	45.76%		
Real, Residential, Multi-Family		30,796	6.55%	Ψ	596,978,050	5.61%		
Real, Vacant Platted Lots/Tracts		53,787	1.62%		282,277,200	2.65%		
Real, Acreage (Land Only)		74,311	1.18%		108,884,240	1.02%		
Real, Farm and Ranch Improvements	2,095,0		18.55%		-	0.00%		
Real, Commercial and Industrial	2,090,0	-	0.00%		2,015,029,900	18.92%		
Real and Tangible Personal, Utilities	155.2	85,015	1.37%		153,332,040	1.44%		
Γangible Personal, Business	1,940,8		17.18%		1,855,677,560	17.43%		
Γangible Personal, Other		49,519	0.85%		12,611,040	0.12%		
Special Inventory		26,210	0.31%		36,432,670	0.12%		
Certified values in dispute		74,325	2.90%		171,184,841	1.61%		
Non-Taxable Property	,	25,303	4.97%		543,324,490	5.10%		
Total Appraised Value Before Exemptions	\$ 11,294,6		100.00%	\$	10,648,059,751	100.00%		
rr Berore Exemptions		,- 00		*	.,,,,,			
Less Exemptions:								
Homestead	\$ 145,5	75,775		\$	131,296,651			
Over 65 and Disabled	243,9	82,524			233,512,708			
Disabled Veterans	7,0	21,626			6,731,482			
Agricultural/Open Space	84,0	93,269			79,568,022			
Non-Taxable	561,6	25,303			543,324,490			
Tax Abatements	13,2	46,625			14,152,870			
Freeport Property		13,331			409,300,670			
Pollution Control		55,823			3,144,382			
Under 500		21 082			47 880			

NOTE: Valuations shown are certified taxable assessed values reported by the Dallas, Tarrant and Ellis County Appraisal Districts to the State Comptroller of Public Accounts. Certified values are subject to change throughout the year as contested values are resolved and the Appraisal District updates records.

47,880

-

-

17,911,226

1,438,990,381

9,209,069,370

\$

31,082

-

16,052,560 1,537,051,832

27,253,914.00

9,757,579,698

\$

TABLE 3 - VA	LUATION AND GENERAL	OBLIGATION DEBT HISTORY
--------------	---------------------	--------------------------------

					Net	Net	Ratio of Net	
Fiscal				Taxable	General	G.O. Tax	G.O. Tax Debt	
Year		Taxable		Assessed	Obligation	Debt	to Taxable	% of
Ended	Estimated	Assessed		Valuation	(G.O.)	Per	Assessed	Total Tax
9/30	Population ⁽¹⁾	Valuation ⁽²⁾		Per Capita	Tax Debt ⁽³⁾	Capita	Valuation	Collections
2007	161,550	\$8,282,647,144	(4)	51,270	\$133,012,120	\$ 823	1.61%	99.10%
2008	166,650	9,209,069,370	(5)	55,260	146,140,560	877	1.59%	98.29%
2009	168,500	9,757,579,695	(6)	57,908	161,559,400	959	1.66%	99.45%
2010	175,396	9,577,719,565	(7)	54,606	155,426,260	886	1.62%	101.32%
2011	175,960	9,288,255,529	(8)	52,786	155,711,000	885	1.68%	98.32%

(1) Source: City Staff.

(2) As reported by the Dallas Central Appraisal District, Tarrant Appraisal District, and Ellis Central Appraisal District on the City's Annual State Property Tax Board Reports; subject to change during the ensuring year.

(3) Projected. Excludes revenue supported general obligation debt.

(4) Includes taxable incremental value of approximately \$472,348,460 that is not available for the City's general use.

(5) Includes taxable incremental value of approximately \$671,806,230 that is not available for the City's general use.

(6) Includes taxable incremental value of approximately \$855,162,990 that is not available for the City's general use.

(7) Includes taxable incremental value of approximately \$875,095,331 that is not available for the City's general use.

(8) Includes taxable incremental value of approximately \$850,473,176 that is not available for the City's general use.

TABLE 4 - TAX RATE, LEVY AND COLLECTION HISTORY

		Interest			
Total		and			
Tax	General	Sinking		% Current	% Total
Rate	Fund	Fund	Tax Levy	Collections	Collections
\$ 0.669998	\$ 0.481500	\$ 0.188498	\$ 55,193,470	97.35%	99.10%
0.669998	0.484892	0.185106	61,700,580	97.13%	98.29%
0.669998	0.484892	0.185106	65,375,589	97.86%	99.45%
0.669998	0.484892	0.185106	64,170,530	98.08%	99.94%
0.669998	0.484892	0.185106	62,231,126	98.30%	98.32%
	Tax Rate \$ 0.669998 0.669998 0.669998 0.669998	Tax General Rate Fund \$ 0.669998 \$ 0.481500 0.669998 0.484892 0.669998 0.484892 0.669998 0.484892 0.669998 0.484892	Total and Tax General Sinking Rate Fund Fund \$ 0.669998 \$ 0.481500 \$ 0.188498 0.669998 0.484892 0.185106 0.669998 0.484892 0.185106 0.669998 0.484892 0.185106 0.669998 0.484892 0.185106	Total and Tax General Sinking Rate Fund Fund Tax Levy \$ 0.669998 \$ 0.481500 \$ 0.188498 \$ 55,193,470 0.669998 0.484892 0.185106 61,700,580 0.669998 0.484892 0.185106 65,375,589 0.669998 0.484892 0.185106 64,170,530	Total and Tax General Sinking % Current Rate Fund Fund Tax Levy Collections \$ 0.669998 \$ 0.481500 \$ 0.188498 \$ 55,193,470 97.35% 0.669998 0.484892 0.185106 61,700,580 97.13% 0.669998 0.484892 0.185106 65,375,589 97.86% 0.669998 0.484892 0.185106 64,170,530 98.08%

TABLE 5 - TEN LARGEST TAXPAYERS

		2011	% of Total
		Taxable	Taxable
		Assessed	Assessed
Name of Taxpayer	Nature of Property	Valuation	Valuation
Bell Helicopter Inc	Helicopter Transmissions	\$ 114,212,433	1.21
Oncor Electric Delivery	Electric Utility Provider	75,950,591	0.80
Prologis	Distribution	70,309,025	0.74
Triumph Group Vought Aircraft	Industrial BPP	70,234,670	0.74
Republic Beverage	Beverage Provider	66,319,408	0.70
Duke Realty LTD PS	Real Estate	48,500,000	0.51
Catellus Development Corporation	Land Development	40,784,230	0.43
Lockheed Martin Corporation	Defense Contractor	39,335,733	0.42
CCDA Waters LLC	Beverage Provider	38,987,943	0.41
Cardinal Health 200 LLC	Medical Products and Services	37,524,174	0.40
		\$ 602,158,207	6.38

(1) Source: Dallas Central Appraisal District, Tarrant Appraisal District and the Ellis Central Appraisal District.

GENERAL OBLIGATION DEBT LIMITATION... No general obligation debt limitation is imposed on the City under current State law or the City's Home Rule Charter (see "THE OBLIGATIONS – Tax Rate Limitation").

TABLE 6 - ESTIMATED OVERLAPPING DEBT

Expenditures of the various taxing entities within the territory of the City are paid out of ad valorem taxes levied by such entities on properties within the City. Such entities are independent of the City and may incur borrowings to finance their expenditures. This statement of direct and estimated overlapping ad valorem tax debt ("Tax Debt") was developed from information contained in "Texas Municipal Reports" published by the Municipal Advisory Council of Texas. Except for the amounts relating to the City, the City has not independently verified the accuracy or completeness of such information, and no person should rely upon such information as being accurate or complete. Furthermore, certain of the entities listed may have issued Tax Debt since the date hereof, and such entities may have programs requiring the issuance of substantial amounts of Tax Debt, the amount of which cannot be determined. The following table reflects the estimated share of overlapping Tax Debt of the City.

	2011/12								
	Taxable			G.O.	Estimated				
	Assessed	2011/	12	Debt as of	%	Overlapping	;		
Taxing Body	Valuation ⁽¹⁾	Tax R	ate ⁽¹⁾	11/1/2011	Overlapping ⁽²⁾	G.O. Debt			
Arlington Independent School District	\$ 19,591,653,446	\$ 1.	3035	\$ 477,462,485	17.23%	\$ 82,266,78	6		
Cedar Hill Independent School District	2,573,868,016	1.	5700	99,009,528	3.48%	3,445,53	2		
Dallas County	155,514,580,710	0.	2531	143,932,642	2.85%	4,102,08	0		
Dallas County Community College District	161,907,911,382	0.	0997	396,140,000	2.85%	11,289,99	0		
Dallas County Flood Control District #1	186,904,892	2.	9000	30,620,000	1.31%	401,12	2		
Dallas County Hospital District	155,681,997,312	0.	2710	705,000,000	2.85%	20,092,50	0		
Ellis County	10,299,987,071	0.	4136	59,586,262	0.18%	107,25	5		
Grand Prairie Independent School District	4,804,370,282	1.	4650	487,079,289	89.92%	437,981,69	7		
Grand Prairie Metro Utility & Reclamation District	16,768,876	2.	0650	3,740,000	99.13%	3,707,46	2		
Irving Independent School District	8,971,398,639	1.	4650	557,230,140	0.76%	4,234,94	9		
Mansfield Independent School District	8,874,476,278	1.	4960	696,013,430	9.84%	68,487,72	.2		
Midlothian Independent School District	2,769,350,774	1.	5400	238,173,591	60.00%	142,904,15	5		
Tarrant County	123,043,200,369	0.	2640	335,050,000	3.59%	12,028,29	15		
Tarrant County Community College District	123,490,855,713	0.	1490	29,780,000	3.59%	1,069,10	12		
Tarrant County Hospital District	123,429,700,540	0.	2279	27,160,000	3.59%	975,04	4		
				\$4,285,977,367		\$ 793,093,69	0		
City of Grand Prairie	\$ 9,442,941,551	\$ 0.	5699	\$ 247,410,000 (3)	100.00%	\$ 247,410,00	10		
Total Direct and Overlapping Debt						\$ 1,040,503,69	0		
Total Direct and Overlapping Debt to City's Taxable Assessed Value									

(1) As reported by the Municipal Advisory Council of Texas.

(2) Estimated; as reported by the Municipal Advisory Council of Texas.

(3) Includes the Obligations, excludes 2011A Refunded Obligations. Includes general obligation self-supporting debt.

DEBT INFORMATION

TABLE 7 - GENERAL OBLIGATION DEBT SERVICE REQUIREMENTS

Fiscal										Total	Less:	Net	
Year										General	Self-	General	% of
Ending	Outs	tanding Debt Serv	vice ⁽¹⁾⁽²⁾		The Bonds			The Certification	tes	Obligation	Supporting	Obligation	Principal
9/30	Principal	Interest	Total D/S	Principal	Interest	Total D/S	Principal	Interest	Total D/S	Debt Service	Debt Service ⁽³⁾	Debt Service	Retired
2012	\$ 15,425,000	\$ 16,324,929	\$ 31,749,929	\$ 370,000	\$ 993,763	\$ 1,363,763	\$ -	\$ 182,235	\$ 182,235	\$ 33,295,928	\$ 17,045,064	\$ 16,250,864	
2013	13,045,000	15,416,201	28,461,201	2,245,000	1,218,625	3,463,625	305,000	227,953	532,953	32,457,778	16,762,634	15,695,144	
2014	13,360,000	14,530,789	27,890,789	2,325,000	1,138,450	3,463,450	310,000	221,803	531,803	31,886,041	16,580,689	15,305,353	
2015	14,050,000	13,573,593	27,623,593	2,215,000	1,036,575	3,251,575	320,000	215,503	535,503	31,410,670	16,370,707	15,039,964	
2016	14,875,000	12,558,233	27,433,233	2,105,000	939,100	3,044,100	325,000	209,053	534,053	31,011,385	16,161,581	14,849,804	32.85%
2017	15,580,000	11,414,074	26,994,074	2,200,000	842,000	3,042,000	330,000	202,503	532,503	30,568,576	15,858,235	14,710,341	
2018	15,075,000	10,235,203	25,310,203	3,045,000	710,875	3,755,875	340,000	195,378	535,378	29,601,456	15,376,116	14,225,339	
2019	15,865,000	8,989,174	24,854,174	3,000,000	574,750	3,574,750	345,000	187,240	532,240	28,961,164	15,030,478	13,930,686	
2020	15,135,000	7,689,876	22,824,876	3,140,000	436,250	3,576,250	355,000	177,603	532,603	26,933,729	14,480,581	12,453,148	
2021	14,795,000	6,320,745	21,115,745	2,765,000	302,450	3,067,450	365,000	166,803	531,803	24,714,997	12,784,698	11,930,299	70.17%
2022	13,680,000	4,933,290	18,613,290	2,885,000	198,875	3,083,875	380,000	155,628	535,628	22,232,792	11,004,133	11,228,659	
2023	12,615,000	3,618,304	16,233,304	1,655,000	117,500	1,772,500	390,000	143,834	533,834	18,539,638	8,847,156	9,692,481	
2024	12,830,000	2,353,954	15,183,954	1,725,000	49,900	1,774,900	400,000	131,140	531,140	17,489,994	8,417,200	9,072,794	
2025	5,775,000	999,907	6,774,907	440,000	7,700	447,700	415,000	117,278	532,278	7,754,884	-	7,754,884	
2026	5,900,000	726,089	6,626,089	-	-	-	430,000	102,275	532,275	7,158,364	-	7,158,364	94.23%
2027	5,300,000	461,575	5,761,575	-	-	-	445,000	86,303	531,303	6,292,878	-	6,292,878	
2028	2,600,000	269,348	2,869,348	-	-	-	465,000	69,235	534,235	3,403,583	-	3,403,583	
2029	2,515,000	137,275	2,652,275	-	-	-	485,000	50,700	535,700	3,187,975	-	3,187,975	
2030	920,000	49,750	969,750	-	-	-	500,000	31,000	531,000	1,500,750	-	1,500,750	
2031	525,000	13,913	538,913		-	-	525,000	10,500	535,500	1,074,413		1,074,413	100.00%
	\$209,865,000	\$130,616,220	\$340,481,220	\$30,115,000	\$8,566,813	\$38,681,813	\$7,430,000	\$2,883,962	\$10,313,962	\$389,476,995	\$ 184,719,272	\$204,757,723	
							-						

(1) Excludes the refunded obligations, and \$305,000 of the Combination Tax and Revenue Certificates of Obligation, Series 2006; \$1,160,000 of the Combination Tax & Revenue Certificates of Obligation,

Series 2006A; and \$1,335,000 of the Combination Tax & Revenue Certiticates of Obligation, Series 2008A which will be defeased on November 22, 2011.

(2) Interest on the Combination Tax & Tax Increment Revenue Certificates of Obligation, Series 2001; the Combination Tax & Revenue Certificates of Obligation, Series 2007A;

and the Combination Tax & Revenue Certiticates of Obligation, Series 2008 calculated at the maximum rate of 15%.

(3) Includes the self-supporting portion of the Bonds; excludes the self-supporting portion of the certificates to be defeased as described in (1) above.

TABLE 8 - INTEREST AND SINKING FUND BUDGET PROJECTION

Tax Supported Debt Service Requirements, Fiscal Year Ending 9/30/2012		\$	16,305,155
Interest and Sinking Fund 8/31/2011 ⁽¹⁾	\$ 6,668,66)	
Budgeted 2012 Interest and Sinking Fund Tax Levy @ 97% Collection	16,654,56	5	
Transfer from Section 8/IT/Cemetary Fund	150,00)	
Interest Earnings)	
Total Available			23,473,226
Estimated Balance, Fiscal Year Ending 9/30/2012		\$	7,168,071

(1) Unaudited

TABLE 9 - COMPUTATION OF SELF-SUPPORTING DEBT

	Airport Fund	TIF #1	TIF #2	TIF #3	Crime District Fund	PID #1	PID #15
Net Revenues Available for Debt Service from Systems							
Operations, Fiscal Year Ended 9/30/09	\$ 423,772	\$1,185,496	\$4,291,018	\$4,878,848	\$ 4,616,540	\$ 163,719	\$ 219,788
Less: Revenue Bond Requirements, Fiscal Year Ended 9/30/10	-		-		-		-
Balance Available for Other Purposes General Obligation Bonds, Certificates of Obligation and Water Contract	\$ 423,772	\$ 1,185,496	\$4,291,018	\$4,878,848	\$ 4,616,540	\$ 163,719	\$ 219,788
Bond Requirements, Fiscal Year Ended 9/30/09	199,732	658,406	936,076	1,753,559	894,270	188,768	148,600
Balance	\$ 224,040	\$ 527,090	\$3,354,942	\$3,125,289	\$ 3,722,270	\$ (25,049)	\$ 71,188
Percentage of System General Obligation Bonds, Certificates of Obligation and Water Contract Bonds Self-Supporting	100.00%	100.00%	100.00%	100.00%	100.00%	86.73%	100.00%

TABLE 10 - AUTHORIZED BUT UNISSUED GENERAL OBLIGATION BONDS

			Amount	Current	
	Date	Amount	Previously	Issue	Unissued
Purpose	Authorized	Authorized	Issued	Amount	Balance
Solid Waste	12/8/1990	\$ 180,000	\$ 75,000	\$ -	\$ 105,000.00
Streets/Signal	11/6/2001	56,000,000	50,081,765	264,120.60) 5,654,114.40
Storm Drainage	11/6/2001	8,200,000	6,576,573	-	1,623,427.00
Public Safety	11/6/2001	11,800,000	11,228,662	306,087.94	265,250.06
		\$ 76,180,000	\$67,962,000	\$ 570,208.54	\$ 7,647,791.46

(1) Includes premium in the amount of \$18,624.60 that the City has allocated to and applied against voted authorization.

(2) Includes premium in the amount of \$21,583.94 that the City has allocated to and applied against voted authorization.

ANTICIPATED ISSUANCE OF ADDITIONAL GENERAL OBLIGATION DEBT... The City does not anticipate issuing any additional tax supported debt within the next twelve months.

OTHER OBLIGATIONS . . . The City has no other tax supported debt outstanding as of the date of this Official Statement except as described herein.

RETIREMENT PLAN... All eligible employees of the City are members of the Texas Municipal Retirement System ("TMRS"). Members can retire at ages 60 and above with 5 or more years of service or with 25 years of service regardless of age. The Plan also provides death and disability benefits. A member is vested after 5 years, but he must leave his accumulated contributions in the Plan. If a member withdraws his own money, he is not entitled to the employer-financed monetary credits, even if he was vested. The Plan provisions are adopted by the governing body of the City, within the options available in the State statutes governing TMRS and within the actual constraints also in the statutes.

The contribution rate for the employees is 7%, and the City matching percent is currently 200% of employee contributions, or 14%, both as adopted by the governing body of the City. Under the State law governing TMRS, the City contribution rate is annually determined by the actuary. Part of the City contribution rate (the normal cost) is to fund the currently accruing monetary credits, with the other part (the prior service contribution rate) calculated as the level percent of payroll needed to amortize the unfunded actuarial liability over the remainder of the Plan's 25-year amortization period. When the City periodically adopts updated service credits and increases in annuities in effect, the increased unfunded actuarial liability is to be amortized over a new 25-year period. Currently, the unfunded actuarial liability is being amortized over the 25-year period which began January 2008. The unit credit actuarial cost method is used for determining the City contribution rate. Contributions are made monthly by both the employees and the City. Since the City needs to know its contribution rate in advance to budget for it, there is a one-year lag between the actuarial valuation that is the basis for the rate and the calendar year when the rate goes into effect.

The book value of assets is amortized cost for bonds and original cost for short-term securities and stocks. The actuarial assumptions used to compute the actuarially determined City contribution rate are the same as those used to compute the pension benefit obligation. The numbers below reflect the adoption of changes in the Plan since the previous actuarial valuation.

				Unfunded		Unfunded Pension
	Net Assets	Pension		Pension	Annual	Benefit Obligation
Fiscal	Available	Benefit	Percentage	Benefit	Covered	as a Percentage of
Year	for Benefits	Obligation	Funded	Obligation	Payroll	Covered Payroll
2006	\$157,030,678	\$194,053,949	80.92%	\$37,023,271	\$ 53,849,572	68.75%
2007	167,101,197	208,328,802	80.20%	41,227,605	56,817,617	72.60%
2008	174,692,032	221,792,477	78.80%	47,100,445	61,880,950	126.34%
2009	184,115,536	270,661,623	68.02%	86,546,087	67,018,137	129.14%
2010	195,807,917	283,654,428	69.00%	87,846,511	66,030,734	133.00%

OTHER POST-EMPLOYMENT BENEFITS

In addition to providing pension benefits through the Texas Municipal Retirement System, the City has opted to provide eligible retired employees with the following post-employment benefits:

Eligible retirees may purchase health insurance from the City's healthcare provider. The cost of insurance varies based on date retired, plan selected, and years of Grand Prairie service. The cost of coverage is shared between the City and the retiree in varying increments based on the above factors.

Eligible retirees may purchase health insurance from the City's healthcare provider at the City's cost to cover current employees for dependents if the dependents were covered consecutively during the past two years prior to the retirement date. The cost of insurance varies based on date retired, plan selected, and years of Grand Prairie service. The cost of coverage is shared between the City and the retiree in varying increments based on the above factors.

The City recognizes its share of the costs of providing these benefits when paid, on a "pay-as-you-go" basis. These payments are budgeted annually. The appropriation for the fiscal year ending September 30, 2010 was \$860,144.

In fiscal 2007, the City implemented GASB Statement No. 45 "Accounting and Financial Reporting by Employers for Postemployment Benefits Other Than Pensions." The City has performed an actuarial valuation of its post-retirement benefit liability. It has engaged an independent actuarial firm to prepare a valuation. The City reviewed the study and plans to comply with legal requirements to perform additional studies in the future at the required intervals. The actuarial liability is estimated at \$25,220,971 at September 30, 2009.

For more information concerning the City's post-employment benefits, see the financial statements of the City, and the notes thereto.

TABLE 11 - CHANGE IN NET ASSETS

Revenues	Fiscal Year Ending, September 30,							
Program Revenues:	2010	2009	2008	2007	2006			
Charges for Services	\$ 35,277,584	\$ 35,205,336	\$ 28,036,193	\$ 25,399,502	\$ 28,449,951			
Operating Grants and Contributions	31,232,753	28,333,421	37,482,689	48,052,791	33,141,279			
Capital Grants and Contributions	9,112,664	5,795,714	10,007,768	14,027,960	8,409,834			
General Revenues:								
Property Taxes	\$ 75,091,425	\$ 76,687,029	\$ 69,813,294	\$ 61,443,459	\$ 54,462,317			
Sales Taxes	39,891,881	40,376,226	39,665,104	31,919,487	29,289,416			
Other Taxes and Assessments	1,232,928	1,231,899	1,414,822	1,344,762	1,299,365			
Franchise Fees	12,060,211	12,531,556	11,847,401	11,375,535	15,658,628			
Investment Income	1,844,371	6,688,474	8,869,199	7,573,850	4,735,009			
Other	367,154	-	(375,147)	-	71,784			
Total Revenues	\$206,110,971	\$206,849,655	\$ 206,761,323	\$201,137,346	\$ 175,517,583			
Expenses								
Support Services	\$ 17,278,851	\$ 17,647,031	\$ 19,829,891	\$ 22,481,067	\$ 16,056,516			
Public Safety	81,872,640	70,728,042	76,192,160	70,124,744	57,826,788			
Recreation and Leisure	21,517,961	24,302,491	20,548,092	19,168,072	15,606,279			
Development and Other Services	58,153,994	56,491,002	50,685,940	38,630,596	50,642,965			
Interest on Long-Term Debt	10,618,864	12,141,929	10,329,775	8,421,424	7,679,557			
	\$189,442,310	\$181,310,495	\$ 177,585,858	\$158,825,903	\$147,812,105			
Increase in Net Assets Before Transfers	\$ 16,668,661	\$ 25,539,160	\$ 29,175,465	\$ 42,311,443	\$ 27,705,478			
Transfers, Net	(1,542,012)	(1,112,837)	2,553,428	2,426,279	2,128,239			
Increase (Decrease) in Net Assets	\$ 15,126,649	\$ 24,426,323	\$ 31,728,893	\$ 44,737,722	\$ 29,833,717			
Prior Period Adjustments	-	-	(766,786)	-	-			
Net Assets - Beginning	410,435,466	386,009,143	355,047,037	310,309,315	280,475,598			
Net Assets - Ending	\$425,562,115	\$410,435,466	\$ 386,009,143	\$355,047,037	\$310,309,315			

	Fiscal Year Ending September 30,								
		2010		2009		2008		2007	2006
Revenues:									
Property Taxes	\$	42,598,742	\$	43,417,147	\$	41,235,958	\$	37,907,961	\$ 34,490,075
Sales Taxes		19,844,420		20,011,334		21,100,484		20,965,517	19,476,832
Franchise Fees		12,060,211		12,473,798		11,847,401		11,375,535	15,658,628
Charges for Services		4,688,438		4,531,231		4,981,472		4,520,543	4,167,179
Fines and Forfeitures		5,569,652		5,554,341		5,116,428		5,232,676	5,304,252
Licenses and Permits		2,228,316		1,879,236		2,264,955		2,678,297	3,149,688
Interest		248,021		1,471,102		1,238,374		1,268,309	827,600
Other		5,396,190		6,368,993		4,421,597		4,075,133	 3,740,628
Total Revenues	\$	92,633,990	\$	95,707,182	\$	92,206,669	\$	88,023,971	\$ 86,814,882
Expenditures:									
Administrative Services	\$	9,932,982	\$	10,333,344	\$	11,176,252	\$	10,058,549	\$ 9,180,480
Public Safety Services		58,308,024		57,385,178		57,495,086		52,462,808	47,593,852
Development Service and Other		11,633,268		12,425,883		13,148,455		13,018,662	12,258,488
Recreation and Leisure Services		1,946,463		2,058,771		2,063,500		1,899,944	1,815,697
Capital Outlays		659,078		741,269		1,016,040		764,017	 669,930
Total Expenditures	\$	82,479,815	\$	82,944,445	\$	84,899,333	\$	78,203,980	\$ 71,518,447
Excess (Deficiency) of Revenues									
Over Expenditures	\$	10,154,175	\$	12,762,737	\$	7,307,336	\$	9,819,991	\$ 15,296,435
Transfer in (Out) Net		(10,398,717)		(6,703,414)		(8,473,074)		(9,367,416)	(8,009,577)
Prior Period Adjustment		-		-		-		-	-
Sale of Capital Assets				-		-		-	-
Beginning Fund Balance		30,346,058		24,286,735		25,452,473		24,999,898	 17,713,040
Ending Fund Balance	\$	30,101,516	\$	30,346,058	\$	24,286,735	\$	25,452,473	\$ 24,999,898

TABLE 13 - MUNICIPAL SALES TAX HISTORY

The City has adopted the Municipal Sales and Use Tax Act, V.T.C.A., Tax Code, Chapter 321, which grants the City the power to impose and levy a 1% Local Sales and Use Tax within the City; the proceeds are credited to the General Fund and are not pledged to the payment of the Obligations. Collections and enforcements are effected through the offices of the Comptroller of Public Accounts, State of Texas, who remits the proceeds of the tax, after deduction of a 2% service fee, to the City monthly.

Fiscal Year City Financial Statements (\$)							2	Equivalent of Total		
Ended		Sports	Parks and		Baseball	Senior	Crime Control		Ad	Valorem
9/30	City	Corp. ⁽¹⁾	Recreation	Streets	Stadium ⁽²⁾	Facility ⁽²⁾	District ⁽²⁾	Total	Т	ax Rate
2007	\$20,965,517	\$10,953,969	\$5,476,985	\$ 5,476,985	\$-	\$-	\$ -	\$42,873,456	\$	0.2277
2008	21,100,484	-	5,488,686	5,488,686	2,744,343	2,744,343	4,842,905	42,409,447		0.2162
2009	20,011,334	-	5,193,338	5,193,338	2,596,668	2,596,668	4,784,879	40,376,225		0.2051
2010	19,844,420	-	5,136,774	5,136,774	2,568,387	2,568,387	4,637,138	39,891,880		0.2137
2011 (³⁾ 18,672,551	-	4,781,621	4,781,621	2,390,811	2,390,811	4,598,499	37,631,914		0.1977

(1) Sports Corporation debt paid off in September 2007.

(2) The sales tax for these purposes was approved in May 2007 by voters. The tax went into effect on October 1, 2007 when the Sports Corporation sales tax stopped.

(3) Collections through August 2011.

SALES TAX ELECTION

The voters approved a one-half cent $(\frac{1}{2}\varphi)$ local sales and use tax at an election held on January 18, 1992 under Section 4B of the Development Corporation Act of 1979. The additional sales tax receipts were used exclusively for costs associated with a horse racetrack. The City began collecting the tax in April 1993. The sales tax authorized by the January 18, 1992 election is not pledged to or available for payment on the Obligations. The bonds payable from said sales tax were paid off September 15, 2007 and the sales tax was stopped on September 30, 2007.

The voters approved a one-fourth cent $(\frac{1}{4}\varphi)$ local sales and use tax rate at an election held on November 2, 1999 under Section 334.021 of Chapter 334, Local Government Code. The additional sales tax receipts will be used exclusively for costs associated with the municipal parks and recreation system as defined in Section 334.001(4)(D). The City began collecting the tax in April 2000. The sales tax authorized by the November 2, 1999 election is not pledged to or available for payment on the Obligations.

The voters approved a one-fourth cent $(\frac{1}{4}\phi)$ local sales and use tax rate at an election held on November 6, 2001 under Chapter 327 Subtitle C, Title 3, Tax Code. The additional sales tax receipts will be used exclusively for street repair maintenance. The $\frac{1}{4}$ cent sales tax has a life of 4 years unless re-approved by the voters. The sales tax authorized by the November 6, 2001 election is not pledged to or available for payment of the Obligations. The sales tax was reauthorized in May 2009.

On May 12, 2007 voters approved three new uses for the half cent sales tax previously used by the Grand Prairie Sports Facilities Development Corporation. The new projects and tax information are as follows:

-A one-fourth cent (1/4 cent) local sales and use tax under Section 363.054 of Chapter 363, Local Government Code for Crime Control and Prevention District to fund a new Police Center.

-A one-eighth cent (1/8 cent) local sales and use tax under Section 334.021 of Chapter 334, Local Government Code for a new Senior Center.

-A one eighth cent (1/8 cent) local sales and use tax under Section 334.021 of Chapter 334, Local Government Code for a minor league baseball stadium.

The additional sales tax receipts will be exclusively for costs associated with each of the projects. The City began collecting the tax on October 1, 2007.

DEVELOPMENT FEES

The new impact fees will be used for water improvements and wastewater improvements and are not pledged to the payment of the debt service requirements of the Obligations. Impact fees for roadway improvements were eliminated in 2001. Each of the two types of fees are developed separately based upon excess capacity of existing infrastructure and projected construction of capital improvements over the next 10 years. Revenues generated by impact fees can only be used to finance the improvements identified in an adopted Capital Improvements Plan. The City must update land use assumptions and capital improvements plans every three years.

_	Impact Fee						
FYE	Water	W	astewater				
2005	\$ 1,298,146	\$	635,212				
2006	1,400,640		644,616				
2007	2,982,804		842,806				
2008	1,799,483		492,364				
2009	838,401		235,288				
2010	913,598		261,095				

The City created a storm water utility under the Texas Municipal Drainage Utility Systems Act. Such Act provides for the creation of a storm water utility to provide storm water services including planning, operations, maintenance, and capital improvements for storm water runoff. Such Act also provides for collection of user fees based on storm water runoff volumes.

COMPENSATED ABSENCES

The City's accrued unfunded compensated absences liability is approximately \$13,198,862 as of September 30, 2010.

RISK MANAGEMENT

Property, liability, safety, workers' compensation and health and wellness insurance are accounted for in the Risk Management Fund, an internal service fund. Expenses of these programs in 2009/10 were \$1,503,444 for property, liability and workers' compensation and \$10,626,536 for employee health and wellness insurance.

Beginning October 1, 1991, the City placed all of its property, liability and workers' compensation coverage with Texas Municipal League Intergovernmental Risk Pool. The limits of liability and retention vary according to type of coverage provided.

The operating funds are charged premiums for property, liability, workers' compensation and employee health coverage by the Risk Management Fund. Employees pay for dependent health coverage independently. The incurred but unreported claims for these programs as of September 30, 2010 were \$3,307,678.

The City allows retired employees to continue participating in its group health insurance program after retirement with all premiums paid by the retirees.

FINANCIAL MANAGEMENT POLICIES

The City Council and staff make financial decisions throughout the year based upon financial guidelines. The Financial Management Policies (FMP) provides a framework, or master plan, within which to make operating and capital budget decisions, as well as other financial decisions. The primary objective of the FMP is to enable the City to achieve a long-term stable and positive financial condition.

The policies which were originally approved by City Council resolution on February 9, 1988 and are updated annually address the following subjects: accounting, auditing and financial reporting, internal controls, operating budget, capital budget and program, revenue management, expenditure control, asset management, financial condition and reserves, debt management, and staffing and training. Significant issues addressed by the policies include the following:

BASIS OF ACCOUNTING... The City policy is to adhere to the accounting principles established by the Governmental Accounting Standards Board, as amended.

GENERAL FUND BALANCE . . . The City's goal is to maintain between 50 and 60 days of expenditures of the General Fund expenditures budget in the General Fund resources balance.

DEBT SERVICE FUND BALANCE... The City policy is to maintain balances of no greater than one month of principal and interest requirements except that the City's revenue bond policy and bond ordinance requirement are to maintain revenue supported debt service reserves at the level of the average annual debt service plus an amount accrued for the debt service payment.

USE OF BOND PROCEEDS, GRANTS, ETC... The City policy is to use bond proceeds only for major assets with expected lives which equal or exceed the average life of the debt issue.

BUDGETARY PROCEDURES... The City policy is to pay for current expenditures with certain revenues and to utilize reserves only for emergencies. The annual operating budget shall provide for operation and maintenance of capital plant.

FUND INVESTMENTS... The City policy is to invest its cash with three objectives in mind listed in order of priority: safety, liquidity and yield. Unrestricted idle cash is pooled for short-term investment in government securities, money market mutual funds and local government investment pools. The mix and term of investments is determined based on the City's liquidity needs and the yield curve.

TAX ABATEMENT... The City policy is to grant tax abatement for the development of new facilities or the expansion of existing facilities for which the life of the facility exceeds the life of the abatement. For properties not in an enterprise zone, total investment must exceed \$5,000,000, total job creation must exceed 25 permanent positions, the abatement period may not exceed 10 years and the abatement percentage may not exceed 75%.

INVESTMENTS

The City invests its investable funds in investments authorized by State law in accordance with investment policies approved by the City Council. Both State law and the City's investment policies are subject to change.

LEGAL INVESTMENTS... Under State law, the City is authorized to invest in (1) obligations of the United States or its agencies and instrumentalities, including letters of credit, (2) direct obligations of the State or its agencies and instrumentalities; (3) collateralized mortgage obligations directly issued by a federal agency or instrumentality of the United States, the underlying security for which is guaranteed by an agency or instrumentality of the United States; (4) other obligations, the principal and interest of which are guaranteed or insured by or backed by the full faith and credit of, the State or the United States or their respective agencies and instrumentalities, including obligations that are fully guaranteed or insured by the Federal Deposit Insurance Corporation or by the explicit full faith and credit of the United States; (5) obligations of states, agencies, counties, cities, and other political subdivisions of any state rated as to investment quality by a nationally recognized investment rating firm not less than A or its equivalent; (6) bonds issued, assumed or guaranteed by the State of Israel; (7) certificates of deposit and share certificates meeting the requirements of the Public Funds Investment Act (Chapter 2256 of the Texas Government Code, as amended (the "PFIA")) (i) that are issued by an institution that has its main office or a branch office in the State of Texas and are guaranteed or insured by the Federal Deposit Insurance Corporation or the National Credit Union Share Insurance Fund, or are secured as to principal by obligations described in clauses (1) through (6) or in any other manner and amount provided by law for City deposits, or (ii) that are invested by the City through a depository institution that has its main office or a branch office in the State of Texas and otherwise meet the requirements of the PFIA; (8) fully collateralized repurchase agreements that have a defined termination date, are fully secured by a combination of cash and obligations described in clause (1) which are pledged to the City, held in the City's name, and deposited at the time the investment is made with the City or with a third party selected and approved by the City and are placed through a primary government securities dealer, as defined by the Federal Reserve, or a financial institution doing business in the State; (9) securities lending programs if (i) the securities loaned under the program are 100% collateralized, a loan made under the program allows for termination at any time and a loan made under the program is either secured by (a) obligations that are described in clauses (1) through (6) above, (b) irrevocable letters of credit issued by a state or national bank that is continuously rated by a nationally recognized investment rating firm at not less than A or its equivalent or (c) cash invested in obligations described in clauses (1) through (6) above, clauses (11) through (13) below, or an authorized investment pool; (ii) securities held as collateral under a loan are pledged to the City, held in the City's name and deposited at the time the investment is made with the City or a third party designated by the City; (iii) a loan made under the program is placed through either a primary government securities dealer or a financial institution doing business in the State of Texas; and (iv) the agreement to lend securities has a term of one year or less; (10) certain bankers' acceptances with the remaining term of 270 days or less, if the short-term obligations of the accepting bank or its parent are rated at least A-1 or P-1 or the equivalent by at least one nationally recognized credit rating agency; (11) commercial paper with a stated maturity of 270 days or less that is rated at least A-1 or P-1 or the equivalent by either (a) two nationally recognized credit rating agencies or (b) one nationally recognized credit rating agency if the paper is fully secured by an irrevocable letter of credit issued by a U.S. or state bank; (12) no-load money market mutual funds registered with and regulated by the Securities and Exchange Commission that have a dollar weighted average stated maturity of 90 days or less and include in their investment objectives the maintenance of a stable net asset value of \$1 for each share; and (13) no-load mutual funds registered with the Securities and Exchange Commission that have an average weighted maturity of less than two years, invest exclusively in obligations described in this paragraph, and are continuously rated as to investment quality by at least one nationally recognized investment rating firm of not less than AAA or its equivalent. In addition, bond proceeds may be invested in guaranteed investment contracts that have a defined termination date and are secured by obligations of the United States or its agencies and instrumentalities in an amount at least equal to the amount of bond proceeds invested under such contract, other than the prohibited obligations described in the next succeeding paragraph.

The City may invest in such obligations directly or through government investment pools that invest solely in such obligations provided that the pools are rated no lower than AAA or AAAm or an equivalent by at least one nationally recognized rating service. The City may also contract with an investment management firm registered under the Investment Advisers Act of 1940 (15 U.S.C.

Section 80b-1 et seq.) or with the State Securities Board to provide for the investment and management of its public funds or other funds under its control for a term up to two years, but the City retains ultimate responsibility as fiduciary of its assets. In order to renew or extend such a contract, the City must do so by order, ordinance, or resolution. The City is specifically prohibited from investing in: (1) obligations whose payment represents the coupon payments on the outstanding principal balance of the underlying mortgage-backed security collateral and pay no principal; (2) obligations whose payment represents the principal stream of cash flow from the underlying mortgage-backed security and bear no interest; (3) collateralized mortgage obligations that have a stated final maturity of greater than 10 years; and (4) collateralized mortgage obligations the interest rate of which is determined by an index that adjusts opposite to the changes in a market index.

INVESTMENT POLICIES... Under State law, the City is required to invest its funds under written investment policies that primarily emphasize safety of principal and liquidity; that address investment diversification, yield, maturity, and the quality and capability of investment management; and that includes a list of authorized investments for City funds, maximum allowable stated maturity of any individual investment and the maximum average dollar-weighted maturity allowed for pooled fund groups, methods to monitor the market price of investments acquired with public funds, a requirement for settlement of all transactions, except investment pool funds and mutual funds, on a delivery versus payment basis, and procedures to monitor rating changes in investments acquired with public funds and the liquidation of such investment Strategy Statement" that specifically addresses each funds' investment. Each Investment Strategy Statement will describe its objectives concerning: (1) suitability of investment type, (2) preservation and safety of principal, (3) liquidity, (4) marketability of each investment, (5) diversification of the portfolio; and (6) yield.

Under State law, City investments must be made "with judgment and care, under prevailing circumstances, that a person of prudence, discretion, and intelligence would exercise in the management of the person's own affairs, not for speculation, but for investment, considering the probable safety of capital and the probable income to be derived." At least quarterly the investment officers of the City shall submit an investment report detailing: (1) the investment position of the City, (2) that all investment officers jointly prepared and signed the report, (3) the beginning market value, the ending market value and the fully accrued interest during the reporting period of each pooled fund group, (4) the book value and market value of each separately listed asset at the end of the reporting period, (5) the maturity date of each separately invested asset, (6) the account or fund or pooled fund group for which each individual investment was acquired, and (7) the compliance of the investment portfolio as it relates to: (a) adopted investment strategy statements and (b) state law. No person may invest City funds without express written authority from the City Council.

ADDITIONAL PROVISIONS... Under State law, the City is additionally required to: (1) annually review its adopted policies and strategies; (2) adopt a rule, order, ordinance or resolution stating that it has reviewed its investment policy and investment strategies and records any changes made to either its investment policy or investment strategy in the respective rule, order, ordinance or resolution; (3) require any investment officers with personal business relationships or relatives with firms seeking to sell securities to the entity to disclose the relationship and file a statement with the Texas Ethics Commission and the City Council; (4) require the qualified representative of firms offering to engage in an investment transaction with the City to: (a) receive and review the City's investment policy, (b) acknowledge that reasonable controls and procedures have been implemented to preclude investment transactions conducted between the City and the business organization that are not authorized by the City's investment policy (except to the extent that this authorization is dependent on an analysis of the makeup of the City's entire portfolio and requires an interpretation of subjective investment standards) and (c) deliver a written statement in a form acceptable to the City and the business organization attesting to these requirements; (5) perform an annual audit of the management controls on investments and adherence to the City's investment policy; (6) provide specific investment training for the City's designated Investment Officer; (7) restrict reverse repurchase agreements to not more than 90 days and restrict the investment of reverse repurchase agreement funds to no greater than the term of the reverse purchase agreement; (8) restrict the investment in no-load mutual funds in the aggregate to no more than 15% of the City's monthly average fund balance, excluding bond proceeds and reserves and other funds held for debt service; (9) require local government investment pools to conform to the new disclosure, rating, net asset value, yield calculation, and advisory board requirements; and (10) at least annually review, revise, and adopt a list of qualified brokers that are authorized to engage in investment transactions with the City.

The City Manager designated the Chief Financial Officer as the City's investment officer. The Chief Financial Officer is responsible for the City's comprehensive cash management program, including the administration of the City's investment policies. The Chief Financial Officer is also responsible for considering the quality and capability of staff involved in investment management and procedures. In addition, the Chief Financial Officer is responsible for authorizing investments and the cash/debt manager shall account for investments and pledged collateral in order to maintain appropriate internal controls. The accounting manager shall be responsible for recording investments on the accounting records. The internal audit staff shall review and audit the accounting records for compliance with these policies.

INVESTMENT COMMITTEE

An Investment Committee consisting of the cash and debt analyst, cash/debt manager, Controller, Chief Financial Officer, and Deputy City Manager shall meet as frequently as necessary to review the City's investment portfolio. The Committee shall also meet as necessary to add or delete a financial institution or broker/dealer from the list of institutions with which the City may do business or to conduct other business. The committee shall also meet to review prospectuses, financial statements and other performance data on money market mutual funds and shall formulate recommendations on the advisability of investing in specific funds for the consideration of the City Council.

Any three of the five Investment Committee members constitute a quorum. The cash/ debt manager shall serve as chairman of the committee, and written record of Investment Committee meetings shall be maintained.

A. Authorized Investments

The City may invest in:

- 1. Obligations of the United States or its agencies and instrumentalities (except for mortgage pass-through securities).
- 2. Repurchase agreements whose underlying collateral consists of U.S. Treasury Bills or Notes with a remaining maturity of three years or less.
- 3. Municipal Securities (State, city, county, school and road district general obligation or revenue bonds) (out-of-state bonds shall only be general obligation bonds) with a remaining maturity of three years or less which have received a rating by at least two nationally recognized credit rating agencies, of at least A or its equivalent.
- 4. Public Funds Investment Pool consisting of the above securities plus the following securities created under the Interlocal Cooperation Act which has entered into a contract approved (by resolution) by the City Council to provide investment services to the City.
 - a. Commercial paper with a stated maturity of 90 days or less from the date of its issuance that either:

is rated not less than A-1, P-1, or the equivalent by at least two nationally recognized credit rating agencies, or

is rated at least A-1, P-1, or the equivalent by at least one nationally recognized credit rating agency and is fully secured by an irrevocable letter of credit issued by a bank organized and existing under the laws of the United States or any state thereof.

- b. Prime domestic bankers' acceptances meaning a bankers' acceptance with a stated maturity of 270 days or less from the date of its issuance that will be, in accordance with its terms, liquidated in full at maturity, that is eligible for collateral for borrowing from a Federal Reserve Bank, and that is accepted by a bank organized and existing under the laws of the United States or any state the short-term obligation of which (or of a bank holding company of which the bank is the largest subsidiary) is rated at least A-1, P-1, or the equivalent by at least one nationally recognized credit rating agency.
- 5. An SEC-registered, no-load money market mutual fund approved (by resolution) by the City Council with a dollarweighted average portfolio maturity of 90 days or less whose assets consist exclusively of the obligations that are described in section 1-3 plus 4a and 4b and whose investment objectives include seeking to maintain a stable net asset value of \$1 per share. By State law, the City is not authorized to invest in the aggregate more than 80% of its monthly average fund balance, excluding bond proceeds, in money market mutual funds described in this subsection or to invest its funds or funds under its control, excluding bond proceeds, in any one money market mutual fund in an amount that exceeds 20% of the total assets of the money market mutual funds.
- 6. Collateralized or insured certificates of deposit and other evidences of deposit at federally insured banks in the State.

The investment maturity schedule shall correspond with the City's projected cash flow needs. Remaining maturities on investments purchased shall be no longer than three years, except in the case of revenue bond reserve accounts which may be invested for longer terms with specific City Council approval by resolution. An average remaining maturity of 365 days or less shall be maintained on bond proceeds subject to arbitrage rebate restriction, and the total portfolio average remaining maturity shall not exceed one year.

B. Diversification

Investments shall be diversified to reduce the risk of loss resulting from over-concentration of investments in a specific maturity, a specific issue, or a specific class of securities.

The asset mix of the City's portfolio is expressed in terms of maximum commitment so as to allow flexibility to take advantage of market conditions.

The asset mix requirements are as follows:

	% Maximum
1. U.S. Treasury Bills and Notes	100
2. U.S. Agency or Instrumentality Obligations (each type)	25 *
3. Repurchase Agreements	20
4. Municipal Securities (total)	40
5. Municipal Securities (out-of-state)	20
6. Certificates of Deposit (per institution)	20
7. Money Market Mutual Fund	50 **
8. Public Funds Investment Pool	50

* Total Agency investments limited to no more than 100% of the total portfolio.

** Limited by State law to 80% of monthly average fund balance, excluding bond proceeds.

C. Qualifying Institutions

Financial institutions (Federally insured banks) with and through which the City invests in certificates of deposit shall be located in the State of Texas. Broker/dealers through whom the City purchases U.S. Government securities may include only those dealers reporting to the Market Reports Division of the Federal Reserve Bank of New York, also known as the "primary government securities dealers" and First Southwest Company except that repurchase agreements shall not be executed through First Southwest Company. In addition, other regional brokers/dealers may be considered by the Investment Committee.

D. Collateral Securities for Certificates of Deposit and Demand Accounts

The City will accept as collateral for its certificates of deposit and demand accounts and other evidences of deposit the following securities:

- FDIC Coverage
- U.S. Treasury Bills
- U.S. Treasury Notes and Bonds
- State, city, county, school, or road district general obligation or revenue bonds*, except that out-of-state bonds shall be limited to general obligation bonds
- City of Grand Prairie revenue bonds or general obligation bonds, time warrants, and certificates of obligation
- U.S. Government Agency and Instrumentality obligations (except for mortgage pass-through securities).

*The securities must be rated at least "A" by one of the nationally recognized rating services. Collateral consisting of outof-state bonds shall be limited to 10% of the total collateral pledged by a financial institution.

Collateral securities shall have a remaining life of no more than five years. The securities shall be marked-to-market no less frequently than monthly, and the ratio of collateral market value to amount invested plus accrued interest shall be no less than 105%

TABLE 14 - CURRENT INVESTMENTS

As of September 30, 2011, the City's investable funds were invested in the following categories:

Type of Investment	Percentage	Total Cost
Local Government Pool and Money Market Funds	47.15%	\$112,190,094
Federal Agency and Instrumentality Notes	52.85%	125,734,599
	100.00%	\$237,924,693

As of such date, in excess of 47.15% of the City's investment portfolio will mature within the next twelve months and the weighted average maturity of investments is 362 days. The longest maturity in the City's investment portfolio is a Federal Home Farm Credit Security maturing September 19, 2014. The market value of the investment portfolio was approximately its book value.

TAX MATTERS

TAX EXEMPTION...The delivery of the Obligations are subject to the opinions of Bond Counsel to the effect that interest on the Obligations for federal income tax purposes (1) will be excludable from gross income, as defined in section 61 of the Internal Revenue Code of 1986, as amended to the date of such opinion (the "Code"), pursuant to section 103 of the Code and existing regulations, published rulings, and court decisions, and (2) will not be included in computing the alternative minimum taxable income of the owners thereof who are individuals or, except as hereinafter described, corporations. Forms of Bond Counsel's opinions relating to the Bonds and the Certificates are reproduced as Appendix C. The statutes, regulations, rulings, and court decisions on which such opinions are based are subject to change.

Interest on the Obligations owned by a corporation will be included in such corporation's adjusted current earnings for purposes of calculating the alternative minimum taxable income of such corporation, other than an S corporation, a qualified mutual fund, a real estate investment trust, a real estate mortgage investment conduit, or a financial asset securitization investment trust ("FASIT"). A corporation's alternative minimum taxable income is the basis on which the alternative minimum tax imposed by Section 55 of the Code will be computed.

In rendering the foregoing opinions, Bond Counsel will rely upon representations and certifications of the City made in certificates dated the date of delivery of the Obligations pertaining to the use, expenditure, and investment of the proceeds of the Obligations and will assume continuing compliance by the City with the provisions of the Ordinances subsequent to the issuance of the Obligations. The Ordinances contain covenants by the City with respect to, among other matters, the use of the proceeds of the Obligations and the facilities financed therewith by persons other than state or local governmental units, the manner in which the proceeds of the Obligations are to be invested, the periodic calculation and payment to the United States Treasury of arbitrage "profits" from the investment of proceeds, and the reporting of certain information to the United States Treasury. Failure to comply with any of these covenants may cause interest on the Obligations to be includable in the gross income of the owners thereof from the date of the issuance of the Obligations.

Bond Counsel's opinions are not guarantees of a result, but represent its legal judgment based upon its review of existing statutes, regulations, published rulings and court decisions and the representations and covenants of the City described above. No ruling has been sought from the Internal Revenue Service (the "IRS") with respect to the matters addressed in the opinion of Bond Counsel, and Bond Counsel's opinions are not binding on the IRS. The IRS has an ongoing program of auditing the tax-exempt status of the interest on tax-exempt obligations. If an audit of the Obligations is commenced, under current procedures the IRS is likely to treat the City as the "taxpayer," and the owners of the Obligations would have no right to participate in the audit process. In responding to or defending an audit of the tax-exempt status of the interest on the Obligations, the City may have different or conflicting interests from the owners of the Obligations. Public awareness of any future audit of the Obligations could adversely affect the value and liquidity of the Obligations during the pendency of the audit, regardless of its ultimate outcome.

Except as described above, Bond Counsel expresses no other opinion with respect to any other federal, state or local tax consequences under present law, or proposed legislation, resulting from the receipt or accrual of interest on, or the acquisition or disposition of, the Obligations. Prospective purchasers of the Obligations should be aware that the ownership of tax-exempt obligations such as the Obligations may result in collateral federal tax consequences to, among others, financial institutions, life insurance companies, property and casualty insurance companies, certain foreign corporations doing business in the United States, S corporations with subchapter C earnings and profits, individual recipients of Social Security or Railroad Retirement benefits, individuals otherwise qualifying for the earned income tax credit, owners of an interest in a FASIT, and taxpayers who may be deemed to have incurred or continued indebtedness to purchase or carry, or who have paid or incurred certain expenses allocable to, tax-exempt obligations. Prospective purchasers should consult their own tax advisors as to the applicability of these consequences to their particular circumstances.

On September 12, 2011, President Obama submitted to Congress the "American Jobs Act of 2011" (the "American Jobs Act"), which, if enacted, could result in additional federal income tax being imposed on certain owners of tax-exempt obligations, including the Obligations, for tax years beginning on or after January 1, 2013. As proposed, the American Jobs Act would limit for certain individual taxpayers the value of certain deductions and exclusions, including the exclusion for tax-exempt interest, to 28 percent irrespective of the actual marginal tax rate imposed on such taxpayers. The American Jobs Act or other proposed legislation, if enacted, could directly or indirectly reduce or eliminate the benefit of the exclusion of interest on the Obligations from gross income for federal income tax purposes. The introduction or enactment of the American Jobs Act or other proposed legislation could also affect the value and liquidity of the Obligations. Prospective purchasers of the Obligations should consult with their own tax advisors with respect to the American Jobs Act or other pending or proposed tax legislation.

TAX ACCOUNTING TREATMENT OF DISCOUNT AND PREMIUM ON CERTAIN OBLIGATIONS. . . The initial public offering price of certain Obligations (the "Discount Obligations") may be less than the amount payable on such Obligations at maturity. An amount equal to the difference between the initial public offering price of a Discount Obligation (assuming that a substantial amount of the Discount Obligations of that maturity are sold to the public at such price) and the amount payable at maturity constitutes original issue discount to the initial purchaser of such Discount Obligation. A portion of such original issue discount allocable to the holding period of such Discount Obligation by the initial purchaser will, upon the disposition of such Discount Obligation (including by reason of its payment at maturity), be treated as interest excludable from gross income, rather than as taxable gain, for federal income

tax purposes, on the same terms and conditions as those for other interest on the Obligations described above under "Tax Exemption." Such interest is considered to be accrued actuarially in accordance with the constant interest method over the life of a Discount Obligation, taking into account the semiannual compounding of accrued interest, at the yield to maturity on such Discount Obligation and generally will be allocated to an initial purchaser in a different amount from the amount of the payment denominated as interest actually received by the initial purchaser during the tax year.

However, such interest may be required to be taken into account in determining the alternative minimum taxable income of a corporation, for purposes of calculating a corporation's alternative minimum tax imposed by Section 55 of the Code, and the amount of the branch profits tax applicable to certain foreign corporations doing business in the United States, even though there will not be a corresponding cash payment. In addition, the accrual of such interest may result in certain other collateral federal income tax consequences to, among others, financial institutions, life insurance companies, property and casualty insurance companies, S corporations with "subchapter C" earnings and profits, individual recipients of Social Security or Railroad Retirement benefits, individuals otherwise qualifying for the earned income tax credit, owners of an interest in a FASIT, and taxpayers who may be deemed to have incurred or continued indebtedness to purchase or carry, or who have paid or incurred certain expenses allocable to, tax-exempt obligations. Moreover, in the event of the redemption, sale or other taxable disposition of a Discount Obligation by the initial owner prior to maturity, the amount realized by such owner in excess of the basis of such Discount Obligation in the hands of such owner (adjusted upward by the portion of the original issue discount allocable to the period for which such Discount Obligation was held) is includable in gross income.

Owners of Discount Obligations should consult with their own tax advisors with respect to the determination of accrued original issue discount on Discount Obligations for federal income tax purposes and with respect to the state and local tax consequences of owning and disposing of Discount Obligations. It is possible that, under applicable provisions governing determination of state and local income taxes, accrued interest on Discount Obligations may be deemed to be received in the year of accrual even though there will not be a corresponding cash payment.

The initial public offering price of certain Obligations (the "Premium Obligations") may be greater than the amount payable on such Obligations at maturity. An amount equal to the difference between the initial public offering price of a Premium Obligation (assuming that a substantial amount of the Premium Obligations of that maturity are sold to the public at such price) and the amount payable at maturity constitutes premium to the initial purchaser of such Premium Obligations. The basis for federal income tax purposes of a Premium Obligation in the hands of such initial purchaser must be reduced each year by the amortizable Obligation premium, although no federal income tax deduction is allowed as a result of such reduction in basis for amortizable bond premium. Such reduction in basis will increase the amount of any gain (or decrease the amount of any loss) to be recognized for federal income tax purposes upon a sale or other taxable disposition of a Premium Obligation. The amount of premium which is amortizable each year by an initial purchaser is determined by using such purchaser's yield to maturity.

Purchasers of the Premium Obligations should consult with their own tax advisors with respect to the determination of amortizable bond premium on Premium Obligations for federal income tax purposes and with respect to the state and local tax consequences of owning and disposing of Premium Obligations.

CONTINUING DISCLOSURE OF INFORMATION

In the Ordinances, the City has made the following agreement for the benefit of the registered and beneficial owners of the Obligations. The City is required to observe the agreement for so long as it remains obligated to advance funds to pay the Obligations. Under the agreement, the City will be obligated to provide certain updated financial information and operating data annually, and timely notice of specified events, to the Municipal Securities Rulemaking Board (the "MSRB").

ANNUAL REPORTS... The City will provide certain updated financial information and operating data to the MSRB annually. The information to be updated includes all quantitative financial information and operating data with respect to the City of the general type included in this Official Statement under Tables numbered 1 through 5 and 7 through 14 and in Appendix B. The City will update and provide this information within six months after the end of each fiscal year ending in or after 2011.

The financial information and operating data to be provided may be set forth in full in one or more documents or may be included by specific reference to any document available to the public on the MSRB's Internet Web site or filed with the Securities and Exchange Commission (the "SEC"), as permitted by SEC Rule 15c2-12 (the "Rule"). The updated information will include audited financial statements, if the City commissions an audit and it is completed by the required time. If audited financial statements are not available by the required time, the City will provide unaudited financial information of the general type described in the preceding paragraph by the required time, and audited financial statements when and if such audited financial statements become available. Any such financial statements will be prepared in accordance with the accounting principles described in Appendix B or such other accounting principles as the City may be required to employ from time to time pursuant to State law or regulation.

The City's current fiscal year end is September 30. Accordingly, it must provide updated information by March 31 in each year, unless the City changes its fiscal year. If the City changes its fiscal year, it will notify the MSRB of the change.

NOTICE OF CERTAIN EVENTS... The City will also provide timely notices of certain events to the MSRB. The City will provide notice of any of the following events with respect to the Obligations to the MSRB in a timely manner (but not in excess of ten business days after the occurrence of the event): (1) principal and interest payment delinquencies; (2) non-payment related defaults, if material; (3) unscheduled draws on debt service reserves reflecting financial difficulties; (4) unscheduled draws on credit enhancements reflecting financial difficulties; (5) substitution of credit or liquidity providers, or their failure to perform; (6) adverse tax opinions, the issuance by the Internal Revenue Service of proposed or final determinations of taxability, Notices of Proposed Issue (IRS Form 5701-TEB), or other material notices or determinations with respect to the tax status of the Obligations, or other material events affecting the tax status of the Obligations; (7) modifications to rights of holders of the Obligations, if material; (8) Obligation calls, if material, and tender offers; (9) defeasances; (10) release, substitution, or sale of property securing repayment of the Obligations, if material; (11) rating changes; (12) bankruptcy, insolvency, receivership, or similar event of the City, which shall occur as described below; (13) the consummation of a merger, consolidation, or acquisition involving the City or the sale of all or substantially all of its assets, other than in the ordinary course of business, the entry into of a definitive agreement to undertake such an action or the termination of a definitive agreement relating to any such actions, other than pursuant to its terms, if material; and (14) appointment of a successor or additional trustee or the change of name of a trustee, if material. In addition, the City will provide timely notice of any failure by the City to provide annual financial information in accordance with their agreement described above under "Annual Reports".

For these purposes, any event described in (12) in the immediately preceding paragraph is considered to occur when any of the following occur: the appointment of a receiver, fiscal agent, or similar officer for the City in a proceeding under the United States Bankruptcy Code or in any other proceeding under state or federal law in which a court or governmental authority has assumed jurisdiction over substantially all of the assets or business of the City, or if such jurisdiction has been assumed by leaving the existing governing body and officials or officers in possession but subject to the supervision and orders of a court or governmental authority, or the entry of an order confirming a plan of reorganization, arrangement, or liquidation by a court or governmental authority having supervision or jurisdiction over substantially all of the assets or business of the City.

AVAILABILITY OF INFORMATION... The City has agreed to provide the foregoing financial and operating information only as described above. Investors may access continuing disclosure information filed with the MSRB free of charge at www.emma.msrb.org.

LIMITATIONS AND AMENDMENTS. . . The City has agreed to update information and to provide notices of certain specified events only as described above. The City has not agreed to provide other information that may be relevant or material to a complete presentation of its financial results of operations, condition or prospects or agreed to update any information that is provided, except as described above. The City makes no representation or warranty concerning such information or concerning its usefulness to a decision to invest in or sell Obligations at any future date. The City disclaims any contractual or tort liability for damages resulting in whole or in part from any breach of its continuing disclosure agreement or from any statement made pursuant to its agreement, although the registered and beneficial owners of Obligations may seek a writ of mandamus to compel the City to comply with its agreement.

The City may amend its continuing disclosure agreement from time to time to adapt to changed circumstances that arise from a change in legal requirements, a change in law, or a change in the identity, nature, status or type of operations of the City, if (i) the agreement, as amended, would have permitted an underwriter to purchase or sell Obligations in the offering described herein in compliance with the Rule, taking into account any amendments or interpretations of the Rule to the date of such amendment, as well as such changed circumstances, and (ii) either (a) the registered and beneficial owners of a majority in aggregate principal amount of the outstanding Obligations consent to the amendment or (b) any person unaffiliated with the City (such as nationally recognized bond counsel) determines that the amendment will not materially impair the interests of the registered and beneficial owners of the Obligations. The City may also amend or repeal the provisions of this continuing disclosure agreement if the SEC amends or repeals the applicable provisions of the Rule or a court of final jurisdiction enters judgment that such provisions of the Rule are invalid, but only if and to the extent that the provisions of this sentence would not prevent an underwriter from lawfully purchasing or selling Obligations in the primary offering of the Obligations. If the City so amends the continuing disclosure agreement, it has agreed to include with the next financial information and operating data provided in accordance with its agreement described above under "Annual Reports" an explanation, in narrative form, of the reasons for the amendment and of the impact of any change in the type of financial information and operating data so provided.

COMPLIANCE WITH PRIOR UNDERTAKINGS... During the last five years, the City has complied in all material respects with all continuing disclosure agreements made by it in accordance with the Rule.

OTHER INFORMATION

RATINGS

The Obligations have been rated "AA+" with a Stable outlook by Standard and Poor's Ratings Services, a Standard and Poor's Financial Services LLC business ("S&P") and "AA+" with a Stable outlook by Fitch Ratings ("Fitch") without regard to credit enhancement. An explanation of the significance of such ratings may be obtained from the company furnishing the rating. The ratings reflect only the respective views of such organizations and the City makes no representation as to the appropriateness of the ratings. There is no assurance that such ratings will continue for any given period of time or that they will not be revised downward or withdrawn entirely by either or both of such rating companies, if in the judgment of either or both companies, circumstances so warrant. Any such downward revision or withdrawal of such ratings, or either of them, may have an adverse effect on the market price of the Obligations.

LITIGATION

City staff believes there is no pending litigation against the City that would have a material adverse financial impact upon the City or its operations.

REGISTRATION AND QUALIFICATION OF OBLIGATIONS FOR SALE

The sale of the Obligations has not been registered under the Federal Securities Act of 1933, as amended, in reliance upon the exemption provided thereunder by Section 3(a)(2); and the Obligations have not been qualified under the Securities Act of Texas in reliance upon various exemptions contained therein; nor have the Obligations been qualified under the securities acts of any jurisdiction. The City assumes no responsibility for qualification of the Obligations under the securities laws of any jurisdiction in which the Obligations may be sold, assigned, pledged, hypothecated or otherwise transferred. This disclaimer of responsibility for qualification for sale or other disposition of the Obligations shall not be construed as an interpretation of any kind with regard to the availability of any exemption from securities registration provisions.

LEGAL INVESTMENTS AND ELIGIBILITY TO SECURE PUBLIC FUNDS IN TEXAS

Section 1201.041 of the Public Security Procedures Act (V.T.C.A., Chapter 1201, Government Code, as amended) provides that the Obligations are negotiable instruments, investment securities governed by V.T.C.A., Chapter 8, Business and Commerce Code, as amended, and are legal and authorized investments for insurance companies, fiduciaries, trustees, or for the sinking funds of municipalities or other political subdivisions or public agencies of the State. With respect to investment in the Obligations by municipalities or other political subdivisions or public agencies of the State, the Public Funds Investment Act, V.T.C.A., Government Code, Chapter 2256, as amended, requires that the Obligations be assigned a rating of not less than "A" or its equivalent as to investment quality by a national rating agency. See "OTHER INFORMATION – Ratings" herein. In addition, various provisions of the Texas Finance Code provide that, subject to a prudent investor standard, the Obligations are legal investments for state banks, savings banks, trust companies with capital of one million dollars or more, and savings and loan associations. The Obligations are eligible to secure deposits of any public funds of the State, its agencies, and its political subdivisions, and are legal security for those deposits to the extent of their market value. No review by the City has been made of the laws in other states to determine whether the Obligations are legal investments for various institutions in those states. No representation is made that the Obligations will be acceptable to public entities to secure their deposits or acceptable to such institutions for investment purposes.

The City made no investigation of other laws, rules, regulations or investment criteria which might apply to such institutions or entities or which might limit the suitability of the Obligations for any of the foregoing purposes or limit the authority of such institutions or entities to purchase or invest in the Obligations for such purposes.

LEGAL OPINIONS

The City will furnish to the Underwriters complete transcripts of proceedings had incident to the authorization and issuance of the Bonds and the Certificates, including the unqualified approving legal opinions of the Attorney General of Texas approving the Initial Bond and the Initial Certificate, respectively, and to the effect that the Obligations are valid and legally binding obligations of the City, and based upon examination of such transcripts of proceedings, the approving legal opinions of Bond Counsel, to like effect and to the effect that the interest on the respective Obligations will be excludable from gross income for federal income tax purposes under Section 103(a) of the Code, subject to the matters described under "TAX MATTERS" herein, including the alternative minimum tax on corporations. Bond Counsel was not requested to participate, and did not take part, in the preparation of the Official Statement, and such firm has not assumed any responsibility with respect thereto or undertaken independently to verify any of the information contained therein, except that, in its capacity as Bond Counsel, such firm has reviewed the information under the captions and subcaptions "BOok-Entry-Only System," "Obligationholders' Remedies" and the last sentence under "TAX Rate Limitation"), "TAX MATTERS" and "CONTINUING DISCLOSURE OF

INFORMATION" (except for the information under the subcaption "Compliance with Prior Undertakings"), and the subcaptions "Registration and Qualification of Obligations for Sale," "Legal Investments and Eligibility to Secure Public Funds in Texas" and "Legal Opinions" (except for the last sentence of the first paragraph thereof) under the caption "OTHER INFORMATION" in the Official Statement and such firm is of the opinion that the information relating to the Obligations and the legal issues contained under such captions and subcaptions is an accurate and fair description of the laws and legal issues addressed therein and, with respect to the Obligations, such information conforms to the provisions of the respective Ordinances. The legal fee to be paid Bond Counsel for services rendered in connection with the issuance of the Obligations is contingent on the sale and delivery of the Obligations. The respective legal opinions will accompany the Obligations deposited with DTC or will be printed on the Obligations in the event of the discontinuance of the Book-Entry-Only System. Certain matters relating to the Obligations will be passed upon for the Underwriters by West & Associates, LLP, Dallas, Texas, Counsel to the Underwriters, whose fee is contingent upon the sale and delivery of the Obligations.

The legal opinions to be delivered concurrently with the delivery of the Obligations express the professional judgment of the attorneys rendering the opinions as to the legal issues explicitly addressed therein. In rendering a legal opinion, the attorney does not become an insurer or guarantor of that expression of professional judgment, of the transaction opined upon, or of the future performance of the parties to the transaction. Nor does the rendering of an opinion guarantee the outcome of any legal dispute that may arise out of the transaction.

VERIFICATION OF ARITHMETICAL AND MATHEMATICAL CALCULATIONS

Grant Thornton LLP, a firm of independent public accountants, will deliver to the City, on or before the settlement date of the Bonds, its verification report indicating that it has verified, in accordance with attestation standards established by the American Institute of Certified Public Accountants, the mathematical accuracy of (a) the mathematical computations of the adequacy of the cash and the maturing principal of and interest on the Federal Securities, to pay, when due, the maturing principal of, interest on and related call premium requirements, if any, of the 2011A Refunded Obligations and (b) the mathematical computations of yield used by Bond Counsel to support its opinion that interest on the Bonds will be excluded from gross income for federal income tax purposes.

The verification performed by Grant Thornton LLP will be solely based upon data, information and documents provided to Grant Thornton LLP by First Southwest Company on behalf of the City. Grant Thornton LLP has restricted its procedures to recalculating the computations provided by First Southwest Company on behalf of the City and has not evaluated or examined the assumptions or information used in the computations.

FINANCIAL ADVISOR

First Southwest Company is employed as Financial Advisor to the City in connection with the issuance of the Obligations. The Financial Advisor's fee for services rendered with respect to the sale of the Obligations is contingent upon the issuance and delivery of the Obligations. First Southwest Company, in its capacity as Financial Advisor, does not assume any responsibility for the information, covenants and representations contained in any of the legal documents with respect to the federal income tax status of the Obligations, or the possible impact of any present, pending or future actions taken by any legislative or judicial bodies.

The Financial Advisor to the City has provided the following sentence for inclusion in this Official Statement. The Financial Advisor has reviewed the information in this Official Statement in accordance with, and as part of, its responsibilities to the City and, as applicable, to investors under the federal securities laws as applied to the facts and circumstances of this transaction, but the Financial Advisor does not guarantee the accuracy or completeness of such information.

UNDERWRITING FOR THE OBLIGATIONS

The Underwriters have agreed, subject to certain conditions, to purchase the Bonds from the City, at an underwriting discount of \$182,891.66. The Underwriters are obligated to purchase all of the Bonds if any Bonds are purchased. The Bonds to be offered to the public may be offered and sold to certain dealers (including the Underwriters and other dealers depositing Bonds into investment trusts) at prices lower than the public offering prices of such Bonds and such public offering prices may be changed, from time to time, by the Underwriters.

The Underwriters have agreed, subject to certain conditions, to purchase the Certificates from the City, at an underwriting discount of \$50,180.39. The Underwriters are obligated to purchase all of the Certificates if any Certificates are purchased. The Certificates to be offered to the public may be offered and sold to certain dealers (including the Underwriters and other dealers depositing Certificates into investment trusts) at prices lower than the public offering prices of such Certificates and such public offering prices may be changed, from time to time, by the Underwriters.

FORWARD-LOOKING STATEMENTS DISCLAIMER

The statements contained in this Official Statement, and in any other information provided by the City, that are not purely historical, are forward-looking statements, including statements regarding the City's expectations, hopes, intentions, or strategies regarding the future. Readers should not place undue reliance on forward-looking statements. All forward-looking statements included in this Official Statement are based on information available to the City on the date hereof, and the City assumes no obligation to update any such forward-looking statements. The City's actual results could differ materially from those discussed in such forward-looking statements.

The forward-looking statements included herein are necessarily based on various assumptions and estimates and are inherently subject to various risks and uncertainties, including risks and uncertainties relating to the possible invalidity of the underlying assumptions and estimates and possible changes or developments in social, economic, business, industry, market, legal, and regulatory circumstances and conditions and actions taken or omitted to be taken by third parties, including customers, suppliers, business partners and competitors, and legislative, judicial, and other governmental authorities and officials. Assumptions related to the foregoing involve judgments with respect to, among other things, future economic, competitive, and market conditions and future business decisions, all of which are difficult or impossible to predict accurately and many of which are beyond the control of the City. Any of such assumptions could be inaccurate and, therefore, there can be no assurance that the forward-looking statements included in this Official Statement will prove to be accurate.

MISCELLANEOUS

The financial data and other information contained herein have been obtained from the City's records, audited financial statements and other sources which are believed to be reliable. There is no guarantee that any of the assumptions or estimates contained herein will be realized. All of the summaries of the statutes, documents and resolutions contained in this Official Statement are made subject to all of the provisions of such statutes, documents and resolutions. These summaries do not purport to be complete statements of such provisions and reference is made to such documents for further information. Reference is made to original documents in all respects.

Each of the Ordinances has authorized the issuance of the Obligations and approved the form and content of this Official Statement, and any addenda, supplement or amendment thereto, and authorized its further use in the reoffering of the Obligations by the Underwriters.

Charles England Mayor City of Grand Prairie, Texas

ATTEST:

Cathy Dimaggio City Secretary City of Grand Prairie, Texas (This Page Intentionally Blank)

General Obligation Bonds, Series 2002-A					
Original	Original	Original Interest			
Dated Date	Maturity Date Rates			Amount	
9/1/2002	2/15/2013	2/15/2013 3.900%		490,000	
	2/15/2014	4.000%		510,000	
	2/15/2015	4.200%		530,000	
	2/15/2016	4.300%		555,000	
	2/15/2017	4.400%		580,000	
	2/15/2018	4.500%		605,000	
	2/15/2019	4.600%		635,000	
	2/15/2020	4.700%		665,000	
	2/15/2021	4.800%		700,000	
	2/15/2022	4.875%		735,000	
			\$	6,005,000	

Combination Tax and Tax Increment Certificates of Obligation, Series 2002-B

Original	Original Interest			
Dated Date	Maturity Date	Rates	Amount	
2/15/2002	2/15/2013	4.500%	\$	165,000
	2/15/2014	4.550%	170,000	
	2/15/2015	4.650%		180,000
	2/15/2016	4.750%		185,000
	2/15/2017	4.850%		195,000
	2/15/2018	4.900%		205,000
	2/15/2019 (1)	5.000%		220,000
	2/15/2020 (1)	5.000%		230,000
			\$	1,550,000

(1) Represents a scheduled mandatory sinking fund redemption of a term certificate with a final maturity of February 15, 2020.

The Series 2002A Bonds and the Series 2002B Certificates will be redeemed on February 15, 2012 at a price of par plus accrued interest to the redemption date.

Combination 1 ax and Revenue Certificates of Obligation, Series 2002-C					
Original	Original	Interest			
Dated Date	Maturity Date Rates			Amount	
9/1/2002	2/15/2013	3.850%	\$ 95,000		
	2/15/2014	4.000%		95,000	
	2/15/2015	4.100%		100,000	
	2/15/2016	4.250%	105,000		
	2/15/2017	4.350%	110,000		
	2/15/2018	4.450%	115,000		
	2/15/2019	4.550%		120,000	
	2/15/2020	4.650%		125,000	
	2/15/2021	4.750%		135,000	
	2/15/2022	4.750%		140,000	
			\$	1,140,000	

General Obligation Refunding and Improvement Bonds, Series 2002

Original	Original	Interest		
Dated Date	Maturity Date	Rates		Amount
2/15/2002	2/15/2013	4.500%	\$	320,000
	2/15/2014	4.500%		465,000
	2/15/2015	4.600%		485,000
	2/15/2016	4.700%		505,000
	2/15/2017	4.800%		530,000
	2/15/2018	5.000%		560,000
	2/15/2019	5.000%		585,000
	2/15/2020	5.000%		455,000
	2/15/2021	5.000%		475,000
	2/15/2022	5.000%		505,000
			\$	4,885,000

The Series 2002C Certificates and the Series 2002 Bonds will be redeemed on February 15, 2012 at a price of par plus accrued interest to the redemption date.

General Obligation Refunding and Improvement Bonds, Series 2004A					
Original	Original	Original Interest			
Dated Date	Maturity Date Rates		Amount		
8/15/2004	2/15/2013	4.000%	\$ 525,000		
	2/15/2014	4.000%	420,000		
	2/15/2015	4.000%	450,000		
	2/15/2016	4.000%	240,000		
	2/15/2017	4.500%	250,000		
	2/15/2018	4.500%	260,000		
	2/15/2019	4.500%	280,000		
	2/15/2020	4.500%	660,000		
	2/15/2021	4.500%	690,000		
	2/15/2022	4.500%	725,000		
	2/15/2023	4.625%	755,000		
	2/15/2024	4.750%	795,000		
			\$ 6,050,000		

General Obligation Refunding and Improvement Bonds, Series 2004A

Combination Tax and Revenue Certificates of Obligations, Series 2004B

Original	Original	Interest		
Dated Date	Maturity Date	Rates	Amount	
8/15/2004	2/15/2013	4.000%	\$ 890,000	
	2/15/2014	4.000%	930,000	
	2/15/2015	4.000%	730,000	
	2/15/2016	4.500%	760,000	
	2/15/2017	4.500%	795,000	
	2/15/2018	4.500%	835,000	
	2/15/2019	4.500%	875,000	
	2/15/2020	4.500%	910,000	
	2/15/2021	4.500%	850,000	
	2/15/2022	4.500%	890,000	
	2/15/2023	4.625%	935,000	
	2/15/2024	4.750%	980,000	
			\$ 10,380,000	

The Series 2004A Bonds and the Series 2004B Certificates will be redeemed on February 15, 2012 at a price of par plus accrued interest to the redemption date.

Combination Tax and Revenue Certificates of Obligation, Series 2004								
Original	Original	Interest						
Dated Date	Maturity Date	Rates	tes Amount					
3/1/2004	2/15/2013	4.000%	\$ 165,000					
	2/15/2014	4.000%		170,000				
	2/15/2015	4.000%		175,000				
	2/15/2016	4.000%		185,000				
	2/15/2017	4.000%	190,000					
	2/15/2018	4.000%		200,000				
	2/15/2019	4.000%					205,000	
	2/15/2020	4.100%	215,000					
	2/15/2021	4.200%		225,000				
	2/15/2022	4.300%		235,000				
	2/15/2023	4.400%		245,000				
	2/15/2024	4.450%	255,000					
			\$	2,465,000				

Combination Tax and Revenue Certificates of Obligation, Series 2004

General Obligation Bonds, Series 2004	
---------------------------------------	--

Original	Original	Interest		
Dated Date	Maturity Date	Rates	Amount	
3/1/2004	2/15/2013	4.000%	\$ 220,000	
	2/15/2014	4.000%	230,000	
	2/15/2015	4.000%	235,000	
	2/15/2016	4.000%	245,000	
	2/15/2017	4.000%	255,000	
	2/15/2018	4.000%	270,000	
	2/15/2019	4.000%	280,000	
	2/15/2020	4.100%	290,000	
	2/15/2021	4.200%	300,000	
	2/15/2022	4.300%	315,000	
	2/15/2023	4.400%	330,000	
	2/15/2024	4.450%	345,000	
			\$ 3,315,000	

The Series 2004 Certificates and the Series 2004 Bonds will be redeemed on February 15, 2012 at a price of par plus accrued interest to the redemption date.

SCHEDULE I - Continued

General Obligation Bonds, Series 2005A						
Original	Original	Interest	Prine	Principal Amount		cipal Amount
Dated Date	Maturity Date	Rates Outstanding		Outstanding		ng Refunded
9/1/2005	2/15/2018	4.000%	\$	120,000	\$	120,000
	2/15/2019	4.000%		125,000		125,000
	2/15/2020	4.100%		125,000		125,000
	2/15/2021	4.100%		130,000		130,000
	2/15/2022	4.125%		140,000		140,000
	2/15/2023	4.250%		145,000		145,000
	2/15/2024	4.250%		150,000		150,000
	2/15/2025	4.250%		160,000		160,000
			\$	1,095,000	\$	1,095,000

SCHEDULE OF 2011A REFUNDED OBLIGATIONS

Combination Tax and Tax Increment Certificates of Obligation, Series 2005A (Reinvestment Zone Number Two)

Original	Original	Interest	Princi	Principal Amount		Principal Amount	
Dated Date	Maturity Date	Rates Outstanding Being		Outstanding		g Refunded	
3/15/2005	2/15/2018	4.500%	\$	55,000	\$	35,000	
	2/15/2019	4.500%		60,000		35,000	
	2/15/2020	4.500%		60,000		35,000	
			\$	175,000	\$	105,000	

The Series 2005A Bonds and the Series 2005A Certificates will be redeemed on February 15, 2013 at a price of par plus accrued interest to the redemption date.

Original	Original	Interest	Prine	Principal Amount		Principal Amount	
Dated Date	Maturity Date	Rates	0	Outstanding		g Refunded	
3/15/2005	2/15/2018	4.500%	\$	\$ 130,000		80,000	
	2/15/2019	4.500%		140,000		85,000	
	2/15/2020	4.500%		145,000		90,000	
	2/15/2021	4.500%		150,000		90,000	
	2/15/2022	4.500%		155,000		95,000	
	2/15/2023	4.500%		160,000		95,000	
	2/15/2024	4.500%		170,000		105,000	
	2/15/2025	4.500%		180,000		110,000	
			\$	1,230,000	\$	750,000	

Combination Tax and Revenue Certificates of Obligation, Series 2005

General Obligation Refunding and Improvement Bonds, Series 2005

Original	Original	Interest	Princ	Principal Amount		cipal Amount
Dated Date	Maturity Date	Rates	0	utstanding	Being Refund	
3/15/2005	2/15/2018	4.500%	\$	890,000	\$	540,000
	2/15/2019	4.500%		610,000		370,000
	2/15/2020	4.500%		640,000		390,000
	2/15/2021	4.500%		210,000		130,000
	2/15/2022	4.500%		220,000		135,000
	2/15/2023	4.500%		230,000		140,000
	2/15/2024	4.500%		240,000		145,000
	2/15/2025	4.500%		250,000		150,000
			\$	3,290,000	\$	2,000,000

The Series 2005 Certificates and the Series 2005 Bonds will be redeemed on February 15, 2013 at a price of par plus accrued interest to the redemption date.

APPENDIX A

GENERAL INFORMATION REGARDING THE CITY

(This Page Intentionally Blank)

THE CITY

LOCATION

The City of Grand Prairie, Texas (the "City"), is centrally located amid the estimated 6 million people in the Dallas/Fort Worth Area. The community, with an estimated population of 175,396 (Census 2010), stretches 28 miles long by about eight miles at its widest point. The City covers about 80 square miles.

TRANSPORTATION

The City has access to four major interstate highway systems - I-20, I-30, I-35 & I-45 - five state highway systems - SH 360, SH 180, SH 303, Loop 12 and FM 1382 - and U.S. 287 run through the City or are within 15-30 minutes.

- IH 20: an eight-lane east-west expressway that passes through south of the City, linking the City to Dallas and Fort Worth. West of Fort Worth, IH 20 leads to Abilene and Odessa. Eastward destinations on IH 20 are Tyler, Longview and Shreveport, La.
- IH 30: a six-lane east-west expressway that passes through north of the City and also links the City to Dallas and Fort Worth. IH 30 links to IH 20 in west Fort Worth. Eastward destinations on IH 30 are Greenville, Texarkana and Arkansas.
- SH 360: a six-lane north-south expressway running along the western edge of the city, a key route to Dallas-Fort Worth International Airport.
- SH 161: a four and six-lane north-south tollway to run 10.5 miles through Grand Prairie from the northern City limits to I-20. The frontage of the highway is under construction.

The City's Municipal Airport serves small piston planes to large business turboprop aircraft and helicopters. The airport has a 4,000-foot-long, 75-foot-wide lighted, concrete runway, repair service and cargo handling, a helipad, dining facilities, and support facilities for training, private aviation and business flying activities. The airport is designated in the FAA National Plan of Integrated Airport System and the Texas Aeronautical Facilities Plan. Hangar space is available for nearly 233 aircraft, with tie-down space and FBO services available.

The Dallas/Fort Worth International Airport, the 3rd largest airport in the world in terms of operations (8th in terms of passengers), lies about five miles north of the City's northern border. It serves 57 million passengers and provides nonstop service to 191 domestic and international destinations (<u>www.dfwairport.com</u>).

POPULATION

The estimated population for 2011 is 175,960. From the 1990 Census to the 2010 Census, the City's population increased 38 percent.

DEMOGRAPHICS

2010 Census estimates of the City Non-Hispanic population breakdown were 29.1 percent white, 19.6 percent black, 6.5 percent Asian and Pacific Islander, 0.4 percent American Indian, 1.7 percent other, Hispanic of any race comprises 42.7% of the populaton.

About 42.7 percent of the population was estimated to be of Hispanic origin in 2010.

In the 2000 Census, the composition was 47.2 percent white, 13.3 percent black, 0.53 percent American Indian, 4.4 percent Asian or Pacific Islander and 1.57 percent other race, 33 percent were of Hispanic origin.

Age distribution estimates of residents, according to the 2000 Census, are 58.0 percent ages 20 and older, 5.0 percent older than 64, and 42.0 percent younger than 20.

The 2009 median household income was estimated to be \$49,542 (American Community Survey Census).

INDUSTRIAL BASE

Wholesale trade (distribution), manufacturing and retail trade companies are the largest industrial sectors in the City.

INDUSTRY PROFILE, 2010

Industry	Percent of Total gross sales
Construction	5.4%
Finance, Insurance	0.1%
M anufacturing	30.4%
Retail	21.9%
Other Services (Ex Public Administration)	1.8%
Transportation, Warehousing	0.5%
Wholesale Trade	20.2%
Ag, forestry, fishing	0.0%
Mining	0.0%
Utilities	0.0%
Information	0.2%
Real Estate, Rental, Leasing	3.6%
Professional, Scientific, Tech Svcs	0.9%
Management of Companies, Enterprises	2.2%
Administrative, Support, Waste Mgmt, Remediation Svcs	1.4%
Educational Services	0.3%
Health Care, Social Assistance	0.7%
Arts, Entertainment, Recreation	0.7%
Accommodation, Food Services	7.8%

Source: Texas Comptroller.

LABOR FORCE

The City's Household Employment Annual Averages

Year	Civilian Labor Force	Employment	Unemployment	Unemployment Rate
2007	75,797	72,455	3,342	4.4%
2008	76,670	72,637	4,033	5.3%
2009	77,411	70,987	6,424	8.3%
2010	78,893	71,848	7,045	8.9%
2011 (1)	79,596	72,703	6,893	8.7%

Source: Texas Workforce Commission. (1) 2011 based on average through August 2011.

EMPLOYERS

Company	Product-Service	Estimated Employees
Grand Prairie ISD	Administration of Education Programs	3,200
Lockheed Martin Missiles and Fire Control	Research & Development in the Physical, Engineering & Sciences	3,000
Poly-America Inc	Unsupported Plastics Packaging Firm and Sheet Manufacturing	2,000
Bell Helicopter-Textron	Aircraft Manufacturing	1,300
City of Grand Prairie	Public Administration	1,100
Lone Star Park at Grand Prairie	Racetracks	1,000
Triumph Aero Structures - Vought	Aircraft Engine and Engine Parts Manufacturing	750
Wal-Mart	Warehouse, Clubs and Superstores	600
Siemens Energy & Automation	Switchgear and Switchboard Apparatus Manufacturing	500
American Eurocopter	Aircraft Manufacturing	500
Republic National Distributing	Wine and Distilled Beverage Wholesaler	500
Hanson Pipe & Products	Concrete Pipe Manufacturing	400
Office Depot	Retail	400
Texas Dept. of Health and Human Resources	Administration of Human Resources Program	400

RECREATION

Recreational facilities include the 7,500-acre Joe Pool Lake, championship-level Tangle Ridge Golf Club, Lone Star Park at Grand Prairie and more than 52 public parks on 4,900 acres.

Parks and Recreation facilities include an extreme skate park, two multipurpose recreation centers, an active adult center, a senior center, indoor pool, three outdoor pools, five softball and baseball complexes, two golf courses, 32 tennis courts, a soccer complex, a central park and the recently acquired lake parks on Joe Pool Lake.

Ripley's Believe It Or Not, The Palace of Wax and Trader's Village in the City are popular entertainment and shopping locations. Nearby are Six Flags over Texas in Arlington and zoos, art museums, symphonies and ballet in Dallas and Fort Worth.

- One of three Class 1 horse-racing tracks in Texas, Lone Star Park at Grand Prairie opened for live races in April 1997. The track's simulcast pavilion opened in mid-1996.
- Professional Sports: the Dallas Cowboys of the National Football League, the Texas Rangers of Major League Baseball, the Dallas Mavericks of the National Basketball Association, the Dallas Stars of the National Hockey League, the FC Dallas of Major League Soccer and the Grand Prairie Air Hogs of the American Associate of Independent Baseball. All have home games within 5-25 minutes of the City.
- NCAA-event schools: Southern Methodist University and Texas Christian University in Dallas and Fort Worth.

Cedar Hill State Park, just east of south of the City, offers 355, mostly wooded campsites in the Dallas-Fort Worth hill country. Among park facilities are two lighted fishing jetties and boat access to Joe Pool Lake.

EDUCATION

Seven public universities and eight independent universities, including health related education facilities, in the region totaled enrollment of 139,860 in 2010 (Texas Higher Education Coordinating Board). The universities, among them University of Texas campuses (Arlington and Dallas), offer programs from engineering to business and degrees from bachelor's to medical doctorates.

The Dallas and Tarrant counties public community colleges - the nearest of them Mountain View in Dallas, North Lake in Irving, Cedar Valley in Lancaster, the Southeast campus of Tarrant County College in Arlington, and El Centro in Dallas - counted over 140,000 students in 2010 (Texas Higher Education Coordinating Board). Additionally, three technically oriented post-secondary schools are within 30 minutes of the City.

In addition to their degree programs, many of these colleges and universities offer business consulting, employee training specific to a company's skill demands, community health care services, economic and land development research, computer and information services and library facilities open to the community.

Grand Prairie Independent School District (the "GPISD") and the Arlington ISD (the "AISD") predominate among the six school districts with boundaries in the City.

GPISD comprises 24 elementary schools, seven middle schools, two ninth grade centers, four senior high schools, one alternative education school and one early childhood center. Students whose residences are on the Dallas County side of the City attend GPISD.

Students who reside in Tarrant County and Grand Prairie attend AISD, which comprises of nine high schools, 13 junior high schools, and 52 elementary schools (six in the City). AISD has no junior high schools or high schools in the City.

APPENDIX B

EXCERPTS FROM THE

CITY OF GRAND PRAIRIE, TEXAS

ANNUAL FINANCIAL REPORT

For the Year Ended September 30, 2010

The information contained in this Appendix consists of excerpts from the City of Grand Prairie, Texas Annual Financial Report for the Year Ended September 30, 2010, and is not intended to be a complete statement of the City's financial condition. Reference is made to the complete Report for further information.

(This Page Intentionally Blank)



INDEPENDENT AUDITOR'S REPORT

Honorable Mayor and Members of the City Council CITY OF GRAND PRAIRIE, TEXAS

We have audited the accompanying financial statements of the governmental activities, the business-type activities, the discretely presented component units, each major fund and the aggregate remaining fund information of the City of Grand Prairie (the City) as of and for the year ended September 30, 2010, which collectively comprise the City's basic financial statements, as listed in the table of contents. These basic financial statements are the responsibility of the City's management. Our responsibility is to express an opinion on these basic financial statements based on our audit. We did not audit the component unit financial statements for the Grand Prairie Housing Finance Corporation. Those financial statements were audited by other auditors in accordance with auditing standards generally accepted in the United States of America, whose report thereon has been furnished to us, and our opinion, insofar as it relates to the amounts included for the Grand Prairie Housing Finance Corporation is based on the report of other auditors.

We conducted our audit in accordance with auditing standards generally accepted in the United States of America and *Government Auditing Standards*, issued by the Comptroller General of the United States. Those standards require that we plan and perform the audit to obtain reasonable assurance about whether the financial statements are free of material misstatement. An audit includes examining, on a test basis, evidence supporting the amounts and disclosures in the financial statements. An audit also includes assessing the accounting principles used and significant estimates made by management, as well as evaluating the overall financial statement presentation. We believe that our audit and the reports of other auditors provide a reasonable basis for our opinions.

In accordance with *Government Auditing Standards*, we have also issued our report dated March 25, 2011 on our consideration of the City's internal control over financial reporting and on our tests of its compliance with certain provisions of laws, regulations, contracts, and grant agreements and other matters. The purpose of that report is to describe the scope of our testing of internal control over financial reporting and compliance and the results of that testing, and not to provide an opinion on the internal control over financial reporting or on compliance. That report is an integral part of an audit performed in accordance with *Government Auditing Standards* and should be considered in assessing the results of our audit.

In our opinion the basic financial statements referred to above present fairly, in all material respects, the financial position of the governmental activities, the business-type activities, the discretely presented component units, each major fund, and the aggregate remaining fund information of the City of Grand Prairie at September 30, 2010, and the respective changes in financial position and cash flows, where applicable, thereof, for the year then ended in conformity with accounting principles generally accepted in the United States of America.

AN INDEPENDENT Member of Baker Tilly International WEAVER AND TIDWELL LLP CERTIFIED PUBLIC ACCOUNTANTS AND CONSULTANTS WWW.WEAVERLLP.COM DALLAS 12221 MERIT DRIVE, SUITE 1400, DALLAS, TX 75251 P: (972) 490 1970 F: (972) 702 8321 City of Grand Prairie, Texas March 25, 2011

Page 2

The accompanying management's discussion and analysis, and budget to actual schedules for the General Fund, Crime Tax Sales Tax Fund and Section 8 Fund and schedule of funding progress are not a required part of the basic financial statements but are supplementary information required by the Governmental Accounting Standards Board. We have applied certain limited procedures, which consisted principally of inquiries of management regarding the methods of measurement and presentation of the required supplementary information. However, we did not audit the information and express no opinion on it.

Our audit was made for the purpose of forming opinions on the basic financial statements taken as a whole. The introductory section, combining and individual fund financial statements and schedules and statistical tables listed in the table of contents are presented for purposes of additional analysis and are not a required part of the basic financial statements of the City. The combining and individual fund financial statements and schedules have been subjected to the auditing procedures applied in the audit of the basic financial statements and, in our opinion, are fairly stated, in all material respects in relation to the basic financial statements taken as a whole. The introductory section and statistical tables have not been subjected to the auditing procedures applied in the audit of the basic financial statements and, accordingly, we express no opinion on such data.

Wern and Disurg dis

WEAVER AND TIDWELL, L.L.P.

Dallas, Texas March 25, 2011

MANAGEMENT'S DISCUSSION & ANALYSIS



CITY OF GRAND PRAIRIE, TEXAS MANAGEMENT'S DISCUSSION AND ANALYSIS FOR THE FISCAL YEAR ENDED SEPTEMBER 30, 2010 (Unaudited)

As management of the City of Grand Prairie, Texas ("the City"), we offer to readers of the City's financial statements this narrative overview and analysis of the financial activities of the City for the fiscal year ended September 30, 2010. We encourage readers to consider the information presented here in conjunction with additional information that we have furnished in our letter of transmittal. Also, unless otherwise indicated, all amounts presented are for the City's primary government and exclude any component unit.

FINANCIAL HIGHLIGHTS

- The assets of the City exceeded its liabilities (net assets) at September 30, 2010, by \$632,962,206. Of this amount, \$198,297,079 may be used to meet the government's ongoing obligations to citizens and creditors (unrestricted net assets).
- The City's net assets increased by \$19,257,710 for the fiscal year ended September 30, 2010. Capital contributions from private developers for improvements to the City's infrastructure accounted for \$1,809,525 or 9.4% of the increase in city net assets.
- The City's governmental funds reported combined ending fund balances of \$142,204,155 at September 30, 2010, a decrease of \$46,882,292 in comparison with prior year combined fund balances. Of the governmental funds reported combined fund balances, \$130,113,759 or 91.5% is available for spending within City guidelines (unreserved fund balance).
- The City's unreserved fund balance for the general fund was \$29,794,717 at year end or 36.1% of total general fund expenditures for the reported fiscal year.
- The City's total long-term liabilities of \$396,997,715 decreased by \$19,246,481 or 4.6% during the reported fiscal year. In fiscal year 2010, the City issued general obligation, certificates of obligation, water and wastewater revenue, and TIF-related certificates of obligation and Sales Tax Revenue bonds totaling a combined \$25,810,000.

OVERVIEW OF THE FINANCIAL STATEMENTS

This discussion and analysis are intended to serve as an introduction to the City's basic financial statements. The City's basic financial statements comprise three components: 1) government-wide financial statements, 2) fund financial statements, and 3) notes to the financial statements. This report also contains other supplementary information in addition to the basic financial statements themselves. Such supplementary information is unaudited and is presented to provide the reader with additional information for further analysis.

Government-wide financial statements. The government-wide financial statements are designed to provide readers with a broad overview of the City's finances, in a manner similar to that of a private-sector business.

The statement of net assets presents information on all of the City's assets and liabilities, with the difference between the two reported as net assets. Over time, increases and decreases in net assets may serve as a useful indicator of whether the financial position of the City is improving or deteriorating.

The statement of activities presents information showing how the government's net assets changed during the most recent fiscal year. All changes in net assets are reported as soon as the underlying event giving rise to the change occurs, regardless of the timing of related cash flows. Thus, revenues and expenses are reported in this statement for some items that will only result in cash flows in future fiscal periods (e.g. uncollected taxes and earned but unused vacation leave).

Both of the government-wide financial statements distinguish functions of the City that are principally supported by taxes and intergovernmental revenues (government activities) from other functions that are intended to recover all or a significant portion of their costs through user fees and charges (business-type activities). The governmental activities of the City include public safety, recreation and leisure, development services, and the general government support services. Development services includes among other services the City's planning, public works, transportation, housing, and community development activities. The business-type activities of the City include water and wastewater system, a solid waste sanitary landfill, a storm water drainage utility system, a municipal airport, and municipal golf courses.

The government-wide financial statements include not only the City itself (known as the primary government), but also the Grand Prairie Sports Facilities Development Corporation, Inc. (the "Sports Corporation") and the Grand Prairie Housing Finance Corporation ("HFC") as component units. Both are legally, financially, and administratively autonomous separate corporations. HFC issues tax exempt revenue bonds to supply mortgage financing for low income home buyers and multi-family developments, and engages in other affordable housing activities. The Sports Corporation oversees the Lone Star Park at Grand Prairie horse track facility.

The Crime Control and Prevention District is a legally separate entity that is financially accountable to the City. A blended presentation has been used to report the financial information of this component unit.

Fund financial statements. A fund is a grouping of related accounts that is used to maintain control over resources that have been segregated for specific activities or objectives. The City, like other state and local governments, uses fund accounting to ensure and demonstrate compliance with finance-related legal requirements. All of the funds of the City can be divided into two categories: governmental funds and proprietary funds. The City does not have any funds that are used to account for resources held for the benefit of parties outside the government (fiduciary funds).

Governmental funds. Governmental funds are used to account for essentially the same functions reported as governmental activities in the government-wide financial statements. However, unlike government-wide financial statements, governmental fund financial statements focus on near-term inflows and outflows of spendable resources, as well as on balances of spendable resources available at the end of the fiscal year. Such information may be useful in evaluating a government's near-term financing requirements.

Because the focus of governmental funds is narrower than that of the government-wide financial statements, it is useful to compare the information presented for governmental funds with similar

information presented for governmental activities in the government-wide financial statements. By doing so, readers may better understand the long-term impact of the government's near-term financing decisions. Both the governmental fund balance sheet and the governmental fund statement of revenues, expenditures, and changes in fund balances provide a reconciliation to facilitate this comparison between governmental funds and governmental activities.

The City has six major governmental funds: General Fund, Crime Tax Fund, Crime Tax Sales Tax Fund, Section 8 Fund, Street Improvements Fund, and Debt Service Fund. Information is presented separately in the governmental fund balance sheet and in the governmental fund statement of revenues, expenditures, and changes in fund balances for each of the major governmental funds. Data from the other governmental funds are combined into a single, aggregated presentation. Individual fund data for each of these non-major governmental funds is provided in the form of combining statements elsewhere in this report.

The City adopts an annual appropriating budget for its General Fund and certain other governmental funds of significance to governance. Budgetary comparison schedules have been provided for the General Fund, Section 8 Fund and Crime Tax Sales Tax Fund to demonstrate compliance with this budget.

Proprietary funds. The City maintains two different types of proprietary funds. Enterprise funds are used to report the same functions presented as business-type activities of the government-wide financial statements. The City uses enterprise funds to account for its respective water and wastewater system, solid waste sanitary landfill, storm water utility, municipal airport, and municipal golf courses operating, investing, and financing activities. Internal service funds are an accounting device used to accumulate and allocate costs internally among the City's various functions. The City uses internal service funds to account for vehicle and equipment maintenance and the premiums, deductibles, and claims for all insurance programs (e.g. employee health, workers compensation, general liability, etc.). Because these services benefit both governmental and business-type functions, they have been allocated to both activities in the government-wide financial statements in proportion to services received.

Proprietary funds provide the same type of information as the government-wide financial statements, only in more detail. The City has five enterprise funds of which one is a major enterprise fund: the Water Wastewater Fund. Data from the other enterprise funds are combined into a single, aggregated presentation in the proprietary fund financial statements. Individual fund data for each of these non-major enterprise funds is provided in the form of combining statements elsewhere in this report. The City's two internal service funds are combined into a single, aggregated presentation in the proprietary fund financial statements. Individual fund data for the City's internal service funds is provided in the form of combining statements elsewhere in this report.

Notes to the financial statements. The notes provide additional information that is essential to a full understanding of the data provided in the government-wide and fund financial statements.

Other information. In addition to the basic financial statements and accompanying notes, this report also presents certain required supplementary information concerning the City's progress in funding its obligation to provide pension benefits to its employees.

The combining statements referred to earlier in connection with non-major governmental funds, non-major enterprise funds, and internal service funds are presented immediately following the required supplementary information.

GOVERNMENT-WIDE FINANCIAL ANALYSIS

As noted earlier, net assets may serve over time as a useful indicator of a government's financial position. In the case of the City, assets exceeded liabilities by \$632,962,206 at year end. The City had total assets at year end of \$1,054,792,016. The City's pooled cash and investments totaling \$234,716,455 and capital assets (e.g., land, buildings, equipment, infrastructure, and construction in progress), net of accumulated depreciation totaling \$793,359,840 represented 22.3% and 75.2%, respectively, of total government assets.

The City's investment in capital assets, less any related debt used to acquire those assets that is still outstanding, totaled \$420,644,171 and represented 66.5% of the City's total net assets at year end. The City uses its capital assets to provide services to citizens; consequently, these assets are not available for future spending. Although the City's investment in its capital assets is reported net of related debt, it should be noted that the resources needed to repay this must be provided from other sources, since the capital assets themselves cannot be used to liquidate these liabilities. Table 1 below is a summary of the City's net assets at year end compared to the prior year.

Table 1

Net Assets

	Governmental Activities		Business-Type Activities		Total Primary Government	
	9/30/2009	9/30/2010	9/30/2009	9/30/2010	9/30/2009	9/30/2010
Cash & investments	\$ 210,680,613	\$ 156,257,723	\$ 75,067,343	\$ 78,458,732	\$ 285,747,956	\$ 234,716,455
Other assets	18,021,087	18,123,329	8,514,414	8,592,392	26,535,501	26,715,721
Capital assets, net	545,271,707	584,505,973	207,958,725	208,853,867	753,230,432	793,359,840
Total assets	773,973,407	758,887,025	291,540,482	295,904,991	1,065,513,889	1,054,792,016
Current liabilities	27,452,769	17,411,068	8,089,000	7,421,027	35,541,769	24,832,095
Long-term bonded debt	322,855,239	301,058,520	75,007,956	75,642,433	397,863,195	376,700,953
Other noncurrent liabilities	13,229,933	14,855,322	5,174,496	5,441,440	18,404,429	20,296,762
Total liabilities	363,537,941	333,324,910	88,271,452	88,504,900	451,809,393	421,829,810
Net assets: Invested in capital assets,						
net of related debt	271,217,903	286,120,135	139,067,912	134,524,036	410,285,815	420,644,171
Restricted	9,471,982	9,792,214	3,673,504	4,228,742	13,145,486	14,020,956
Unrestricted	129,745,581	129,649,766	60,527,614	68,647,313	190,273,195	198,297,079
Total net assets	410,435,466	425,562,115	203,269,030	207,400,091	613,704,496	632,962,206

A portion of the City's net assets totaling \$14,020,956 or 2.3% represents resources that are subject to external restrictions on how they may be used. The remaining balance of unrestricted net assets may be used to meet the government's ongoing obligations to citizen's and creditors.

At the fiscal year end, the City is able to report positive balances in all three categories of net assets, for both governmental and business-type activities.

The City's net assets increased by \$19,257,710 in fiscal year 2010. As previously mentioned, \$1,809,525 or 9.4% of the increase is attributable to the revenue recognition of private developer capital contributions for improvements to the City's infrastructure. The remaining increase represents the degree to which revenues have exceeded expenses.

The fiscal year 2010 compared to fiscal 2009 changes in the City's net assets were as follows:

Table 2

Changes in Net Assets

	Governmental Activities			ss-Type vities	Total Primary Government	
	9/30/2009	9/30/2010	9/30/2009	9/30/2010	9/30/2009	9/30/2010
Revenues:						
Program revenues:						
Charges for services	\$ 35,205,336	\$ 35,277,584	\$ 63,372,257	\$ 65,085,186	\$ 98,577,593	\$ 100,362,770
Operating grants and	\$ 55,205,550	\$ 55,277,584	\$ 03,372,237	\$ 05,065,180	\$ 96,577,595	\$ 100,302,770
contributions	28,333,421	31,232,753	468,397	_	28,801,818	31,232,753
Capital grants and	20,333,421	51,252,755	400,577	-	20,001,010	51,252,755
contributions	5,795,714	9,112,664	4,745,551	2,444,475	10,541,265	11,557,139
General reveues:	5,775,714	9,112,004	4,745,551	2,444,475	10,541,205	11,557,157
Property tax	76,687,029	75,091,425	_	_	76,687,029	75,091,425
Sales tax	40,376,226	39,891,881	_	_	40,376,226	39,891,881
Other tax	1,231,899	1,232,928	_	_	1,231,899	1,232,928
Franchise fees	12,531,556	12,060,211	_	_	12,531,556	12,060,211
Investment income	6,688,474	1,844,371	2,063,618	425,937	8,752,092	2,270,308
Total Revenues	206,849,655	205,743,817	70,649,823	67,955,598	277,499,478	273,699,415
Total Revenues	200,049,055	203,743,017	70,049,025	01,755,570	211,479,470	275,077,415
Expenses:						
Support services	17,647,031	17,278,851	-	-	17,647,031	17,278,851
Public safety	70,728,042	81,872,640	-	-	70,728,042	81,872,640
Recreation and leisure	24,302,491	21,517,961	-	-	24,302,491	21,517,961
Development and other						
services	56,491,002	58,153,994	-	-	56,491,002	58,153,994
Interst on long-term debt	12,141,929	10,618,864	-	-	12,141,929	10,618,864
Water and wastewater	-	-	46,025,037	48,888,158	46,025,037	48,888,158
Municipal airport	-	-	1,758,664	1,999,196	1,758,664	1,999,196
Municipal golf course	-	-	3,336,554	3,488,564	3,336,554	3,488,564
Storm water utility	-	-	1,344,716	1,692,009	1,344,716	1,692,009
Solid waste	-	-	8,316,221	8,931,468	8,316,221	8,931,468
Total expenses	181,310,495	189,442,310	60,781,192	64,999,395	242,091,687	254,441,705
Increase in net assets before						
transfers	25,539,160	16,301,507	9,868,631	2,956,203	35,407,791	19,257,710
Transfers-monetary	(1,112,837)	(1,542,012)	1,112,837	1,542,012	-	-
Transfers-capital assets	-	367,154		(367,154)		
Change in net assets	24,426,323	15,126,649	10,981,468	4,131,061	35,407,791	19,257,710
Net assets - beginning of year						
-as previously stated	386,009,143	410,435,466	192,287,562	203,269,030	578,296,705	613,704,496
Net assets - end of year	\$ 410,435,466	\$ 425,562,115	\$ 203,269,030	\$ 207,400,091	\$ 613,704,496	\$ 632,962,206

The changes in the City's general revenues from prior year excluding contributions and transfers were as follows:

Table 3

General Revenue Comparison for the Year End

	Fiscal Year 9/30/2009		Fiscal Year 9/30/2010		Increase (Decrease)
Governmental activities:					
Property taxes	\$	76,687,029	\$ 75,091,425	\$	(1,595,604)
Sales taxes		40,376,226	39,891,881		(484,345)
Other taxes		1,231,899	1,232,928		1,029
Franchise fees		12,531,556	12,060,211		(471,345)
Investment income		6,688,474	 1,844,371		(4,844,103)
Total governmental activities		137,515,184	 130,120,816		(7,394,368)
Business-type activities:					
Investment income		2,063,618	425,937		(1,637,681)
Total business-type activities		2,063,618	 425,937		(1,637,681)
Total general revenues	\$	139,578,802	\$ 130,546,753	\$	(9,032,049)

Governmental activities. Governmental activities increased the City's net assets by \$15,126,649 thereby accounting for 79% of the total growth in net assets. Although revenues fell short of projections, sound fiscal management, departmental budget cuts and greater use of operating grants provided for the positive change in net assets before transfers. Total revenue for governmental activities (excluding transfers from business-type activities) decreased from the previous year by \$11,105,838. General Revenue which is primarily made up property taxes, sales taxes, and franchise fees had a net decrease of \$7,394,368. Property tax revenue declined by \$1,595,604 due to a 1.84% drop in net taxable property values. Sales tax collections also declined by \$484,345 due to the continued impact of the recessed economy. Franchise fee revenue decreased \$471,345 as a result of lower gross revenues in the utility industry. In addition, investment income decreased by \$4,844,103 resulting from lower interest rates and a lower portfolio balance.

Net assets of governmental operations account for 67% of total net assets. Of the total increase, contributions of infrastructure by private developers to the city represented 9.4%. Program revenues of the city include operating grants and contributions, and, capital grants and contributions. Both revenue types incurred an increase from prior year by \$2,899,332 and \$3,316,950, respectively. This was achieved by accessing a greater amount of grant funding opportunities.

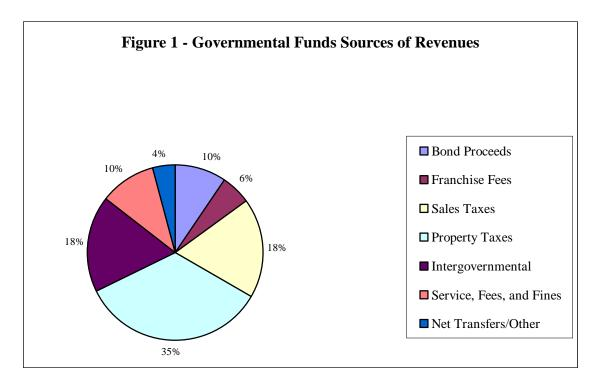
Business-type activities. Business-type activities increased the City's net assets by \$4,131,061, accounting for 21% of the total growth in the primary government's net assets. Although total revenue for the business-type activities decreased from the previous year by \$2,694,224, sound fiscal management, departmental budget cuts and use of grants provided for the positive change in net assets before transfers. Of the increase, impact fees by private developers to the City's water and wastewater system infrastructure represented \$1,174,693 or 6.1%. Net assets for business type activities represent 33% of total net assets. Table 2 summarizes the changes in business-type activities net assets.

FINANCIAL ANALYSIS OF THE GOVERNMENT'S FUNDS

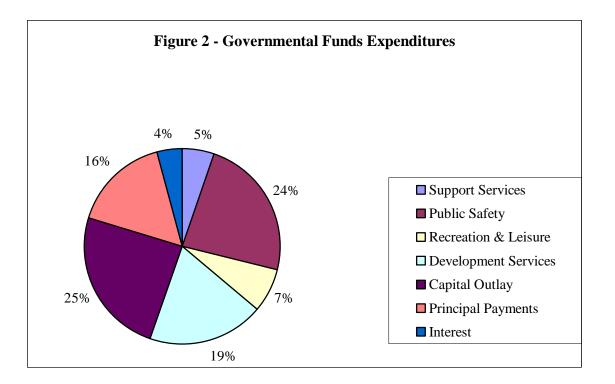
As noted earlier, the City uses fund accounting to ensure and demonstrate compliance with finance-related legal requirements.

Governmental funds. The focus of City's governmental funds is to provide information on nearterm inflows, outflows, and balances of spendable resources. Such information is useful in assessing the City's financing requirements. In particular, unreserved fund balance may serve as a useful measure of a government's net resources available for spending at the end of the fiscal year.

For fiscal year 2010, the City's governmental funds (excluding internal service funds) reported combined ending fund balances of \$142,204,155, a decrease of \$46,882,292 in comparison with the prior year. The unreserved fund balance portion is 90.4% and is available for spending at the government's discretion. The remainder is reserved to indicate that it is not available for new spending because it has already been committed 1) to liquidate inventories, contracts and purchase orders of the prior period (\$2,503,922), 2) to pay debt service (\$10,544,284), and 3) for prepaid items (\$548,013). Figures 1 and 2 that follow show the distribution of governmental funds' sources of revenues and expenditures, \$280,614,965 and \$327,534,198, respectively, for fiscal year 2010.



Other sources of revenues include general fund general and administrative charges, transfers, gain on sale of capital assets, and other operating revenues.



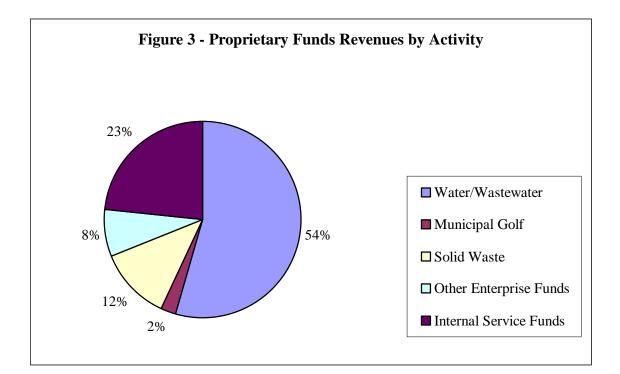
The General Fund is the chief operating fund of the City. At the fiscal year end, unreserved fund balance of the General Fund was \$29,794,717, while total fund balance was \$30,101,515. As a measure of the General Fund's liquidity, it may be useful to compare both unreserved fund balance and total fund balance to total fund expenditures. Unreserved fund balance represents 35.8% of total general fund expenditures, while total fund balance represents 36.5% of that same amount. The City's General Fund balance decreased (planned reduction) by \$244,542 in fiscal year 2010.

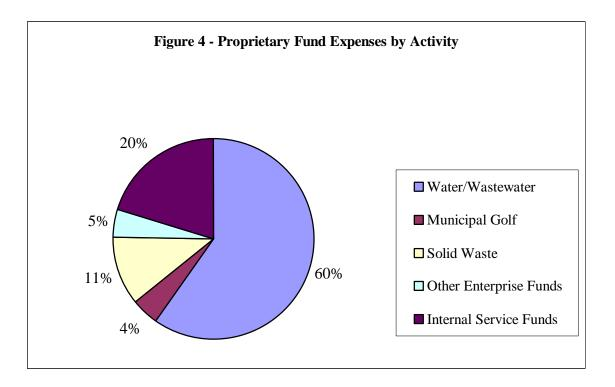
Fund balances of several other governmental funds changed significantly. Fund balance in the Street Improvements Fund increased by \$6,512,394 from the receipt of bond sale proceeds. Additionally, Section 8 Fund resulted in an increase of \$1,570,831 to its fund balance due to increased HUD funding, and, the Debt Service Fund increased by \$322,783 due from revenues exceeding disbursements combined with a debt refunding. The fund balance in the non-major governmental funds decreased by \$25,672,045 for capital project expenditures.

Proprietary funds. The City's proprietary funds provide the same type of information found in the government-wide financial statements, but in more detail.

The net assets of the City's enterprise funds and internal service funds were \$205,023,959 and \$13,693,525, respectively at September 30, 2010. The enterprise funds' amount invested in capital assets, net of related debt represented 66% of total enterprise funds net assets. The internal service funds' amount invested in capital assets, net of related debt represented 6.4% of total internal service funds' net assets. The enterprise funds' unrestricted net assets were 32% of their total net assets, and, internal service funds' unrestricted net assets were 93.6% of their total funds' net assets. The City's enterprise funds reported a small income before contributions and transfers of \$55,939 while the internal service funds reported a gain of \$3,501,873. The gain was primarily attributable to the Risk Management and Employee Insurance funds that managed premiums and claims to a favorable level. Other factors concerning the finances of the proprietary funds have already been addressed in the discussion of the government-wide financial statements and business-type activities. The following Figures 3 and 4 show the

proprietary funds revenues of \$85,857,488 and expenses of \$82,299,676 (excluding transfers and capital contributions) by activity.





General Fund Budgetary Highlights

For the reported fiscal year, revenues fell short of budgetary estimates by \$784,961. Expenditures were under budgetary estimates by \$3,320,598 resulting from a city-wide effort in cost containment and reduction in expenditures as the recessed economy continued. These

measures served the city well as the fund realized a small decrease in fund balance of \$244,542. The City traditionally budgets revenue conservatively and this practice frequently results in positive budgetary variances.

Capital Asset and Debt Administration

Capital assets. The City's investment in capital assets, net of accumulated depreciation, for its governmental and business-type activities at fiscal year end amounted to \$793,359,840. This investment includes land, buildings, improvements other than buildings (includes infrastructure), machinery and equipment, and construction in progress. The City's capital assets increased by \$40,129,408 in fiscal year 2010.

Major capital asset events during the reported fiscal year included the following:

- Private developer capital contributions of \$1,809,525 to the City's streets, water, sewer, and drainage infrastructure in connection with various residential and commercial developments.
- Capital outlay totaling \$26,070,279 for equipment, and improvements in the Crime Tax District.
- Capital outlay totaling \$7,395,963 for Street Improvement Fund includes various streets, sidewalks, entryways, pedestrian pathways and intersections in the City.
- Water and wastewater capital improvements totaling \$37,571,886.

The City's capital assets, net of accumulated depreciation, at fiscal year-end was as follows:

Table 4

Capital Assets*

	Governmental		Business-Type		Total Primary	
	Activ	vities	Activities		Government	
	9/30/2009	9/30/2010	9/30/2009	9/30/2010	9/30/2009	9/30/2010
Land	\$ 28,867,864	\$ 32,289,616	\$ 3,352,271	\$ 3,903,835	\$ 32,220,135	\$ 36,193,451
Construction in progress	203,657,688	123,933,812	44,542,771	40,849,790	248,200,459	164,783,602
Depreciable capital assets	523,227,024	664,694,472	286,757,923	302,309,163	809,984,947	967,003,635
Accumulated depreciation	(210,480,869)	(236,411,927)	(126,694,240)	(138,208,921)	(337,175,109)	(374,620,848)
Total capital assets, net	\$ 545,271,707	\$ 584,505,973	\$ 207,958,725	\$ 208,853,867	\$ 753,230,432	\$ 793,359,840

*See note 3.a.2 for more detailed information on the City's capital assets.

Long-term debt. At September 30, 2010, the City had the following long-term liabilities excluding amounts due within one year:

Table 5

Long-Term Debt* Governmental Business-Type Total Primary Activities Activities Government 9/30/2009 9/30/2010 9/30/2009 9/30/2010 9/30/2009 9/30/2010 \$ 75,007,956 Bonded debt \$ 322,855,239 \$301,058,520 \$ 75,642,433 \$397,863,195 \$376,700,953 Accrued compensated absences 12,455,737 12,828,553 376,092 370,309 12,831,829 13,198,862 Other Post Employment Benefit 544,453 1,814,706 544,453 1,814,706 206,315 Pollution liability 206,315 212,063 212,063 Closure and post closure liability 4,798,404 5,071,131 4,798,404 5,071,131 \$315,913,842 \$ 80,182,452 \$ 81,083,873 \$416,244,196 \$ 396,997,715 Total long-term debt \$336,061,744 Long-term debt to net 82% 74% 39% 39% 68% 63% assets percentage

Of the total bonded debt, \$255,564,260 or 67.8% is debt backed by the full faith and credit of the government with a property tax pledge.

During the reported fiscal year, the City issued \$25,810,000 in new bonded debt and repaid principal on bonds totaling \$46,487,210. The City's interest expense on its bonded debt was \$13,990,843 for the reported fiscal year.

The City's bond ratings by Moody's, Fitch IBCA, and Standard & Poor's are currently as follows:

	Moody's	Fitch IBCA	Standard & Poor's
General obligation bonds	n/a	AA+	AA+
Sales tax revenue bonds	A1	AA	n/a
Water and wastewater revenue bonds	n/a	AA+	AA+

Economic Factors and Next Year's Budgets and Rates

The City's elected and appointed officials considered many factors when setting the fiscal year 2011 budget, tax rates and fees that will be charged for the business-type activities. One of the biggest factors has been the national economy. Growth rates fell off amid the national mortgage credit crisis and economic recession. Building and development declined both in the residential and commercial sectors. Although the City is largely built out and mature, there are still several areas available mainly in higher end, residential growth including a 1,000 acre peninsula on Joe Pool Lake. Also, due to the future construction of frontage roads along the interstates and the extension of a toll road through the City, commercial and retail activity is expected to bolster the City for some time. The City has experienced above-average population growth since 2000, which has placed additional demands on the City to maintain or expand services. The City's unemployment rate is currently approximately 8.7% which is below the national unemployment rate of 9.3% for the same period.

These indicators are taken into account when adopting the General Fund budget for fiscal year 2011:

- A decrease in property tax assessed values of 3.02% resulting in less property tax revenues. The lower assessed valuations result in a decrease in budgeted revenues totaling \$1,881,222 as compared to prior fiscal year. The City has maintained a stable property tax rate and did not change it from 0.669998 per \$100 valuation for fiscal year 2010.
- A 6.4% decrease in budgeted sales tax revenues as compared to prior fiscal year budget due to the recessed economy. There is no change in the City's sales tax rate.
- The City's very strong financial position, favorable bond ratings and continued low interest expense rates.

The City expects an overall decrease in other general revenues of governmental activities from the general economic impact to all service sectors. Investment income is expected to decrease from fiscal year 2010 due to lower interest rates earned on new investments of surplus cash compared to the higher rates on maturing securities and the completion of major capital projects.

The City's total approved operating appropriations and reserves for fiscal year 2011 is \$201,597,685, an increase of \$3,090,291 or 1.56% as compared to prior fiscal year original budget. The general fund approved appropriations for fiscal year 2011 is \$97,215,524, a decrease of \$882,402 or .89% from prior year. The remaining change in total budgeted operating appropriations and reserves includes an increase of \$293,066 in the Water Wastewater Fund, \$1,190,611 in various Parks' Funds and \$2,188,743 in Storm Water Utility Fund.

The City's total approved planned capital projects for fiscal year 2011 includes \$35,433,091 in appropriation requests. The fiscal year 2011 planned capital projects includes \$7,075,823 for water and wastewater improvements, \$17,490,831 in street and signal improvements, \$956,100 in parks improvements and \$3,014,500 in storm drainage improvements.

REQUESTS FOR INFORMATION

This financial report is designed to provide a general overview of the City's finances for all those with an interest in the government's finances. Questions concerning any of the information provided in this report or requests for additional financial information should be addressed to the City Controller, City of Grand Prairie, Texas, 317 College Street, P.O. Box 534045, Grand Prairie, Texas, 75053-4045.

BASIC FINANCIAL STATEMENTS



CITY OF GRAND PRAIRIE, TEXAS STATEMENT OF NET ASSETS SEPTEMBER 30, 2010

				GRAND PRAIRIE	GRAND PRAIRIE
		Primary Government		SPORTS	HOUSING
ASSETS	Governmental Activities	Business-Type Activities	Total	FACILITIES DEVELOPMENT	FINANCE CORPORATION
Cash and cash equivalents	\$ 32,649,137	\$ 16,483,901	\$ 49,133,038	\$ 8,461,551	\$ 281,122
Investments	¢ 32,019,137 12,147,281	49,826,932	61,974,213	4,512,911	175,000
Receivables (net of allowance for uncollectibles):	12,117,201	19,020,952	01,971,215	1,512,911	175,000
Property tax	2,118,142	_	2,118,142	-	-
Sales tax	4,405,816	-	4,405,816	-	-
Franchise fees	5,053,922	-	5,053,922	-	-
Lease payments receivable		-		228,966	-
Other receivables	2,987,375	4,812,614	7,799,989	25,368	-
Due from other governments	3,291,836	-	3,291,836	-	-
Internal balances	(2,376,132)	2,376,132		-	-
Inventories and supplies	106,916	501,468	608,384	-	-
Prepaids	556,729	17,345	574,074	-	33,872
Deferred charges	1,978,725	884,833	2,863,558	-	-
Restricted assets:	-	-	,,		
Cash and cash equivalents	59,821,003	5,416,395	65,237,398	-	1,242,301
Investments	51,640,302	6,731,504	58,371,806	-	-,,
Lease payments receivable				15,361,804	-
Estimated unguaranteed residual value	-	-	-	55,917,419	-
Capital assets:				55,717,117	
Land	32,289,616	3,903,835	36,193,451	-	1,612,851
Buildings	178,854,815	9,527,911	188,382,726	_	20,475,995
Equipment	70,955,698	24,502,857	95,458,555	_	
Infrastructure	414,883,959	268,278,395	683,162,354	_	_
Construction in progress	123,933,812	40,849,790	164,783,602		
Less accumulated depreciation	(236,411,927)		(374,620,848)	-	(5,647,513)
Total capital assets	584,505,973	208,853,867	793,359,840		16,441,333
Total assets	758,887,025	295,904,991	1,054,792,016	84,508,019	18,173,628
	158,887,025	275,704,771	1,054,792,010	04,500,017	10,173,020
LIABILITIES					
Current liabilities:	1010 051		E 050 000		1 10 550
Accounts payable	4,913,954	2,958,966	7,872,920	596	149,753
Accrued liabilities	10,554,538	1,664,944	12,219,482	-	1,981,312
Customer deposits	27,862	2,563,145	2,591,007	-	42,501
Unearned revenue	1,914,714	233,972	2,148,686	-	-
Noncurrent liabilities:					
Due within one year:		2 40 5 5 2	5 9 15 999		
Accrued compensated absences	4,884,467	360,753	5,245,220	-	-
Current portion of long term debt	19,738,945	4,365,316	24,104,261	-	223,986
Environmental remediation obligation	212,063	-	212,063	-	-
Due in more than one year:					
Accrued compensated absences	7,944,086	9,556	7,953,642	-	-
OPEB liability	1,814,706	-	1,814,706	-	-
Closure and postclosure liability	-	5,071,131	5,071,131	-	-
Long term debt	281,319,575	71,277,117	352,596,692	-	17,129,495
Total liabilities	333,324,910	88,504,900	421,829,810	596	19,527,047
Invested in capital assets (net of related debt) Restricted for:	286,120,135	134,524,036	420,644,171	-	(1,625,871)
Debt service	9,792,214	4,228,742	14,020,956	-	-
Facility lease				71,508,189	-
Replacement reserve	-	-	-		85,517
Unrestricted	129,649,766	68,647,313	198,297,079	12,999,234	186,935
Total net assets	\$ 425,562,115	\$ 207,400,091	\$ 632,962,206	\$ 84,507,423	\$ (1,353,419)
i otar not assets	φ +23,302,113	φ 207,400,091	φ 0.52,902,200	φ 04,507,425	φ (1,555,417)

CITY OF GRAND PRAIRIE, TEXAS STATEMENT OF ACTIVITIES FOR THE YEAR ENDED SEPTEMBER 30, 2010

			Program Revenues						
FUNCTIONS/ACTIVITY		Expenses		Charges for Services		Operating Grants and Contributions		Capital Grants and Contributions	
Primary government: Governmental activities:									
Support services	\$	17,278,851	\$	10,929,541	\$	349	\$	-	
Public safety services		81,872,640		12,823,754		2,247,677		-	
Recreation and leisure services		21,517,961		7,112,226		328,018		-	
Development services and other		58,153,994		4,412,063		28,656,709		9,112,664	
Interest on long-term debt		10,618,864		-		-		-	
Total governmental activities		189,442,310		35,277,584		31,232,753		9,112,664	
Business-type activities:									
Water and wastewater		48,888,158		46,459,483		-		2,303,162	
Municipal airport		1,999,196		1,759,319		-		141,313	
Golf		3,488,564		2,080,152		-		-	
Storm water		1,692,009		4,685,730		-		-	
Solid waste		8,931,468		10,100,502		-		-	
Total business-type activities		64,999,395		65,085,186		-		2,444,475	
Total primary government	\$	254,441,705	\$	100,362,770	\$	31,232,753	\$	11,557,139	
Component units:									
Grand Prairie Sports Facilities Development		3,631,811		1,546,294		31,244		-	
Grand Prairie Housing Finance Corporation		5,927,674		5,201,471		-		-	
Component units:	\$	9,559,485	\$	6,747,765	\$	31,244	\$	-	
					Tra Tra	heral revenues: Taxes: Property tax Sales tax Hotel/motel Franchise fees to Investment inco nsfers-monetary nsfers-capital ass al general revenu	l tax and on g based on g me sets	gross receipt	

Change in net assets

Net assets-beginning of year Net assets - end of year

	Net (Expense) Revenue and Changes in Net Assets Primary Government				GRA PRA SPO	IRIE	GRAND PRAIRIE HOUSING		
G	overnmental Activities	Business-Type Activities	. <u> </u>	Total	-	LITIES OPMENT		ANCE DRATION	
\$	(6,348,961) (66,801,209) (14,077,717) (15,972,558) (10,618,864) (113,819,309)	\$ - - - - -	\$	(6,348,961) (66,801,209) (14,077,717) (15,972,558) (10,618,864) (113,819,309)	\$	- - - - -	\$	- - - - -	
		(125,513) (98,564) (1,408,412) 2,993,721 1,169,034 2,530,266		(125,513) (98,564) (1,408,412) 2,993,721 1,169,034 2,530,266		- - - - -		- - - - -	
	(113,819,309)	2,530,266		(111,289,043)		-	_	-	

(2,054,273)	
(2.054.272)	(726,203)
(2,054,273)	(726,203)

75,091,425	-	75,091,425	-	-
39,891,881	-	39,891,881	-	-
1,232,928	-	1,232,928	-	-
12,060,211	-	12,060,211	-	-
1,844,371	425,937	2,270,308	100,639	3,790
(1,542,012)	1,542,012	-	-	-
367,154	(367,154)	-	-	-
128,945,958	1,600,795	130,546,753	100,639	3,790
15,126,649	4,131,061	19,257,710	(1,953,634)	(722,413)
410,435,466	203,269,030	613,704,496	86,461,057	(631,006)
\$ 425,562,115	\$ 207,400,091	\$ 632,962,206	\$ 84,507,423	\$ (1,353,419)

CITY OF GRAND PRAIRIE, TEXAS BALANCE SHEET GOVERNMENTAL FUNDS SEPTEMBER 30, 2010

	General	Crime Tax	Crime tax Sales Tax		Section 8	Im	Street provements
ASSETS	 						<u> </u>
Cash and cash equivalents	\$ 27,557,453	\$ 923,748	\$ 381,980	\$	3,197,547	\$	24,811,968
Investments	1,198,351	-	3,509,991		2,911,396		4,654,076
Property tax receivable	1,520,997	-	-		-		-
Sales tax receivable	3,524,907	-	817,854		-		-
Franchise fees receivable	2,410,242	-	-		-		-
Other receivables	2,061,968	-	-		-		-
Prepaids	185,629	-	-		5,701		-
Due from other funds	1,000,000	-	-		-		-
Due from other governments	-	-	-		-		-
Total assets	\$ 39,459,547	\$ 923,748	\$ 4,709,825	\$	6,114,644	\$	29,466,044
LIABILITIES AND FUND BALANCE							
Liabilities:							
Accounts payable	\$ 1,810,367	\$ 463,738	\$ -	\$	42,684	\$	488,340
Accrued liabilities	4,025,983	-	-		83,715		134,061
Customer deposits	-	-	-		-		-
Due to other funds	-	-	-		-		-
Deferred revenue	3,521,682	-	-		-		347,070
Total liabilities	 9,358,032	 463,738	 -		126,399		969,471
Fund Balance:							
Reserved for:							
Encumbrances	121,169	-	-		-		-
Bond debt service	-	-	-		-		-
Prepaids	185,629	-	-		5,701		-
Unreserved, designated for:							
Capital projects	-	460,010	-		-		28,496,573
Unreserved, undesignated in:							
General Fund	29,794,717	-	-		-		-
Special Revenue Funds	-	-	4,709,825		5,982,544		-
Total fund balance	 30,101,515	 460,010	 4,709,825	_	5,988,245		28,496,573
Total liabilities and fund balance	\$ 39,459,547	\$ 923,748	\$ 4,709,825	\$	6,114,644	\$	29,466,044

	Debt Service	G	Other overnmental Funds	G	Total overnmental Funds
\$	7,090,826	\$	23,212,364	\$	87,175,886
	409,928		40,154,911		52,838,653
	597,145		-		2,118,142
	-		63,055		4,405,816
	-		2,643,680		5,053,922
	4,512		920,895		2,987,375
	-		356,683		548,013
	-		-		1,000,000
	-		3,291,836		3,291,836
\$	8,102,411	\$	70,643,424	\$	159,419,643
\$	-	\$	1,997,833	\$	4,802,962
	-		1,629,450		5,873,209
	-		27,862		27,862
	-		1,000,000		1,000,000
	528,892		1,113,811		5,511,455
	528,892		5,768,956		17,215,488
			876,930		998,099
	7,573,519		2,970,765		10,544,284
			356,683		548,013
	-		31,635,028		60,591,611
	_		_		29,794,717
	-		29,035,062		39,727,431
	7,573,519		64,874,468		142,204,155
\$	8,102,411	\$	70,643,424	\$	159,419,643
ψ	0,102,411	φ	10,043,424	φ	159,419,043



THIS PAGE IS INTENTIONALLY LEFT BLANK

CITY OF GRAND PRAIRIE, TEXAS RECONCILIATION OF THE GOVERNMENTAL FUNDS BALANCE SHEET TO STATEMENT OF NET ASSETS SEPTEMBER 30, 2010

Total fund balance - total governmental funds			\$ 142,204,155
Capital assets used in governmental activities are not financial resources and therefore are not reported in the governmental funds balance sheet. This is the amount of governmental capital assets excluding internal service capita assets of \$881,425.	5		583,624,548
Certain receivables will be collected this year, but are not available soon enough to pay for the current period's expenditures and are, therefore deferred in the funds.			3,596,741
Interest payable on long-term debt does not require current financia resources. Therefore, interest payable is not reported as a liability in the governmental funds balance sheet.			(1,280,961)
Internal service funds are used by management to charge cost of certain activities, such as employee health insurance, risk management insurance and fleet management, to individual funds. The assets and liabilities of the internal service funds are included in governmental activities in the government-wide statement of net assets (net of amount allocated to business type activities of \$2,376,132).	, ,		11,317,393
Noncurrent liabilities and the current portion of general long-term debt are not reported as liabilities in the governmental fund balance sheet. This amount represents total noncurrent liabilities related to governmenta activities. These noncurrent liabilities are as follows:	5		
General obligation bonds Certificates of obligation Sales tax revenue bonds Sales tax venue revenue bonds Sales tax venue certificates of obligation	\$	(92,907,260) (101,222,541) (27,270,000) (27,240,000) (52,670,000)	
Unamortized bond issuance costs Unamortized bond premium/discount, net, and loss on refunding Unamortized loss of refunding Compensated absences Other post employment benefits Environmental remediation obligation		(32,870,000) 1,978,725 (330,754) 582,035 (12,793,197) (1,814,706) (212,063)	(313,899,761)

Net assets of governmental activities

CITY OF GRAND PRAIRIE, TEXAS STATEMENT OF REVENUE, EXPENDITURES, AND CHANGES IN FUND BALANCE GOVERNMENTAL FUNDS FOR THE YEAR ENDED SEPTEMBER 30, 2010

	General	Crime Tax	Crime tax Sales Tax	Section 8	Street Improvements
REVENUE					
Property tax	\$ 42,598,742	\$ -	\$-	\$ -	\$ -
Sales tax	19,844,420	-	4,637,138	-	-
Other taxes	244,522	-	-	-	-
Franchise fees	12,060,211	-	-	-	-
Charges for goods and services	4,688,438	-	-	54,117	-
Licenses and permits	2,228,316	-	-	197,326	-
Fines and forfeitures	5,569,652	-	-	-	-
Intergovernmental revenue	783,901	-	-	24,478,098	-
General and administrative revenue	3,960,074	-	-	-	-
Investment income	248,021	215,018	-	49,481	352,072
Contributions	-	-	-	-	-
Other	407,693	-	-	32,134	22,786
Total revenue	92,633,990	215,018	4,637,138	24,811,156	374,858
EXPENDITURES					
Current operations:					
Support services	9,932,982	-	-	-	-
Public safety services	58,308,024	2,296,783	20,598	-	-
Recreation and leisure services	1,946,463	-	-	-	739,224
Development services and other	11,633,268	-	-	23,150,973	-
Capital outlay	659,078	26,070,279	-	147,514	7,395,963
Debt service:					
Principal retirement	-	-	7,130,000	-	-
Interest charges	-	-	894,270	-	106,319
Total expenditures	82,479,815	28,367,062	8,044,868	23,298,487	8,241,506
Excess (deficiency) of revenue					
over (under) expenditures	10,154,175	(28,152,044)	(3,407,730)	1,512,669	(7,866,648)
OTHER FINANCING SOURCES (USES)					
Transfers in-monetary	1,652,799	2,149,329	38,732	494,639	8,537,802
Transfers out-monetary	(12,529,436)	-	-	(436,477)	(228,760)
Premium on debt issued	-	-	-	-	-
Bonds issued	-	-	-	-	6,070,000
Refunding bond issued	-	-	-	-	-
Payment for refunded debt	-	-	-	-	-
Sale of capital assets	477,920	-	-	-	-
Sale of assets held for resale	-	-	-	-	-
Total other financing sources (uses)	(10,398,717)	2,149,329	38,732	58,162	14,379,042
Net change in fund balance	(244,542)	(26,002,715)	(3,368,998)	1,570,831	6,512,394
Fund balance - beginning of year	30,346,057	26,462,725	8,078,823	4,417,414	21,984,179
Fund balance - end of the year	\$ 30,101,515	\$ 460,010	\$ 4,709,825	\$ 5,988,245	\$ 28,496,573

Debt Service Fund	Other Governmental Funds	Total Governmental Funds
\$ 16,262,503	\$ 16,828,663	\$ 75,689,908
-	15,410,323	39,891,881
-	988,406	1,232,928
-	-	12,060,211
-	7,754,623	12,497,178
-	181,209	2,606,851
-	1,742,201	7,311,853
-	13,430,558	38,692,557
-	-	3,960,074
78,470	824,659	1,767,721
-	1,580,532	1,580,532
-	1,704,466	2,167,079
16,340,973	60,445,640	199,458,773
-	3,860,924	13,793,906
-	2,676,403	63,301,808
-	16,400,873	19,086,560
-	15,631,846	50,416,087
-	31,339,195	65,612,029
8,924,291	13,369,000	29,423,291
6,816,299	3,025,000	10,841,888
15,740,590	86,303,241	252,475,569
600,383	(25,857,601)	(53,016,796)
247 240	46,904,408	60,024,949
247,240 (636,406)	(47,926,401)	(61,757,480)
22,713	14,227	36,940
	1,355,000	7,425,000
13,390,000	-	13,390,000
(13,301,147)	-	(13,301,147)
	27,203	505,123
-	(188,881)	(188,881)
(277,600)	185,556	6,134,504
322,783	(25,672,045)	(46,882,292)
7,250,736	90,546,513	189,086,447
\$ 7,573,519	\$ 64,874,468	\$ 142,204,155



THIS PAGE IS INTENTIONALLY LEFT BLANK

CITY OF GRAND PRAIRIE, TEXAS RECONCILIATION OF THE STATEMENT OF REVENUE, EXPENDITURES, AND CHANGES IN FUND BALANCE OF GOVERNMENTAL FUNDS TO THE STATEMENT OF ACTIVITIES FOR THE YEAR ENDED SEPTEMBER 30, 2010

Net change in fund balances - total governmental funds		\$ (46,882,292)
Amounts reported for governmental activities in the statement of activities are different because:		
Governmental funds report capital outlay as expenditures. However, in the government-wide statement of activities and changes in net assets, the cost of those assets is allocated over their estimated useful lives as depreciation expense. This is the amount of capital assets recorded in the current period.		65,612,028
The net effect of various transactions involving capital assets (ie., sales, trade ins, and contributions) is to decrease net assets.		(825,707)
Depreciation expense on capital assets is reported in the government- wide statement of activities and changes in net assets, but they do not require the use of current financial resources. Therefore, depreciation expense is not reported as expenditures in governmental funds. This is the amount of governmental depreciation excluding internal service funds depreciation \$50,204.		(26,679,779)
Governmental funds do not report developers' contributions as revenues, whereas these amounts are reported in the statement of activities as contributions not restricted to specific programs.		799,097
The issuance of long-term debt (e.g. bonds) provides current financial resources to governmental funds, while the repayment of the principal of long-term debt consumes the current financial resources of governmental funds. Neither transaction, however, has any effect on net assets. Also, governmental funds report the effect of issuance cost, premiums, discounts, and similar items when debt is first issued, whereas the amounts are deferred and amortized in the statement of activities. This amount is the net effect of these differences in the treatment of long-term debt and related items.		
Bonds issued, net of premium on issuance and issuance costs Bond principal retirement Amortization bond related cost (deferred charge, premium/discount, deferred loss)	(20,149,474) 42,128,291 (208,144)	21,770,673
Some expenses reported in the statement of activities do not require the use of current financial resources, therefore, are not reported as expenditures in governmental funds. Change in compensated absences Change in accrued interest Change in Other Post Employment Benefit Change in Pollution Remediation Obligation	(372,035) 116,705 (1,270,253) (5,748)	(1,531,331)
Some property tax and intergovermental revenues will not be collected for several months after the city's fiscal year end. These are not considered "available" revenues in the governmental funds until received. Change in amount deferred on fund statements.		(598,483)
Internal service funds are used by management to charge the costs of certain activities, such as insurance and fleet maintenance, to individual funds. The net revenue of the internal service funds is reported with governmental activities net of the amount allocated to business-type activities (\$597,102).		3,180,134
Reassignement of the capital asset between governmental and business type activities is reported as a transfer in change in net assets and is not recorded in fund statements		282,310
Change in net assets of governmental activities		\$ 15,126,649

CITY OF GRAND PRAIRIE, TEXAS STATEMENT OF NET ASSETS PROPRIETARY FUNDS SEPTEMBER 30, 2010

	Bu	Governmental Activities		
		Internal		
	Enterprise Funds Water Other			Service
	Wastewater	Nonmajor	Total	Funds
ASSETS				
Current assets:				
Cash and cash equivalents	\$ 11,305,517	\$ 5,178,384	\$ 16,483,901	\$ 5,091,684
Investments	37,665,788	12,161,144	49,826,932	10,948,930
Accounts receivable, net	3,962,082	850,532	4,812,614	-
Prepaids	10,392	6,953	17,345	8,716
Inventories and supplies	449,746	51,722	501,468	106,916
Deferred charges	867,344	17,489	884,833	-
Current restricted assets:				
Cash and cash equivalents	4,882,477	533,918	5,416,395	202,569
Investments	6,731,504		6,731,504	-
Total current assets	65,874,850	18,800,142	84,674,992	16,358,815
Capital assets:				
Land	1,395,750	2,508,085	3,903,835	737,566
Buildings	2,361,045	7,166,866	9,527,911	1,477,875
Equipment	16,738,133	7,764,724	24,502,857	16,672
Infrastructure	238,422,344	29,856,051	268,278,395	2,012,264
Construction in progress	37,571,886	3,277,904	40,849,790	-
Less accumulated depreciation	(117,990,043)	(20,218,878)	(138,208,921)	(3,362,952)
Total capital assets	178,499,115	30,354,752	208,853,867	881,425
Total assets	244,373,965	49,154,894	293,528,859	17,240,240
LIABILITIES				
Current liabilities:				
Accounts payable	2,362,703	596,263	2,958,966	110,992
Accrued liabilities	581,972	452,544	1,034,516	3,400,367
Accrued compensated absences	213,702	147,051	360,753	33,603
Unearned revenue	-	233,972	233,972	-
Current liabilities payable from				
restricted assets:				
Customer deposits	2,502,762	60,383	2,563,145	-
Accrued liabilities	582,209	48,219	630,428	-
Current portion of long-term debt	3,940,000	425,316	4,365,316	-
Total current liabilities	10,183,348	1,963,748	12,147,096	3,544,962
Noncurrent liabilities:			<u>_</u>	· · · · ·
Accrued compensated absences	-	9,556	9,556	1,753
Closure and postclosure liability	-	5,071,131	5,071,131	-
Long-term debt	62,931,956	8,345,161	71,277,117	-
Total noncurrent liabilities	62,931,956	13,425,848	76,357,804	1,753
Total liabilities	73,115,304	15,389,596	88,504,900	3,546,715
NET ASSETS				
Invested in capital assets (net of				
related debt)	112,939,761	21,584,275	134,524,036	881,425
Restricted for debt service	4,228,742		4,228,742	
Unrestricted	54,090,158	12,181,023	66,271,181	12,812,100
Total net assets	\$ 171,258,661	\$ 33,765,298	\$ 205,023,959	\$ 13,693,525
Reconciliation to government-	-wide Statement of Ne	Assets:		
-				
Adjustments to reflect the	he consolidations of in	ternal		

 Net assets of business-type activities
 207,400,091

CITY OF GRAND PRAIRIE, TEXAS STATEMENT OF REVENUE, EXPENSE AND CHANGES IN FUND NET ASSETS PROPRIETARY FUNDS FOR THE YEAR ENDED SEPTEMBER 30, 2010

	Water	Governmental Activities Internal Service		
	Wastewater	Nonmajor	Total	Funds
OPERATING REVENUE	¢ 27.096.004	¢ 10.700.004	¢ 46.015.000	¢ 2.70C.910
Sales to customers	\$ 27,286,204 17,212,075	\$ 18,728,804	\$ 46,015,008 17,212,075	\$ 3,706,810
Wastewater charges to customers Water and wastewater fees	779,269	-	17,212,075 779,269	-
Wastewater surcharges	601,095	-	601,095	-
Intergovernmental revenue		141,313	141,313	_
Insurance premiums	_	-	-	16,186,046
Miscellaneous	582,008	19,200	601,208	106,762
Total operating revenue	46,460,651	18,889,317	65,349,968	19,999,618
OPERATING EXPENSE				
Salaries and personal benefits	5,924,300	3,816,994	9,741,294	1,205,458
Supplies and miscellaneous purchases	619,631	1,488,030	2,107,661	2,302,395
Purchased services	4,423,934	6,907,370	11,331,304	748,111
Insurance costs	-	-	-	12,129,980
Water purchases	10,209,116	-	10,209,116	-
Wastewater treatment	9,576,287	-	9,576,287	-
Miscellaneous	580,707	642,716	1,223,423	143,562
Depreciation	10,376,554	2,211,646	12,588,200	50,204
Franchise fees	1,770,765	489,292	2,260,057	-
General and administrative costs	2,935,709	437,549	3,373,258	-
Total operating expense	46,417,003	15,993,597	62,410,600	16,579,710
Net operating income	43,648	2,895,720	2,939,368	3,419,908
NONOPERATING REVENUE (EXPENSE)				
Investment income	308,778	117,159	425,937	76,651
Gain (loss) on property disposition	(1,168)		,	5,314
Interest expense	(2,790,699)			-
Total nonoperating revenue (expense)	(2,483,089)		-	81,965
Income before contributions	(2,105,007)	(100,510)	(2,003,12))	01,000
and transfers	(2,439,441)	2,495,380	55,939	3,501,873
Capital contributions-Impact fees	1,174,693	-	1,174,693	-
Capital contributions	1,128,469	-	1,128,469	-
Transfer in-capital assets	9,099	8,201	17,300	84,855
Transfer out-capital assets	(43,810)			(11)
Transfer in-monetary	17,902,197	5,120,964	23,023,161	190,519
Transfer out-monetary	(15,919,496)	(5,561,653)	(21,481,149)	-
Change in net assets	1,811,711	1,722,248	3,533,959	3,777,236
Net assets - beginning of the year	169,446,950	32,043,050	201,490,000	9,916,289
Net assets - end of the year	\$ 171,258,661	\$ 33,765,298	\$ 205,023,959	\$ 13,693,525
Reconciliation to government-wide Statement	of Activities:			
Change in net assets of enterprise funds Adjustments to reflect the consolidations	of		3,533,959	
internal service funds activities related to			597,102	
Change in net assets of business-type acti	1		\$ 4,131,061	
				•



THIS PAGE IS INTENTIONALLY LEFT BLANK

CITY OF GRAND PRAIRIE, TEXAS STATEMENT OF CASH FLOWS PROPRIETARY FUNDS FOR THE YEAR ENDED SEPTEMBER 30, 2010

	Business-Type Activities-Enterprise Funds				G	Governmental Activities Internal		
	v	Water Vastewater	Other Nonmajor		Total			Service Funds
Cash flows from operating activities:								
Cash received from customers	\$	45,396,595	\$	18,754,702	\$	64,151,297	\$	20,012,291
Cash received from Intergovernmental		-		84,322		84,322		(619,347)
Cash payments to suppliers for goods and services		(24,985,975)		(8,494,825)		(33,480,800)		(15,171,122)
Cash payments to employees for services		(5,927,248)		(3,819,830)		(9,747,078)		(1,204,679)
Cash payments to other funds for services		(4,706,474)		(684,987)		(5,391,461)		(9,149)
Other operating cash (payments) Net cash provided by operating activities		1,301 9,778,199		(482,144) 5,357,238		(480,843) 15,135,437		3,007,994
Cash flows from nonconital financing activities								
Cash flows from noncapital financing activities: Transfers from other funds		17 002 107		5 120 064		22 022 161		100 519
Transfers to other funds		17,902,197		5,120,964		23,023,161		190,518
		(15,919,496) 1,982,701		(5,561,653) (440,689)		(21,481,149) 1,542,012		190,518
Net cash provided by (used in) non-capital financing activities		1,982,701		(440,089)		1,342,012		190,318
Cash flows from capital and related financing activities:		(10.272.204)				(10.040.070)		(11.670)
Capital outlays		(10,373,204)		(2,466,866)		(12,840,070)		(11,679)
Proceeds from intergovernmental for capital project		514,223		-		514,223		-
Proceeds from capital assets disposals		(1,168)		(122,301)		(123,469)		5,314
Interest paid on bonds and line of credit		(2,788,775)		(401,118)		(3,189,893)		-
Repayment of principal on bonds		(3,921,249)		(439,274)		(4,360,523)		-
Impact fees received		1,174,693		-		1,174,693		-
Proceeds from issuance of bonds		4,995,000		-		4,995,000		-
Contribution		118,041		-		118,041		
Net cash (used in) capital and related and related financing activities		(10,282,439)		(3,429,559)		(13,711,998)		(6,365)
Cash flows from investing activities:								
Investment earnings received on cash and investments		597,894		175,746		773,640		104,165
Sale of investments		38,195,639		12,851,085		51,046,724		12,264,681
(Purchase) of investments		(29,265,584)		(13,274,788)		(42,540,372)		(15,814,681)
Net cash provided by (used in) investing activities		9,527,949		(247,957)		9,279,992		(3,445,835)
Net increase (decrease) in cash and equivalents		11,006,410		1,239,033		12,245,443		(253,688)
Cash and cash equivalents - beginning of year		5,181,584		4,473,269		9,654,853		5,547,941
Cash and cash equivalents - end of year	\$	16,187,994	\$	5,712,302	\$	21,900,296	\$	5,294,253
Reconciliation of income from operations to net cash provided by operating activities:								
Net operating income	\$	43,648	\$	2,895,720	\$	2,939,368	\$	3,419,908
Adjustments to net operating income to net cash								
provided (used) by operating activities:								
Depreciation and amortization		10,376,554		2,211,646		12,588,200		50,204
Changes in assets and liabilities:								
(Increase) Decrease in other accounts receivable		32,159		(35,912)		(3,753)		12,674
(Increase) Decrease in inventories and supplies		15,089		(2,437)		12,652		16,884
(Decrease) in accounts payable		(666,679)		(102,288)		(768,967)		(492,457)
Increase (Decrease) in accrued liabilities		(104,974)		284,012		179,038		-
Increase in customer deposits		85,350		4,822		90,172		-
Increase in deferred revenue		-		104,511		104,511		-
Increase (Decrease) in accrued compensated absences		(2,948)		(2,836)	<u> </u>	(5,784)		781
Net cash provided by operating activities	\$	9,778,199	\$	5,357,238	\$	15,135,437	\$	3,007,994
Noncash investing, capital and financing activities:								
Contributions of capital assets from developers	\$	1,010,428	\$	-	\$	-	\$	-
Transfers-capital assets	\$	(34,711)	\$	(332,443)	\$	(367,154)	\$	84,844



THIS PAGE IS INTENTIONALLY LEFT BLANK

NOTES TO BASIC FINANCIAL STATEMENTS



INDEX

Page

1.	SU	MMARY OF SIGNIFICANT ACCOUNTING POLICIES	33
	a.	Introduction	33
	b.	Financial Reporting Entity	33
		 Blended Component Unit Discretely Presented Component Unit – Sports Corporation Discretely Presented Component Unit – Housing Finance Corporation Related Autonomous Entities 	34 34 35 35
	c.	Government-Wide Financial Statements and Fund Financial Statements	35
	d.	Measurement Focus and Basis of Accounting	37
		 Governmental Funds Proprietary Funds 	37 38
	e.	Assets, Liabilities, Fund Balance/Net Assets and Other	40
	f.	 Pooled Cash, Investments and Temporary Deposits Inventories Capital Assets and Depreciation Encumbrances Compensated Absences Risk Management Post Employment Benefits Other than Pension Benefits Environmental Obligations Depository Contract Deferred Revenue 	40 40 40 41 41 43 47 48 48 48 48
2.	ST a. b. c. d.	EWARDSHIP, COMPLIANCE AND ACCOUNTABILITY Budget Law and Practice Budgetary Control Budget Amendments Deficit Fund Equity	49 49 50 50 50
3.	DE	TAILED NOTES ON ALL FUNDS	51
	a.	Assets	51
		 Deposits, Investments and Investment Policies Capital Assets 	51 55

			Page
	b.	Liabilities	57
		1. Retirement Plan	57
		2. Long-Term Debt	60
		a. Governmental Activities Long-Term Debt	61
		i. General Obligation Debt	61
		ii. Bond Refunding	61
		iii. Defeased Debt Outstanding	61
		b. Business Type Activities Long-Term Debt	66
		i. Water and Wastewater System Debt	68
		ii. Municipal Golf Course Long-Term Debt	71
		iii. Municipal Airport Long-Term Debt	73
		c. Grand Prairie Housing Finance Corporation Long-Term Debt	74
		3. Closure and Post Closure Liability	75
	c.	Fund Equity and Net Assets	76
		1. Reserved Fund Balance	76
		2. Designated Fund Balance	76
		3. Net Assets: Invested in capital assets, net of related debt	76
		4. Net Assets: Restricted for Debt Service	76
		5. Net Assets: Unrestricted	76
	d.	Interfund Transactions	76
		1. Interfund Receivables	76
		2. Interfund Transfers	77
		3. Cost Reimbursements	78
		4. Franchise Fees	78
		5. Payments in Lieu of Property Taxes	79
	e.	Leases	79
4.	CO	ONTRACTS, COMMITMENTS, AND CONTINGENT LIABILITIES	80
		a. Federal Grants	80
		b. Litigation	81
		c. Water Intake Facility Contract	81
		d. Water Purchase Contracts	81
		e. Wastewater Treatment Contract	81
		f. Master and Other Agreements	82
		g. Construction Commitments	83
5.	SE	EGMENT INFORMATION FOR ENTERPRISE FUNDS	84
6.	SU	JBSEQUENT EVENTS	85

1. SUMMARY OF SIGNIFICANT ACCOUNTING POLICIES

a. Introduction

The City of Grand Prairie ("City") is one of the Mid-Cities in the Dallas-Fort Worth Metroplex, 12 miles west of downtown Dallas, 18 miles east of downtown Fort Worth and 6 miles south of DFW International Airport. The City was incorporated in 1909, and adopted the Council-Manager form of government in 1948.

The accounting and reporting policies of the City relating to the funds included in the accompanying basic financial statements conform to accounting principles generally accepted in the United States of America applicable to state and local governments. Generally accepted accounting principles for local governments include those principles prescribed by the Governmental Accounting Standards Board (GASB), the American Institute of Certified Public Accountants in the publication entitled *Audits of State and Local Governmental Units* and by the Financial Accounting Standards Board (when applicable). As allowed in Section P80 of GASB's *Codification of Governmental Accounting and Financial Reporting Standards*, the City has elected not to apply Financial Accounting Standards Board Statements and Interpretations, Accounting Principles Board opinions, and Accounting Research Bulletins of the Committee of Accounting Procedure issued after November 30, 1989. The more significant accounting policies of the City are described below.

b. Financial Reporting Entity

Knowledge of the definitions for the following terms is important to the reader's understanding of the Notes:

<u>Reporting Entity</u> – The primary government and all related component units are combined to constitute the financial reporting entity.

<u>Primary Government</u> – The core or nucleus of the financial reporting entity. The City's services include primarily the traditional local government responsibilities of public safety, streets and transportation, water and wastewater, solid waste collection and disposal, environmental health, leisure services and general aviation airport.

<u>Blended Component Units</u> – A legally separate governmental unit that is an extension of the primary government whereby the component unit's governing body is substantively the same as the primary government, provides services almost entirely to the primary government, and almost exclusively benefits the primary government.

<u>Discretely Presented Component Units</u> – A legally separate governmental unit or organization for which the elected officials of the primary government are financially accountable, and which is reported in a column separate from the primary government within the combined financial statements.

1) Blended Component Unit

Component Unit – Grand Prairie Crime Control and Prevention District

The Grand Prairie Crime Control and Prevention District ("District") is used to account for the accumulation and use of quarter-cent sales tax proceeds dedicated to fund a new Public Safety Facility. The District is reported as a special revenue fund of the primary government. The Board of Directors of the District is substantively the same as the City Council. There are seven directors on this board, and, all of them are council members constituting a voting majority of the City Council. Upon dissolution of the District, the entity's assets will be distributed to the City. This unit provides all its services to the City. Financial information for this unit may be obtained from the City.

2) <u>Discretely Presented Component Unit</u>

Component Unit – Sports Corporation

Although the Sports Corporation is legally, financially and administratively autonomous, its Board of Directors is appointed by the Grand Prairie City Council. Additionally, four of the seven Sports Corporation board members are members of the Grand Prairie City Council. Therefore, the Sports Corporation should be included within the financial reporting entity of the City; as such, the financial statements of the component unit have been included in the financial reporting entity as a discretely presented component unit. The component unit column is reported as a separate column in the combined financial statements to emphasize it as a legally separate entity from the City.

The Sports Corporation was incorporated on June 10, 1992, under the provisions of the Development Corporation Act of 1979, as amended, Article 5190.6, Texas Revised Civil Statutes Annotated, as amended ("Act") by Resolution No. 2841 of the Grand Prairie City Council. The purpose of the Sports Corporation is to promote economic development within the City in order to reduce unemployment and underemployment, and to promote and encourage employment and the public welfare of, for, and on behalf of the City by developing, implementing, providing and financing projects authorized under the Act.

The Act provides that the City may levy a one-half cent sales and use tax for the benefit of the Sports Corporation if the tax is authorized by a majority of the qualified voters in an election. On January 18, 1992, a majority of the voters approved a proposition to levy and collect an additional one-half cent sales and use tax for the purpose of constructing a horse racetrack. The one-half cent sales and use tax increase became effective April 1, 1993. The one-half cent sales and use tax may be used to pay the costs of the project or the principal, interest and other costs relating to any bonds or obligations issued to pay the cost of the project. All bonds were redeemed on September 15, 2007. The sales tax was discontinued on September 30, 2007.

The activities of the Sports Corporation are similar to those of proprietary funds, and, therefore, are reported as an enterprise fund. The activities of the Sports Corporation are accounted for on a flow of economic resources measurement focus. With this measurement focus, all assets and liabilities associated with the operation of the Sports Corporation are included in a single fund. Transactions are accounted for using the accrual basis of accounting.

Complete September 30, 2010 financial statements for the Sports Corporation may be obtained at its administrative office.

3) <u>Discretely Presented Component Unit</u>

Component Unit – Housing Finance Corporation

The Grand Prairie Housing Finance Corporation (HFC) was created to issue taxexempt revenue bonds to supply mortgage financing for low income home buyers and multi-family development. While the entity is legally, financially and administratively autonomous, the governing body of the City of Grand Prairie may, at its sole discretion, and at any time, amend HFC's Articles of Incorporation, and alter or change its structure, programs or activities, or terminate or dissolve it. Additionally, members of the Board of Directors are appointed by and may be removed by the City Council. The city is not financially obligated for any debt of the HFC. Complete separate December 31, 2009 financial statements for HFC may be obtained from the City.

4) <u>Related Autonomous Entities</u>

Related autonomous entities are those entities whose boards of directors are appointed by the City Council, but over which the City is not financially accountable, and are therefore excluded from the reporting entity. These include:

- Grand Prairie Health Facilities Development Authority created to issue taxexempt revenue bonds to finance medical facilities. The Authority's bonds have been defeased, and the Authority only exists to make decisions from time to time regarding the defeased bonds. The City exercises no control over the Authority or its budget.
- Grand Prairie Industrial Development Authority created to issue tax-exempt industrial revenue bonds to assist in the City's economic development and to evaluate tax abatement applications. The City exercises no control over the Authority's management, budget or operations.

c. Government-Wide Financial Statements and Fund Financial Statements

The government-wide financial statements (i.e., the statement of net assets and the statement of changes in net assets) report information on the activities of the primary government and its component unit. Activity for the primary government and its component unit are reported separately in the government-wide financial statements. The effect of interfund activity between governmental activities and business-type activities

has been eliminated in these statements except that business-type activities include charges for administrative overhead services provided by the governmental activities.

Governmental activities are supported in part by property taxes, sales taxes, franchise fees, and grant revenues from the federal government and the State of Texas. Governmental activities are reported separately from *business-type activities*, which rely to a large extent on fees and charges for support. Significant revenues generated from business-type activities include: charges to customers for water and wastewater services, golf course fees, airport user charges, wastewater tap fees and reconnection fees.

The statement of activities reports the change in the City's net assets from October 1, 2009 to September 30, 2010. This statement demonstrates the degree to which the direct expenses of a given function of government are offset by program revenues. Specifically, the City has identified the following functions of government: support services, public safety services, recreation and leisure services, development services, water sales, wastewater services, solid waste services, storm water services, airport operations, and golf course operations. *Direct expenses* are those that are clearly identifiable with a specific function of City government. *Program revenues* include 1) charges to customers or applicants who purchase, use, or directly benefit from goods, services, or privileges provided by a given function or segment and 2) grants and contributions that are restricted to meeting the operational or capital requirements of a particular function or segment. Taxes and other items not properly included among program revenues are reported instead as *general revenues* in the statement of activities.

In addition to the government-wide financial statements, the City also reports separate financial statements for major governmental funds and proprietary funds; these statements are classified as *fund financial statements*. The fund financial statements are organized on the basis of funds, each of which is considered a separate accounting entity with self-balancing accounts that comprise its assets, liabilities, fund equity, revenues, and expenses. Governmental resources are allocated to and accounted for in individual funds based upon the purposes for which they are to be spent and the means by which spending activities are controlled.

Each fund is accounted for by providing a separate set of self-balancing accounts which constitute its assets, liabilities, fund equity, revenues and expenditures/expenses. Funds are ordered into two distinct categories: governmental and proprietary. Information in the fund financial statements is reported on a major fund basis. The calculation of major funds is conducted by the City each year under the methods outlined in GASB Statement No. 34 or any fund that management considers as major. Major individual governmental funds and major individual proprietary funds are reported as separate columns in the fund financial statements. The major funds at September 30, 2010, are as follows: general fund, crime tax fund, street improvement fund, section 8 fund, a debt service fund, and water/wastewater fund. Non-major funds are reported in the aggregate as "Other Funds." The various funds are summarized by type in the fund financial statements.

Major governmental funds include the following:

General Fund: The General Fund is the primary operating fund of the City. This fund is used to account for all financial resources of the general government, except those required to be accounted for in another fund.

Crime Tax CIP Fund: This fund accounts for the construction of the City's new public safety building.

Crime Tax Sales Tax Fund: Approved by the Grand Prairie voters, a one-quarter cent sales and use tax was levied for the benefit of the Crime Control District. Proceeds from the one-quarter-cent sales tax is being used to pay for debt issued to construct the public safety building.

Section 8 Fund: The fund accounts for grants received from the federal government for providing housing assistance to low income families.

Street Improvements Fund: This fund accounts for the costs of street improvements in the City financed through general obligation bond proceeds, and other dedicated sources.

Debt Service Fund: The City's Debt Service Fund accounts for the accumulation of financial resources for the payment of principal and interest on the City's general obligation (property tax supported) debt.

Major enterprise fund includes the following:

Water/Wastewater Fund: This fund accounts for water and wastewater system services provided for residents of the City, including administration, operations, maintenance, debt service, billing and collection. The City has no treatment facilities for water or wastewater. Treated water is purchased from the Dallas Water Utilities ("DWU") and Trinity River Authority ("TRA"), and water is pumped from City-owned wells. The City owns the wastewater collection system and all of the wastewater treatment is provided by the TRA. The contracts with DWU and TRA are discussed elsewhere in the Notes.

d. Measurement Focus and Basis of Accounting

1) Governmental Funds

The City uses the modified accrual basis of accounting and the flow of current financial resources measurement focus for all governmental funds. Under the modified accrual basis of accounting, revenues are recognized when both "measurable and available." Measurable means knowing, or being capable of calculating or estimating the amount to be received. Available means collectible within the current period or soon enough thereafter to pay current liabilities (generally 60 days). Also, under the modified accrual basis of accounting, expenditures (including capital outlay) are recorded in the period when the related fund liability is incurred, except for general obligation bond principal and interest which is recorded when due rather than when incurred.

Major revenue sources susceptible to accrual in the governmental funds include:

- Sales taxes are collected by the State and remitted to the City monthly in 60 days arrears. The City recognizes sales tax revenues when measurable and available under the modified accrual basis. Additional amounts estimated to be collectible in time to be a resource payment of obligations incurred during the fiscal year and therefore susceptible to accrual in accordance with General Accepted Accounting Principles have been recognized as revenue. The City allocates its sales taxes revenues to the General Fund, Street Maintenance Fund, and Park Venue Fund pursuant to City ordinances. The Sports Corporation receives monthly sales taxes revenues from the State separate from the City.
- Franchise fees are remitted regularly by franchise owners for gas, electric, telephone and cable utilities. Franchise fees are also paid by the City's Water and Wastewater Fund, Solid Waste Fund and Storm Water Utility Fund. The fees are not taxes, but compensate the City for the use of public right-of-way by the utilities. Amounts earned but not collected at fiscal year end are recorded as accounts receivable. Amounts earned at fiscal year end and collected within 60 days are recorded as revenue.
- Property taxes are billed and collected by the Dallas County Tax Assessor based on assessed taxable values each January 1 as determined by the Dallas Central Appraisal District using exemptions approved by the City. Taxes are levied and due on the next October 1 and are past due after February 1 of the following year. Tax liens are automatic on January 1 for each year of tax levy. Property tax receivables are recorded on October 1 when taxes are assessed with a reserve estimate for un-collectibles. Property tax revenues are recorded as the taxes are collected. Delinquent tax payments are recognized as revenue when both measurable and available. Additional amounts estimated to be collectible in time to be a resource payment of obligations incurred during the fiscal year and therefore susceptible to accrual in accordance with General Accepted Accounting Principles have been recognized as revenue.
- Intergovernmental grant revenues are recognized when available and the qualifying expenditures have been incurred and all other grant requirements have been met for expenditure-driven grants.
- Interest revenues are recognized as earned as they are measurable and available.
- Interfund services provided and/or used by other funds are reported as "general and administrative revenue/expenses" and represent direct charges/payments for services provided to one or more other funds. Allocations of indirect costs are included in transfers in/out between funds and not reported as revenues or expenditures.
- 2) <u>Proprietary Funds</u>

The accrual basis of accounting and flow of economic resources measurement focus are used in all proprietary fund types. Under the accrual basis of accounting, revenues are recognized when earned, and expenses (including depreciation) are

recorded when the liability is incurred. Private-sector standards of accounting and financial reporting (as issued by the Financial Accounting Standards Board) issued prior to December 1, 1989, generally are followed in both the government-wide and proprietary fund financial statements to the extent that those standards do not conflict with or contradict guidance of the GASB. Governments also have the option of following subsequent private-sector guidance for enterprise funds, subject to the same limitation. The City has elected not to follow subsequent private-sector guidance.

The accounting objectives for proprietary funds are the determination of net income, financial position and cash flows. Proprietary fund equity is segregated into (1) invested in capital assets, net of related debt; (2) restricted net assets, and (3) unrestricted net assets.

Proprietary funds distinguish operating revenues and expenses from the nonoperating items. Operating revenues and expenses generally result from providing services and producing and delivering goods in connection with a proprietary fund's principal ongoing operations. The principal operating revenues of the enterprise funds and the City's internal service funds are charges to customers for water sales, utility charges, and municipal golf course fees. Operating expenses for enterprise funds and internal service funds include the cost of sales and services, administrative expenses, and depreciation on capital assets. All revenues and expenses not meeting this definition are reported as non-operating revenues and expenses.

Enterprise Funds

Enterprise funds are used to account for operations that are financed and operated in a manner similar to private business enterprises, where the intent of the City Council is that the costs (expenses, including depreciation) of providing goods and services to the general public on a continuing basis be financed or recovered primarily through user charges, or where the City Council has decided that periodic determination of revenues earned, expenses incurred and/or net income (loss), is appropriate for capital maintenance, public policy, management control, accountability or other purposes. The enterprise funds of the City are classified as business-type activities in the government-wide statements of net assets and activities.

Internal Service Funds

Internal service funds are used to account for the financing of goods or services provided by one department to other departments within the City, on a cost-reimbursement basis. The City has two internal service funds, which include:

- Equipment Services Fund accounts for a full range of services in managing and maintaining the City's fleet of vehicles and equipment.
- Risk Management Fund accounts for premiums, deductibles and claims for the City's property, liability and workers compensation and employee health and life insurance programs. The City reports all risk financing activities in the Risk Management Fund.

e. Assets, Liabilities, Fund Balance/Net Assets and Other

1) Pooled Cash, Investments and Temporary Deposits

The City's cash, investments and temporary deposits are pooled for investment. Interest earnings are allocated to the City's funds during the year based upon the City's adopted budget. For purposes of the statements of cash flows, the City considers cash on hand, demand deposits and investments with original maturities of three months or less to be cash equivalents.

2) <u>Inventories</u>

Inventory is recorded at cost when purchased, with a corresponding reservation of fund balance shown for governmental fund-type inventories, and charged to expenditures when consumed. General Fund supplies and materials inventory are recorded as expenditures on an actual specific cost basis. The Water and Wastewater Fund supplies and materials inventory is charged out on a first-in, first-out basis. Equipment Services Fund, included as "Other Governmental Funds" in the fund financial statements, charges supplies and materials out on a first-in, first-out basis and its gasoline inventory is charged out on a moving average basis. The Municipal Airport Fund, included as "Other Proprietary Funds" charges fuel inventory on a moving average basis.

3) Capital Assets and Depreciation

Capital assets (i.e. land, buildings, equipment, improvements other than buildings, which includes the City's infrastructure, and construction in progress) of all the funds are stated at historical cost or estimated historical cost if historical cost is not known. Donated capital assets are recorded at their fair value on the date donated. An item is classified as an asset if the initial, individual cost is \$5,000 or greater. Capital assets of the City are reported in the applicable governmental or business-type activities columns in the government-wide financial statements and in the proprietary fund financial statements. Assets subject to depreciation are depreciated using the straight-line method. The estimated useful lives of all depreciable assets are as follows:

Buildings	20-40 years
Machinery and Equipment	5-15 years
Improvements other than Buildings	20-40 years
Infrastructure	20-40 years

4) <u>Encumbrances</u>

Encumbrance accounting is used for the General Fund, Crime Tax Fund, Street Improvement Fund and other governmental funds. Encumbrances are recorded when a purchase order is issued, and encumbrances are not considered expenditures until a liability for payment is incurred. Encumbrances are reported as a reservation of fund balance on the governmental funds' balance sheet, and on October 1, each year are

carried forward, along with the prior year's related appropriation, and added to the new year's budget.

In addition to encumbrances, a separate work order system based upon approved contracts is used to manage disbursements for capital projects.

5) <u>Compensated Absences</u>

Employees are granted vacation benefits in varying amounts, depending on tenure with the City. These benefits accumulate pro rata by pay period. Employees may not use vacation leave before it is earned. Payment for unused vacation will be made at the termination of employment, retirement or death of employees. Fire and police civil service employees who have completed their introductory period are paid up to 90 days sick leave upon separation of employment, excluding indefinite suspensions. The valuation of the civil service sick leave is at current pay rates. Other non-civil service employees hired prior to September 30, 1976 are paid up to 90 days sick leave upon retirement. The valuation of the frozen non-civil service sick leave was at the employees' wage level on September 30, 1985. The valuation of accrued compensated absences includes salary-related payments such as the City's share of taxes and contributions to the retirement plan in accordance with GASB 16. Longterm accrued compensated absences and those related amounts to be paid in the next fiscal year are reported in the respective columns in the government-wide financial statements and in the proprietary fund financial statements. A liability for these amounts is reported in governmental funds only if they have matured, for example, as a result of employee resignations and retirements. The General Fund is typically used to liquidate the liability for governmental activities' compensated absences. Long-term accrued compensated absences are not expected to be liquidated with expendable available financial resources and are not reported in the governmental fund financial statements.

6) <u>Risk Management</u>

The City currently administers a deductible program for Workers Compensation, all Liability, Property, Airport, and Crime claims through the Texas Municipal League Intergovernmental Risk Pool (TMLIRP), a public entity risk pool. The TMLIRP sustains itself through member premiums and stop loss coverage for excess claims through commercial insurers. The City issued a Request for Proposal in June 2009 for all lines of coverage in the Risk program, including Workers Compensation, Liability, Property, Crime, Airport and Animal Mortality coverage. Based on proposal results, the City selected to renew with the TMLIRP.

Coverage	Per Occurrence	Aggregate
General Liability	\$1,000,000	\$2,000,000
Law Enforcement Liability	\$3,000,000	\$6,000,000
Errors and Omissions	\$3,000,000	\$6,000,000
Automobile Liability	\$3,000,000	N/A
Airport Liability	\$10,000,000	\$10,000,000

The renewal included changes to Workers Compensation deductibles from \$200,000 to \$350,000 and removal of the aggregate retention. All liability deductibles (General, Law Enforcement, Public Officials, and Auto Liability) increased from \$50,000 to \$300,000 with no changes to the per occurrence or aggregate limits. The Mobile Equipment Deductible increased from \$1,000 to \$10,000.

The City's operating funds are charged premiums for coverage provided by the Risk Management Fund based on approved annual budgets with adjustments based on estimates of the amounts needed to pay prior and current-year claims. These interfund premiums are used to reduce the amount of actual expenditures.

Liabilities of the Risk Management Fund are reported when it is probable that a loss has occurred and the amount of the loss can be reasonably estimated. Liabilities include an amount for claims that have been incurred but not reported (IBNR). The result of the process to estimate the claims liability is not an exact amount as it depends on many complex factors, such as inflation, timing of filed claims, adjudication of claim benefits, changes in legal doctrines, and damage awards. Accordingly, claims are reevaluated annually to consider the effects of inflation, plan benefit designs, recent claim settlement trends, claim expense, and other economic and social factors. The estimate of the claims liability also includes amounts for incremental claim adjustment expenses related to specific claims. The total accrued liabilities for the Risk Management Fund based on the recent December 2009 actuarial report, as of September 30, 2010, was \$2,236,466. Below is the change as reported in this most recent report.

The City offers group health coverage to its employees and retirees in plans administered by United Health Care using an escrow account funded by the City with both employee and City contributions. The City allows retired employees under age 65 to continue participating in its group health insurance program after retirement with a portion of premiums paid by the City. The amount of premiums paid by retirees is based on the retirement date, length of service with the City, plan selected and dependents covered at the time of retirement. The City retains risk for up to \$225,000 per member per year, and transfers risk in excess of this amount to a reinsurer. Reported claims are charged to expense in the period the loss is incurred. The total accrued liabilities for health insurance as of September 30, 2010 were \$1,071,212.

	Beginning of Fiscal Year <u>Liability</u>	Claims and Change in <u>Estimates</u>	Claim <u>Payments</u>	End of Fiscal Year <u>Liability</u>
2010	\$3,826,928	\$10,109,522	\$10,628,772	\$3,307,678
2009	3,579,302	8,969,890	8,722,264	3,826,928

7) Post Employment Benefits Other than Pension Benefits

Current employees who retire from the City of Grand Prairie under a TMRS Retirement / Plan option may elect to remain on the City's medical, dental, and vision insurance plans as long as they meet the following criteria:

- Under age of 65
- Currently working for the City immediately prior to retirement, and
- Payment of required premiums monthly by due date, or within grace period

TMRS Retirement / Plan option may include:

- Service retirement, 25 yrs of TMRS creditable service at any age, or
- Age 60 and 5 years of TMRS creditable service
- Disability/Medical retirement at any age, if approved by TMRS

Eligibility requirements do not vary by type of retirement. The retiree health care plan is a single-employer defined benefit plan. No trust is setup for the plan; therefore there is no separate audit report available.

Benefits

Retirees pay a portion of their retiree health care premium based on their years of service with the City of Grand Prairie. The cost of their benefit is based on their years of service with the City of Grand Prairie, the plan selected, and dependent coverage when they retire. The base retiree health care premium is based on the accrual rate, claims costs, and budget for the prior fiscal year.

Active employees do not contribute to the retiree health care premium.

Retiree benefits begin on the first day of the month following retirement. If a retiree is not eligible for employer-paid retiree health benefits, they may purchase medical coverage through COBRA. The rate will depend on the coverage level and the plan they select (i.e., Employee Only, Employee + Spouse, etc.). The rate is determined by the rate structure in place at that time + a 2% administrative fee. The City of Grand Prairie does not contribute to any portion of the COBRA premium.

Medical coverage for retiree benefits extends only to age 65. Once a retiree reaches age 65, they will be dropped from medical coverage at the beginning of the month in which they turn 65. If a retiree cancels any or all insurance at any time during retirement, they forfeit all rights to coverage through the City for that benefit. If they cancel medical coverage all together, they may not elect medical again in the future for any reason.

Spouse Coverage

Retired before 1/1/2010: A spouse who is on the employee's plan at the time of retirement may continue on the plan until the spouse reaches age 65. Spouse coverage continues after the employee reaches the age 65 and after the death of the employee until the spouse reaches the age of 65, as well. Spouse coverage continues even though the employee becomes Medicare eligible.

Rates for spouse coverage are dependent upon the employee's years of service with the City of Grand Prairie. Spouses receive the same benefits as the employee. Surviving spouses of deceased active members are not eligible for retiree health care benefits.

Employees retiring from TMRS effective 12/31/2009 (for a 1/1/10 effective date) or later, and who wish to cover dependents during retirement, must have the dependents covered on their City plan for two full years prior to retirement. (For instance, to cover a spouse effective 1/1/10 for retirement, the spouse must have been covered under your employee plan continuously since 1/1/08).

Child / Dependent Coverage

New dependents gained during retirement (due to marriage or birth) may not be added to the City's plan since they were not eligible at the time of retirement. A retiree may purchase coverage for dependents through COBRA. The rate will depend on the coverage level and the plan they select (i.e., Employee Only, Employee + Spouse, etc.). The rate is determined by the rate structure in place at that time + a 2% administrative fee. The City of Grand Prairie does not contribute to any portion of the COBRA premium.

Medicare

Covered participants are not required to apply for Medicare when eligible, but may remain on the City's insurance. Retirees, however, are required to move off the City's medical plan when they reach age 65 or become Medicare eligible. The City does not contribute to the retiree Medicare premiums.

Opt-outs / Payment-in-lieu / Reimbursements

Retirees that do not continue coverage through our retiree health care plans do not receive payment in lieu of retiree health care.

Types of Coverage Offered

The City offers medical, dental, and vision coverage to eligible retirees.

Group	Monthly Health Care				
Gold (Under Age 65)	PremiumPRIOR TOAFTER				
	<u>12/01/2005</u>	<u>11/30/2005</u>			
Employee Only	\$531	\$577			
Employee plus Spouse	\$1,082	\$1,175			
Employee plus Child(ren)	\$850	\$921			
Family	\$1,558	\$1,686			
Silver (Under Age 65)					
Employee Only	\$455	\$501			
Employee plus Spouse	\$908	\$1,001			
Employee plus Child(ren)	\$714	\$785			
Family	\$1,299	\$1,427			
Bronze (Under Age 65)	·				
Employee Only	\$417	\$463			
Employee plus Spouse	\$838	\$931			
Employee plus Child(ren)	\$636	\$707			
Family	\$1,156	\$1,284			
Over 65 Retiree (Grandfat	thered by Age)				
Employee (10-14 years of					
service)	\$	116			
Employee (15-19 years of					
service)	\$	119			
Employee (20-24 years of					
service)		\$99			
Employee (25-29 years of					
service)		\$58			
Employee (30+ years of					
service)		\$37			
Employee plus spouse					
(10-14 years of service)	\$2	264			
Employee plus spouse					
(15-19 years of service)	\$	226			
Employee plus spouse					
(20-24 years of service)	N/A				
Employee plus spouse					
(25-29 years of service)	\$	123			
Employee plus spouse					
(30+ years of service)	9	\$88			

Employee / Retiree 2010 Monthly Health Care Premiums (Employee Pays Portion)

The Under Age 65 monthly premiums shown above are rates based on 0-5 years of credited service. Employee /retiree premiums will reduce as years of service increase.

Funding Policy and Annual OPEB Cost

The City's annual other post employment benefits (OPEB) cost is calculated based on the annual required contribution (ARC) of the employer, an amount actuarially determined in accordance with the parameter of GASB Statement No. 45. The ARC represents a level of funding that, if paid on an ongoing basis, is projected to cover normal cost each year and to amortize any unfunded actuarial liabilities (or funding excess) over a period not to exceed thirty years. The City had its first OPEB actuarial valuation performed for the fiscal year beginning October 1, 2007 as required by GASB. The City's annual OPEB cost for the current year is as follows:

\$ 2,128,596
24,500
(22,699)
2,130,397
860,144
1,270,253
544,453
\$ 1,814,706
\$

Funding status and funding progress

The funded status of the City's retiree health care plan, under GASB Statement No. 45, as of December 31, 2009 is as follows:

Actuarial		Actuarial		
Valuation Date	Actuarial Value	Accrued Liability	Unfunded AAL	
as of December 31,	of Assets	(AAL)	(UAAL)	Funded Ratio
2009	(a)	(b)	(b-a)	(a/b)
		\$ 25,220,971	\$ 25,220,971	0%

Under the reporting parameters, the City's retiree health care plan is 0% funded with an estimated actuarial accrued liability exceeding actuarial assets by \$25,220,971 at December 31, 2009.

Actuarial methods and assumptions

The Projected Unit Credit actuarial cost method is used to calculate the GASB ARC for the City's retiree health care plan. Using the plan benefits, the present health premiums, and a set of actuarial assumptions, the anticipated future payments are projected. The projected unit credit method then provides for a systematic funding for these anticipated payments. The yearly ARC is computed to cover the cost of benefits being earned by covered members, as well as to amortize a portion of the unfunded accrued liability.

Projections of health benefits are based on the plan as understood by the City and include the types of benefits in force at the valuation date and the pattern of sharing benefit costs between the City and the City's employees to that point. Actuarial calculations reflect a long-term perspective and employ methods and assumptions that are designed to reduce short-term volatility in actuarial accrued liabilities and the actuarial value of assets. Significant methods and assumptions were as follows:

Actuarial Methods and Assumptions

Inflation rate	3.0% per annum
Investment rate of return	4.5%, net of expenses
Actuarial cost method	Projected Unit Credit Cost Method
Amortization method	Level as a percentage of employee payroll
Amortization period	30-year open amortization
Salary Growth	3.0% per annum
Healthcare cost trend rate	Initial rate of 9.0% declining to an ultimate rate of 4.5% after 9 years

Actuarial valuations involve estimates of the value of reported amounts and assumptions about the probability of events in the future. Amounts determined regarding the funded status and the annual required contributions of the City's retiree health care plan are subject to continual revision as actual results are compared to past expectations and new estimates are made about the future. The required schedule of funding progress presented as required supplementary information provides multi-year trend information that shows whether the actuarial value of plan assets is increasing or decreasing over time relative to the actuarial accrued liability for benefits.

	Employer							
	Annual	Employer	Interest on	ARC		OPEB	Change in	NOO
Fiscal Year	Required	Amount	NOO	Adjustment	Amortization	cost	NOO	Balance
Ended	Contribution	Contributed	(9) x 4.5%	(9) / (6)	Factor	(2)+(4)-(5)	(7) - (3)	NOO + (8)
(1)	(2)	(3)	(4)	(5)	(6)	(7)	(8)	(9)
09/30/08	\$ 1,477,994	\$ 990,121	\$ -	\$ -	23.9854	\$ 1,477,994	\$ 487,873	\$ 487,873
09/30/09	\$ 1,522,334	\$ 1,467,368	\$ 21,954	\$ 20,340	23.9854	\$ 1,523,948	\$ 56,580	\$ 544,453
09/30/10	\$ 2,128,596	\$ 860,144	\$ 24,500	\$ 22,699	23.9854	\$ 2,130,397	\$ 1,270,253	\$ 1,814,706

8) Environmental Remediation Obligations

The City has recorded a liability and an asset related to environmental remediation in the amount of \$212,063, on the Statement of Net Assets and on the Statement of Activities. The estimates of the liabilities are prepared by the Environmental Professional Group and by the City's Environmental Quality Manager and based on a range of expected outlays, net of expected cost recoveries, if any, for the type and amount of pollution contamination detected. The estimates are reviewed and adjusted periodically for price changes, additional contamination and any other changes detected.

- The City of Grand Prairie owns land and is responsible for the asbestos abatement at 121 and 125 East Main Street. The City is expecting the Voluntary Cleanup Program closure in FY2011. The land was acquired for a future parking lot for the Uptown Theater.
- The City of Grand Prairie owns land was responsible for the asbestos abatement at 100 West Church Street. The asbestos abatement completed in FY2010. The City is currently finalizing leak petroleum storage tank closure. The land was acquired for a future county sub-courthouse.
- The City of Grand Prairie owns land and was responsible for the cleanup of heavy metal contamination in the soils and groundwater at Gun Range-Hardrock Road. The cleanup is completed. The land was acquired for a future police department gun range.
- The City of Grand Prairie owns land and is responsible for the asbestos abatement at 801 Conover St. The demolition of the old Police building is to be completed in FY2011.

Environmental remediation liability activity in fiscal year 2010 was as follows:

Property Description	Beginning Balance 10/1/2009	Additions	Reductions	Ending Balance 9/30/2010	Current Portion
121 and 125 East Main Street 100 Block West Church Street Gun Range-Hardrock Road	\$ 66,315 115,000 25,000	\$ - -	\$ 61,315 100,152 25,000	\$ 5,000 14,848	\$ 5,000 14,848
Police Station-801 Conover St Total	\$ 206,315	192,215 \$ 192,215	<u>-</u> \$ 186,467	192,215 \$ 212,063	192,215 \$ 212,063

9) <u>Depository Contract</u>

The City operates under a depository contract in accordance with State law.

10) Deferred Revenue

At fiscal year-end five funds reported deferred revenue. In the General Fund and Debt Service Fund, deferred revenue is reported for property tax receivables expected to be collected later than 60-days after the end of the fiscal year. These amounts are \$3,067,850 and \$528,892, respectively. Because the total amount of \$3,596,742 represents earned revenue, they are included as property tax revenue at the government-wide level. Also in the General Fund, pipeline lease deposits of \$453,832 are reported as deferred revenue until the agreement is fulfilled. In the Street Improvement Fund, \$347,070 is reported as deferred revenue in consideration of a future paving assessment. Because these two amounts represent unearned revenue, they are each presented at both the fund level and government-wide level. In the Other Special Revenue funds and the Parks Venue special revenue fund, deposits for scheduled rentals and upcoming events are recorded as deferred income until the rental periods or events are completed. These amounts are \$985,538 and \$128,273, respectively. And, because the total amount of \$1,113,811 represents

unearned revenue, these amounts are presented at both the fund level and government-wide level.

f. New Accounting Principles

The GASB has issued Statement No. 51, "Accounting and Financial Reporting for Intangible Assets." This statement establishes accounting and financial reporting requirements for intangible assets including easements, water rights, timber rights, patents, trademarks, and computer software. The requirements of this Statement are effective for financial statements for periods beginning after June 15, 2009.

The GASB has issued Statement No. 53, "Accounting and Financial Reporting for Derivative Instruments." This Statement addresses the recognition, measurement, and disclosure of information regarding derivative instruments entered into by state and local governments. Effective date: For periods beginning after June 15, 2009.

The GASB has issued Statement No. 54, "Fund Balance Reporting and Governmental Fund Type Definitions." This Statement establishes new categories for reporting fund balance and revises the definitions for governmental fund types. The requirements of this Statement are effective for financial statements for periods beginning after June 15, 2010.

The GASB has issued Statement No. 58, "Accounting and Financial Reporting for Chapter 9 Bankruptcies." This Statement establishes accounting and financial reporting guidance for governments that have petitioned for protection from creditors by filing for bankruptcy under Chapter 9 of the United States Bankruptcy Code. The requirements of this Statement are effective for financial statements for periods beginning after June 15, 2009.

2. STEWARDSHIP, COMPLIANCE AND ACCOUNTABILITY

a. Budget Law and Practice

Accounting Standards literature defines three levels of budgetary control which may be employed. These are: (1) appropriated budget, (2) legally authorized nonappropriated budget review and approval process, which is outside the appropriated budget process, and (3) nonbudgeted financial activities, which are not subject to the appropriated budget and the appropriation process or to any legally authorized nonappropriated budget review and approval process, but still are important for sound financial management and oversight.

The City Manager submits annual budgets to the City Council for all budgeted funds in August in accordance with the City Charter. In September, the City Council legally adopted annual fiscal year appropriated budgets for the City's General Fund, Debt Service Fund, Crime Tax Sales Tax Fund, Park Venue Fund, Senior Center Sales Tax Fund, Hotel/Motel Tax Fund, Police Seizure Fund, Municipal Court Fund, Cable Operation Fund and Section 8 Fund. The expenditures budgeted in each fund may not exceed the budgeted revenues, including beginning fund balance.

Annual budgets are adopted on a basis that is consistent with generally accepted accounting principles. That is, revenues are budgeted in the year they are realized, and expenditures, which include encumbrances, are budgeted in the year that the applicable purchase orders are expected to be issued. The amounts in Statement of Revenues, Expenditures, and Changes in Fund Balances Budget and Actual for the general fund are reported on this basis. Encumbered appropriations are carried forward to the next fiscal year and become part of the new year's appropriations, while unencumbered appropriations lapse at fiscal year-end. Appropriations for certain nonbudgeted special revenue funds and capital projects funds are controlled on a project basis and are carried forward each year until the project is completed or the grant receipts are expended.

Encumbrances and the related appropriations outstanding at the end of a year are carried forward into the next year, and these carried-forward appropriations then become part of the new year's appropriations. This is because it is not possible to distinguish between current and prior year's appropriations in the City's computer system. Therefore, both expenditures related to prior year encumbrances and encumbrances outstanding at the end of the current year are called expenditures for budgetary reporting purposes.

The City's capital projects are planned in an annually updated five-year capital budget which encompasses all capital resources.

b. Budgetary Control

Appropriations are approved by the City Council by fund for all budgeted funds. All appropriation amendments are subject to final approval by the City Council.

For day-to-day management purposes, line item budgets are prepared. Revenues are budgeted by type and source. Expenditures are budgeted by function, by organization level, i.e., department, division and program, and by detailed type or character code, i.e., personal services, maintenance and operation, capital outlay, debt service and transfers. Appropriations are budgeted at the fund level. If budget amendments (increase in appropriations) are necessary they must be approved by the City Council. Budget adjustments (transfers between line items within the fund) are allowed as long as the adjustments do not exceed the total budgeted appropriations for the fund.

c. Budget Amendments

During the fiscal year it was necessary to amend the original budget by City Council action. The original budget and amended budget are presented in the Schedules of Revenue, Expenditures, and Changes in Fund Balance – Budget to Actual Comparison for the General, Crime Tax, and Section 8 Funds.

d. Deficit Fund Equity

As of September 30, 2010, the City had no funds with deficit fund equity.

3. DETAILED NOTES ON ALL FUNDS

a. Assets

1) Deposits, Investments and Investment Policies

The City invests in United States Treasury notes and United States Agency Securities. These investments are recorded at fair value, which is defined as the amount at which a willing buyer and seller would exchange the security.

The City Council has adopted Investment Policies ("Policies") which are in accordance with the laws of the State of Texas, where applicable. The Policies identify authorized investments and investment terms, collateral requirements, safekeeping requirements for collateral and investments and certain investment practices.

Authorized investments include obligations of the United States or its agencies and instrumentalities (except for mortgage pass-through securities), repurchase agreements, municipal securities, public funds investment pools, SEC regulated money market mutual funds and collateralized or insured certificates of deposit.

The investment policies require that repurchase agreements be made pursuant to a master agreement, the collateral is a U. S. Treasury bill, note or bond; the security is held in safekeeping by the City's custodial agent; and the investment is transacted "delivery vs. payment" so that the City's interest in the underlying security is perfected. The City does not invest in reverse repurchase agreements. No City monies were invested in repurchase agreements at September 30, 2010.

The City's investments are stated at fair value, using the following methods and assumptions as of September 30, 2010:

- 1) Fair value is based on quoted market prices as of the valuation date.
- 2) The portfolio did not hold investments in any of the following:
 - (a) Items required to be reported at amortized cost, except investments in TexPool,
 - (b) Items in external pools that are not SEC-registered,
 - (c) Items subject to involuntary participation in an external pool,
 - (d) Items associated with a fund other than the fund to which the income is assigned.

- 3) Any unrealized gain/loss resulting from the valuation is recognized in the respective fund that participates in the City's investment pool.
- 4) The gain/loss resulting from valuation is reported within the revenue account "investment income" on the Statement of Revenues, Expenditures and Changes in Fund Balances for the Governmental Funds, and the Statement of Revenues, Expenses and Changes in Net Assets for the Proprietary Funds.

The City invested \$101,824,630 in TexPool as of September 30, 2010. The Texas State of Comptroller of Public Accounts exercises oversight responsibility over TexPool, the Texas Local Government Investment Pool. Oversight includes the ability to significantly influence operations, designation of management and accountability for fiscal matters. Additionally, the State Comptroller has established an advisory board composed of both Participants in TexPool and other persons who do not have a business relationship with TexPool. The Advisory Board members review the investment policy and management fee structure. Finally, TexPool is rated AAA by Standard & Poors. As a requirement to maintain the rating weekly portfolio, information must be submitted to Standard & Poors, as well as the office of the Comptroller of Public Accounts for review.

TexPool operates in a manner consistent with the SEC's Rule 2a7 of the Investment Company Act of 1940. TexPool uses amortized cost rather than fair value to report net assets to compute share prices. Accordingly, the fair value of the position in TexPool is the same as the value of TexPool shares.

The City's policy is to hold investments until maturity or until fair values equal or exceed cost.

Interest rate risk. In accordance with its investment policy, the City manages its exposure to declines in fair values by limiting the weighted average maturity of its investments portfolio to less than twelve months.

Credit risk. State law limits investments in commercial paper if the commercial paper is rated not less than A-1 or P-1 or an equivalent rating by at least two nationally recognized credit rating agencies or one nationally recognized credit rating agency and is fully secured by an irrevocable letter of credit issued by a bank organized and existing under the laws of the United States or any state. The City's policy does not allow investments in commercial paper.

Concentration of credit risk. Investments shall be diversified to reduce the risk of loss resulting from over-concentration of investments in a specific maturity, a specific issue, or a specific class of securities.

The asset mix of the City's portfolio is expressed in terms of maximum commitment so as to allow flexibility to take advantage of market conditions.

The asset mix requirements are as follows:

% Maximum

1.	U.S. Treasury Bills and Notes	100
2.	U.S. Agency or Instrumentality Obligations (each type)	25 (a)
3.	Repurchase Agreements	20
4.	Municipal Securities (total)	40
5.	Municipal Securities (out-of-state)	20
6.	Certificates of Deposit (per institution)	20
7.	Money Market Mutual Fund	50 (b)
8.	Public Funds Investment Pool	50

- (a) Total agency investments limited to no more than 100% of the total portfolio.
- (b) State law allows up to 80% of monthly average fund balance, excluding bond proceeds. The City limits it's exposure to 50% to reduce risk.

In addition, the City may invest in callable securities but shall limit the total amount to no more than 50% of the portfolio.

The City's carrying amount of cash, cash equivalents and investments as of September 30, 2010 as reflected in the primary government's financial statements, are:

	Unrestricted	Restricted	Total	
Cash	\$ (720,386)	\$ 202,569	\$ (517,817)	
Pooled Investments				
Cash and cash equivalents	49,853,424	65,034,829	114,888,253	
Investments	61,974,213	58,371,806	120,346,019	
Total pooled investments	111,827,637	123,406,635	235,234,272	
Total	\$ 111,107,251	\$ 123,609,204	\$234,716,455	

At year-end, the bank balance of the City's unrestricted cash was \$717,483. The City's deposit was a credit balance primarily consisting of outstanding checks. Of the bank balance, \$250,000 was covered by federal depository insurance and \$467,483 was covered by collateral held by the City's agent in the City's name. Statutes require collateral pledged for deposits to be held in the City's name by the trust department of a bank.

The City's cash equivalents of \$114,888,253 were also covered by collateral held by the City's agent in the City's name.

As of September 30, 2010, the City had the following investments:

	Fair Value		Weighted Average Maturity (Days)	Credit Risk
Federal Farm Credit Bank	\$	27,208,100	717	AAA
Federal Home Loan Bank		49,317,063	653	AAA
Federal Home Loan Mortgage Corp.		26,787,711	722	AAA
Federal National Mortgage Assoc.		17,033,145	801	AAA
TexPool		101,824,630	1	AAAm
TexStar		12,791,563	1	AAAm
Money market funds		272,060	1	AAAm
Total	\$	235,234,272	*359	

*Potfolio Weighted Average Maturity

Maturities of the City's investments at September 30, 2010 were as follows:

Cash equivalents	\$ 114,888,253
Under 30 days	-
30 days to 60 days	-
61 days to 90 days	5,024,129
91 days to 1 year	13,264,633
After 1 year	 102,057,257
Total	\$ 235,234,272

The City did not invest in any securities different from the categories mentioned above during the 2009-2010 fiscal year.

At September 30, 2010, the carrying amount of the Sports Corporation's deposits included in cash and cash equivalents was \$57,157 while the bank balance of the Sports Corporation's deposits was \$57,531. The bank balance was entirely covered by Federal depository insurance or collateral held by the Sports Corporation's agent in the Sports Corporation's name.

As of September 30, 2010, the Corporation had the following investments:

	 Fair Value	Weighted Average Maturity (Days)	Credit Risk
TexPool U.S. Governmental Obligations	\$ 8,404,394 4,512,911	1 892	AAAm AAA
Total	\$ 12,917,305	312	
Portfolio Weighted Average Maturity			

The Sports Corporation is authorized to invest in obligations of the U.S. or its agencies and instrumentalities, certain repurchase agreements, municipal securities with a rating of at least A, collateralized or insured certificates of deposit, and SEC-registered, no-load money market mutual funds comprised of securities allowed under the Public Funds Investments Act and public funds investment pools. At year-end, all investments of the Sports Corporation were held by the Sports Corporation's agent in the Sports Corporation's name. The fair value of investments owned at September 30, 2010 was \$8,404,394 in the Public Funds Investment Pool (TexPool) and \$4,512,911 in U.S agency instrumentalities.

The bank balance of HFC at December 31, 2009, including restricted cash, totaled \$323,623 all of which was covered by FDIC insurance and collateral held by the depository institution in HFC's name. HFC's unrestricted cash and cash equivalents had a balance of \$281,122. Restricted cash of \$42,501 "tenant security deposits" represents cash held on deposit by HFC for insurance proceeds received for damages to federally funded assets. The liability is recorded until final disposition of the proceeds is requested by HUD. The remaining restricted cash amount comprises tenant security deposits.

2) <u>Capital Assets</u>

Capital assets balances and transactions for the year ended September 30, 2010 are summarized below for governmental activities:

Balance October 1, 2009	Additions/ Completions	Disposals/ Reclasses	Balance September 30, 2010
. , ,			\$ 32,289,616
, ,	58,669,007	(138,392,883)	123,933,812
232,525,552	62,090,759	(138,392,883)	156,223,428
· · ·	,	, ,	178,854,815
63,209,790	4,009,379	3,736,529	70,955,698
377,051,271	805,022	37,027,666	414,883,959
523,227,024	5,046,493	136,420,955	664,694,472
(27,777,361)	(4,718,743)	29,678	(32,466,426)
(33,512,803)	(4,346,060)	765,359	(37,093,504)
(149,190,705)	(17,665,180)	3,888	(166,851,997)
(210,480,869)	(26,729,983)	798,925	(236,411,927)
312,746,155	(21,683,490)	137,219,880	428,282,545
\$ 545,271,707	\$ 40,407,269	\$ (1,173,003)	\$ 584,505,973
	October 1, 2009 \$ 28,867,864 203,657,688 232,525,552 82,965,963 63,209,790 377,051,271 523,227,024 (27,777,361) (33,512,803) (149,190,705) (210,480,869) 312,746,155	October 1, 2009 Additions/ Completions \$ 28,867,864 \$ 3,421,752 203,657,688 58,669,007 232,525,552 62,090,759 82,965,963 232,092 63,209,790 4,009,379 377,051,271 805,022 523,227,024 5,046,493 (27,777,361) (4,718,743) (33,512,803) (4,346,060) (149,190,705) (17,665,180) (210,480,869) (26,729,983) 312,746,155 (21,683,490)	$\begin{array}{c c c c c c c c c c c c c c c c c c c $

Note: Additions include developers contribution (\$799,097) and transfers (\$710,615).

Capital asset balances for business-type activities for the year ended September 30, 2010 are summarized below:

	Balance October 1, 2009	Additions/ Completions	Disposals/ Reclasses	Balance September 30, 2010
Non-depreciable capital assets				
Land	\$ 3,352,271	\$ 551,564	\$ -	\$ 3,903,835
Construction in progress	44,542,771	11,046,365	(14,739,346)	40,849,790
Total non-depreciable capital assets	47,895,042	11,597,929	(14,739,346)	44,753,625
Depreciable capital assets				
Buildings	9,635,838	8,111	(116,038)	9,527,911
Equipment	24,440,949	1,420,012	(1,358,104)	24,502,857
Infrastructure	252,681,136	1,010,428	14,586,831	268,278,395
Total depreciable capital assets	286,757,923	2,438,551	13,112,689	302,309,163
Less accumulated depreciation for:				
Buildings	(4,508,536)	(343,058)	92,932	(4,758,662)
Equipment	(11,815,397)	(1,561,636)	981,333	(12,395,700)
Infrastructure	(110,370,307)	(10,683,506)	(746)	(121,054,559)
Total accumulated depreciation	(126,694,240)	(12,588,200)	1,073,519	(138,208,921)
Total depreciable capital assets, net	160,063,683	(10,149,649)	14,186,208	164,100,242
Business-type activities' capital assets, net	\$ 207,958,725	\$ 1,448,280	\$ (553,138)	\$ 208,853,867

Depreciation expense was charged to governmental and business-type activities as follows:

\$ 3,245,091	Water and Wastewater	\$	10,376,554
19,048,413			
635,907			
 3,800,572	Other Business-type	_	2,211,646
\$ 26,729,983	Total business-type	\$	12,588,200
\$ \$	19,048,413 635,907	19,048,413 635,907 3,800,572 Other Business-type	19,048,413 635,907 3,800,572 Other Business-type

A summary of changes in capital assets of the Sports Corporation is as follows:

	Balance Ocober 1, 2009		Additions/ Completions		Disposals/ Reclasses		Balance September 30, 2010	
Equipment Less accumulated depreciation	\$	310,078 (310,078)	\$	-	\$	-	\$	310,078 (310,078)
Total	\$	-	\$	_	\$	-	\$	-

A summary of changes in capital assets of the Housing Finance Corporation is as follows:

	 Balance January 1, 2009		Additions/ Completions		Disposals/ Reclasses		Balance ecember 31, 2009
Non-depreciable capital assets:							
Land	\$ 1,612,851	\$	-	\$	-	\$	1,612,851
Total non-depreciable capital assets	1,612,851		-		-		1,612,851
Depreciable capital assets:							
Buildings	20,755,383		497,168		(776,556)		20,475,995
Less accumulated depreciation	(5,508,425)		(928,429)		789,341		(5,647,513)
Total depreciable capital assets, net	 15,246,958		(431,261)		12,785		14,828,482
Housing Finance Corporation							
assets, net	\$ 16,859,809	\$	(431,261)	\$	12,785	\$	16,441,333

b. Liabilities

1) <u>Retirement Plan</u>

Plan Description - The City provides pension benefits for all of its full-time employees through a non-traditional, joint contributory, hybrid defined benefit plan in the state-wide Texas Municipal Retirement System (TMRS), one of 837 administered by TMRS, an agent multiple-employer public employee retirement system. TMRS issues a publicly-available annual financial report that may be obtained by writing to TMRS, P.O. Box 149153, Austin, Texas 78714-9153.

Benefits depend upon the sum of the employee's contributions to the plan, with interest, and the City-financed monetary credits, with interest. At the date the plan began, the City granted monetary credits for service rendered before the plan began of a theoretical amount equal to two times what would have been contributed by the employee, with interest, prior to establishment of the plan. Monetary credits for service since the plan began are a percent (100%, 150% or 200%) of the employee's accumulated contributions. In addition, the City can grant, as often as annually, another type of monetary credit referred to as an updated service credit (a theoretical amount) which, when added to the employee's accumulated contributions and the monetary credits for service since the plan began, would be the total monetary credits and employee contributions accumulated with interest if the current employee contribution rate and City matching percent had always been in existence and if the employee's salary had always been the average of his salary in the last three years that are one year before the effective date. At retirement, the benefit is calculated as if the sum of the employee's accumulated contributions with interest and the employer-financed monetary credits with interest were used to purchase an annuity.

The plan provisions are adopted by the governing body of the City, within the options available in the state statutes governing TMRS and within the actuarial constraints also in the statutes.

Plan provisions for the City were as follows (as of $4/19/07^*$):

Deposit rate	7%
Matching ratio (city/employee)	2 to 1
A member is vested after	5 years

Members can retire at certain ages, based on their years of service with the City. The Service Retirement Eligibilities for the city are: 5 years of service/age 60, 25 years of service any age.

<u>Contributions</u> - Under the state law governing TMRS, the actuary annually determines the City contribution rate. For the December 31, 2009 valuation, the TMRS Board determined that the Projected Unit Credit (PUC) funding method should be used, which facilitates advanced funding for future updated service credits and annuity increases that are adopted on an annually repeating basis. In addition, the Board also adopted a change in the amortization period from a 25-year "open" to a 25-year "closed" period. The projected unit credit method is used for determining the City contribution rate. Both the employees and the City make contributions monthly.

Since the City needs to know its contribution rate in advance for budgetary purposes, there is a one-year delay between the actuarial valuation that serves as the basis for the rate and the calendar year when the rate goes into effect (i.e., December 31, 2009, valuation is effective for rates beginning January 2011).

Actuarial Valuation Date		December 31, 2009	E	December 31, 2008	December 31, 2007	
Actuarial Value of Assets	\$	195,807,917	\$	184,115,536	\$	174,692,032
Actuarial Accrued Liability		283,654,428		270,661,623		252,870,914
Percentage Funded		69.0%		68.0%		69.1%
Unfunded (over-funded) Actuarial Accrued						
Liability (UAAL)	\$	87,846,511	\$	86,546,087	\$	78,178,882
Annual Covered Payroll		66,030,734		67,018,137		61,880,950
UAAL as a percentage of Covered Payroll		133.0%		129.1%		126.3%
Net Pension Obligation (NPO) at the Beginning						
of the period	\$	-	\$	-	\$	-
Annual Pension Cost:						
Annual Required Contribution (ARC)	\$	9,792,823	\$	8,955,152	\$	8,203,635
Contribution Made		9,792,823		8,955,152		8,203,635
NPO at the End of the Period	\$		\$	-	\$	

* To ensure the most accurate future rates are determined for the City, TMRS adopted new actuarial cost method and assumptions at their December 2007 meeting, to be effective for the December 31, 2009 valuation.

Actuarial Valuation Date	December 31, 2009	December 31, 2008	December 31, 2007
Actuarial Cost Method	Projected Unit Credit	Projected Unit Credit	Projected Unit Credit
Amortization Method	Level of Percent	Level of Percent	Level of Percent
	of Payroll	of Payroll	of Payroll
Remaining Amortization Period	28 Years/Closed	29 Years/Closed	30 Years/Closed
Amortization Period for new	30 Years	30 Years	30 Years
Gains/Losses			
Asset Valuation Method	10-year Smoothed	Amortized Cost	Amortized Cost
	Market		
Investment Rate of Return	7.5%	7.5%	7.0%
Projected Salary Increases	Service	Service	Service
Inflation	3.0%	3.0%	3.0%
Cost-of-Living Adjustments	2.1% (3.0% CPI)	2.1% (3.0% CPI)	2.1% (3.0% CPI)

Actuarial Assumptions – The City also uses the following assumptions:

Note: The TMRS Board of Trustees has adopted a 10-year smoothing method with a 25% corridor to determine the System's actuarial value of assets (AVA). This "smoothing method" is intended to help reduce the volatility of the contribution rates from one year to the next.

The City of Grand Prairie is one of 837 municipalities having their benefit plan administered by TMRS. Each of the 837 municipalities has an annual actuarial valuation performed. All assumptions for the December 31, 2009 valuations are contained in the 2009 TMRS Comprehensive Annual Financial Report, a copy of which may be obtained by writing to P.O. Box 149153, Austin, Texas 78714-9153.

2) Long-Term Debt

Below is a summary of the changes in long-term debt of the City's primary government and component unit:

	Balance October 1, 2009	Borrowings or Increase	Payments or Decrease	Balance September 30, 2010	Due Within One Year
Governmental Activities					
General obligation bonds	\$ 93,109,470	\$ 5,480,000	\$ (5,682,210)	\$ 92,907,260	\$ 6,113,861
Certificates of obligation bonds	107,703,622	1,945,000	(8,426,081)	101,222,541	8,615,084
Sales tax revenue bonds	27,620,000	13,390,000	(13,740,000)	27,270,000	970,000
Sales tax venue revenue bonds	34,390,000	-	(7,150,000)	27,240,000	1,960,000
Sales tax venue certificates of obligation	59,800,000	-	(7,130,000)	52,670,000	2,080,000
Issuance premiums/discounts, net	351,344	36,940	(57,530)	330,754	-
Deferred loss on refunding	(119,197)	(596,147)	133,309	(582,035)	-
Compensated absences	12,455,737	5,189,471	(4,816,655)	12,828,553	4,884,467
Other post employment benefits	544,453	1,270,253	-	1,814,706	-
Environmental remediation liability	206,315	192,215	(186,467)	212,063	212,063
Total governmental activities	336,061,744	26,907,732	(47,055,634)	315,913,842	24,835,475
Business-Type Activities					
General obligation bonds	5,407,000	-	(180,000)	5,227,000	290,399
Certificates of obligation bonds	3,796,378	-	(258,921)	3,537,457	134,917
Water and wastewater revenue bonds	65,800,000	4,995,000	(3,920,000)	66,875,000	3,940,000
Issuance premiums/discounts, net	4,578	-	(1,602)	2,976	-
Closure and post closure liability	4,798,404	272,727	-	5,071,131	-
Compensated absences	376,092	440,894	(446,677)	370,309	360,753
Total business-type activities	80,182,452	5,708,621	(4,807,200)	81,083,873	4,726,069
Total primary government	\$ 416,244,196	\$ 32,616,353	\$ (51,862,834)	\$ 396,997,715	\$ 29,561,544
Component Unit Activities					
Housing Finance Corporation:					
Notes payable	3,414,546	41,760	(66,131)	3,390,175	70,680
Revenue bonds	13,810,000	-		13,810,000	-
	- , , 0 0 0			- , , - • •	
Total component units	\$ 17,224,546	\$ 41,760	\$ (66,131)	\$ 17,200,175	\$ 70,680

In 2007, the City renewed its \$7.5 million line of credit; \$5 million general obligation line of credit and \$2.5 million water and wastewater system line of credit with Bank of America, Texas for a three-year term. As of September 30, 2010, there were no outstanding draws on the line of credits.

a) Governmental Activities Long-Term Debt

Long-term debt in the governmental type activities column of the government-wide financial statements consists of general obligation bonds, including refunding, sales tax revenue bonds, certificates of obligation bonds, a line of credit, and accrued compensated absence. The certificates of obligation bonds include bonds issued in 2010 for Tax Increment Financing Zones No. 2 project.

(i) General Obligation Debt

On February 2, 2010 the City issued \$5,480,000 in General Obligation Improvement Bonds, Series 2010 for infrastructure improvement and, \$1,945,000 in Combination Tax and Revenue Certificates of Obligation, Series 2010 for infrastructure and TIF projects.

(ii) <u>Bond Refunding</u>

Early in fiscal year 2010 the City executed an advance refunding of \$12,705,000 of Sales Tax Revenue Bonds. The bonds were refunded with a single issue of \$13,390,000 Sales Tax Subordinate Lien Revenue Bonds, Series 2009. The proceeds of the refunding bonds provided resources to purchase U.S. government securities that were placed in an irrevocable trust for the purpose of generating resources for all future debt service payments of the refunded debt. As a result, the refunded bonds are considered to be defeased and the liability was removed from the City's financial records in fiscal year 2010. The reacquisition price exceeded the net carrying amount of the old debt by \$596,147. This amount is being netted against the new debt and amortized over the remaining life of the refunding debt. This advanced refunding was undertaken to reduce total debt service payments over the next eighteen years by approximately \$966,566 and to obtain an economic gain of \$897,136.

(iii) Defeased Debt Outstanding

At September 30, 2010, certain outstanding debt of the city is considered to be defeased. The following table details such outstanding defeased debt:

	De	feased Debt
Type of Obligation	0	utstanding
Sales Tax Revenue Bonds	\$	5,920,000
General Obligation Bonds		2,585,000
Certificates of Obligation		2,790,000
General Obligation Refunding Bonds		50,740
	\$	11,345,740

Governmental type long-term debt is summarized as follows:

overnmental type long-term debt is summarized as follows:	Interest Rate %	Year of Issue	Year of Maturity	Original Amount	Amount Outstanding
eneral obligation bonds: Series 1998-A	4.0-5.0	1998	2019	\$ 16,179,364	\$
Series 1999	5.5	1998	2019	12,096,630	379,26
Series 2000	5.25-7.25	2000	2020	4,435,000	215,00
Series 2001	4.5-5.5	2001	2021	5,000,000	730,00
Series 2002	4.5-5.0	2002	2022	6,550,000	4,655,00
Series 2002-A	3.9-4.875	2002	2022	9,900,000	6,925,00
Series 2003 Series 2003-A	2.0-4.60 2.0-4.30	2003 2003	2023 2014	11,025,000 5,875,000	6,635,00 365,00
Series 2003-A	2.0-4.50	2003	2014	4,855,000	3,730,00
Series 2004-A	2.0-4.75	2004	2024	6,170,000	4,255,00
Series 2005 Refunding	2.75-4.50	2005	2025	14,260,000	11,280,00
Series 2005-A	3.75-4.25	2005	2025	2,215,000	1,805,00
Series 2006	3.9-5.0	2006	2026	3,300,000	2,870,00
Series 2006-A	4.125-4.375	2006	2027	4,000,000	3,610,00
Series 2007 Series 2008	4.0-4.50 4.0-5.50	2007 2009	2027 2029	33,098,000 8,985,000	31,263,00 8,710,00
Series 2008	2.0-4.25	2009	2029	5,480,000	5,480,00
Total general obligation bonds	2.0-4.20	2010	2050	5,400,000	92,907,26
ertificates of obligation bonds:					
Tax and revenue bonds:	2 50 5 00	1000	2010	5 250 000	
Series 1998-A	3.60-5.00	1998	2019	7,270,000	70.00
Series 2000 Series 2000-A	4.9-6.9	2000 2000	2020 2020	2,760,000 3,800,000	70,00
Series 2000-A Series 2001	5.0-5.5 4.5-5.0	2000	2020	5,900,000	185,00 790,00
Series 2007 Series 2002-C	3.85-4.75	2001	2021	2,650,000	1,315,00
Series 2003-A	2.0-5.0	2002	2028	4,960,000	3,965,00
Series 2004	2.5-4.45	2004	2024	2,894,000	1,844,61
Series 2004-B	2.0-4.75	2004	2024	8,280,000	5,745,00
Series 2005	2.75-4.50	2005	2025	2,935,000	2,005,00
Series 2006	4.0-5.50	2006	2026	8,291,250	6,760,0
Series 2006-A	4.125-4.375	2006	2027	11,947,500	10,902,0
Series 2007	4.0-4.50	2007	2027	6,610,000	5,655,0
Series 2008A	4.0-5.50	2009	2029	13,185,000	12,560,0
Series 2010 Total tax and revenue bonds	2.0-4.25	2010	2030	590,000	590,00
Tax and tax increment bonds					
Series 2001	3 month LIBOR +.31%	2000	2022	17,900,000	13,800,00
Series 2002B	4.5-5.0	2001	2020	2,800,000	1,850,0
Series 2003B	2.0-5.0	2003	2020	1,030,000	690,0
Series 2003C	2.0-5.0	2003	2020	4,340,000	2,895,0
Series 2004B	2.0-4.75	2004	2024	1,170,000	805,0
Series 2005A	2.75-4.50	2005	2020	710,000	515,00
Series 2006 Series 2006-A	4.0-5.50 4.125-4.375	2006 2006	2020 2020	1,575,000 2,498,470	1,260,00 2,028,00
Series 2006-A	4.125-4.375	2006	2020	1,468,000	1,205,00
Series 2006-A	4.125-4.375	2006	2020	1,546,030	1,260,00
Series 2007	4.0-4.50	2007	2011	1,200,000	315,00
Series 2007	4.0-4.50	2007	2011	8,075,000	2,375,00
Series 2007	4.0-4.50	2007	2017	1,235,000	910,00
Series 2008A	4.0-5.50	2008	2021	10,550,000	9,865,00
Series 2008A	4.0-5.50	2008	2019	1,500,000	1,375,00
Series 2010 Total tax and tax increment bonds	2.0-4.25	2010	2020	1,355,000	1,355,0
Parks & recreation bonds					
Series 2004	2.5-4.45	2004	2024	484,000	372,92
Series 2004B	2.0-4.75	2004	2024	5,915,000	4,580,00
Series 2008A Total parks & recreation	4.0-5.50	2008	2029	1,425,000	1,380,00
Sales Tax Venue CO's					
Series 2007A Crime Control	12 month LIBOR * 62.075 + .75	2007	2017	5,000,000	5,000,00
Series 2008 Crime Control	6 month LIBOR * 62.075+ 1.07	2008	2024	54,800,000	47,670,00
Total sales tax venue bonds					52,670,00
Total certificate of obligation bonds					153,892,54
ales tax revenue bonds:					
Series 2000	5.4-7.4	2000	2025	3,670,000	122 0
Series 2000A Series 2001	5.0-5.5 4.125-5.125	2000 2001	2026 2027	5,200,000 11,055,000	155,0 2,535,0
Series 2001 Series 2001A	4.125-5.125 4.125-5.0	2001 2001	2027	8,500,000	2,535,0
Series 2001A Series 2002	4.0-5.0	2001	2027	5,000,000	3,975,0
Series 2005	3.5-4.25	2002	2026	6,705,000	6,455,0
	3.77	2009	2027	13,390,000	13,390,0
					27,270,0
Serier 2009 Total sales tax revenue bonds					
Total sales tax revenue bonds ales Tax Venue Bonds	12 month LIBOR + 61%	2007	2019	16.850.000	12.355.0
Total sales tax revenue bonds	12 month LIBOR +.61% 12 month LIBOR * 62.075 + .75	2007 2007	2019 2019	16,850,000 3,000,000	
Total sales tax revenue bonds ales Tax Venue Bonds Series 2007 Taxable Baseball Series 2007 Senior Center Series 2008 Senior Center					3,000,00
Total sales tax revenue bonds ales Tax Venue Bonds Series 2007 Taxable Baseball Series 2007 Senior Center Series 2008 Senior Center Total sales tax venue bonds	12 month LIBOR * 62.075 + .75 6 month LIBOR * 62.075+ 1.28	2007 2008	2019 2024	3,000,000 16,850,000	3,000,00 11,885,00 27,240,00
Total sales tax revenue bonds ales Tax Venue Bonds Series 2007 Taxable Baseball Series 2008 Senior Center Series 2008 Senior Center Total sales tax venue bonds remiums/discounts, net	12 month LIBOR * 62.075 + .75 6 month LIBOR * 62.075+ 1.28 N/A	2007 2008 N/A	2019 2024 N/A	3,000,000 16,850,000 N/A	3,000,00 11,885,00 27,240,00 330,72
Total sales tax revenue bonds les Tax Venue Bonds Series 2007 Taxable Baseball Series 2007 Senior Center Series 2008 Senior Center Total sales tax venue bonds remiums/discounts, net eferred Ioss on refunding	12 month LIBOR * 62.075 + .75 6 month LIBOR * 62.075+ 1.28 N/A N/A	2007 2008 N/A N/A	2019 2024 N/A N/A	3,000,000 16,850,000 N/A N/A	3,000,0 11,885,0 27,240,0 330,7 (582,0
Total sales tax revenue bonds ales Tax Venue Bonds Series 2007 Taxable Baseball Series 2007 Senior Center Series 2008 Senior Center Total sales tax venue bonds remiums/discounts, net referred loss on refunding ompensated absences	12 month LIBOR * 62.075 + .75 6 month LIBOR * 62.075+ 1.28 N/A N/A N/A	2007 2008 N/A N/A N/A	2019 2024 N/A N/A N/A	3,000,000 16,850,000 N/A N/A N/A	12,355,00 3,000,00 11,885,00 27,240,00 330,75 (582,03 12,828,55 1,814,70
Total sales tax revenue bonds ales Tax Venue Bonds Series 2007 Taxable Baseball Series 2007 Senior Center Series 2008 Senior Center Total sales tax venue bonds remiums/discounts, net eferred Ioss on refunding	12 month LIBOR * 62.075 + .75 6 month LIBOR * 62.075+ 1.28 N/A N/A	2007 2008 N/A N/A	2019 2024 N/A N/A	3,000,000 16,850,000 N/A N/A	3,000,00 11,885,00 27,240,00 330,75 (582,03

(Does not include unamortized premiums, discounts, or deferred loss on refunding)

The changes in governmental type long-term debt is summarized below:

	Balance October 1, 2009	Borrowings or Increase	Payments or Decrease	Balance September 30, 2010	Due Within One Year
General obligation bonds: Series 1998-A	\$ 510,000	\$ -	\$ (510,000)	s -	\$
		\$ -			
Series 1999	736,470	-	(357,210)	379,260	379,2
Series 2000	415,000	-	(200,000)	215,000	215,0
Series 2001	950,000	-	(220,000)	730,000	230,0
Series 2002 Series 2002-A	4,935,000	-	(280,000)	4,655,000	295,0
	7,355,000	-	(430,000)	6,925,000	450,0
Series 2003 Series 2003-A	7,310,000	-	(675,000)	6,635,000	705,0
Series 2003-A Series 2004	875,000	-	(510,000)	365,000	145,0
Series 2004 Series 2004-A	3,930,000 4,600,000	-	(200,000) (345,000)	3,730,000 4,255,000	205,0 355,0
Series 2005 Refunding	11,995,000	-	(715,000)	11,280,000	750,0
Series 2005-A	1,890,000	-	(85,000)	1,805,000	90,0
Series 2005-A Series 2006	2,985,000	-	(115,000)	2,870,000	120,0
Series 2006-A	3,745,000	-	(115,000)	3,610,000	140,0
Series 2000-A Series 2007	31,893,000	-	(630,000)	31,263,000	1,539,6
Series 2007 Series 2008	8,985,000		(275,000)	8,710,000	290,0
Series 2000	0,705,000	5,480,000	(275,000)	5,480,000	205,0
otal general obligation bonds	93,109,470	5,480,000	(5,682,210)	92,907,260	6,113,8
Certificates of obligation bonds:					
Tax and revenue bonds:					
Series 1998-A	310,000	-	(310,000)	-	
Series 2000	135,000	-	(65,000)	70,000	70,0
Series 2000-A	360,000	-	(175,000)	185,000	185,0
Series 2001	1,030,000	-	(240,000)	790,000	250,0
Series 2002-C	1,400,000	-	(85,000)	1,315,000	85,0
Series 2003-A	4,120,000	-	(155,000)	3,965,000	160,0
Series 2004	1,941,171	-	(96,559)	1,844,612	99,8
Series 2004-B	6,200,000	-	(455,000)	5,745,000	470,0
Series 2005	2,095,000	-	(90,000)	2,005,000	100,0
Series 2006	7,035,000	-	(275,000)	6,760,000	295,0
Series 2006-A	11,273,000	-	(371,000)	10,902,000	391,0
Series 2007 Series 2008A	5,655,000	-	-	5,655,000	c 15 (
Series 2008A Series 2010	13,185,000	590,000	(625,000)	12,560,000 590,000	645,0 20,0
Series 2010	54,739,171	590,000	(2,942,559)	52,386,612	2,770,8
Tax and tax increment bonds:					
Series 2001	14,515,000	-	(715,000)	13,800,000	765,0
Series 2002-B	1,990,000	-	(140,000)	1,850,000	145,0
Series 2003-B	745,000	-	(55,000)	690,000	55,0
Series 2003-C	3,120,000	-	(225,000)	2,895,000	235,0
Series 2004B	870,000	-	(65,000)	805,000	65,0
Series 2005-A	555,000	-	(40,000)	515,000	45,0
Series 2006	1,345,000	-	(85,000)	1,260,000	90,0
Series 2006-A	2,192,000		(164,000)	2,028,000	169,0
Series 2006-A	1,295,000	-	(90,000)	1,205,000	95,0
Series 2006-A	1,355,000	-	(95,000)	1,260,000	100,0
Series 2007	620,000	-	(305,000)	315,000	315,0
Series 2007	4,660,000	-	(2,285,000)	2,375,000	2,375,0
Series 2007	1,020,000	-	(110,000)	910,000	115,0
Series 2008A	10,550,000	-	(685,000)	9,865,000	715,0
Series 2008A	1,500,000	-	(125,000)	1,375,000	130,0
Series 2010	-	1,355,000	-	1,355,000	120,0
	46,332,000	1,355,000	(5,184,000)	42,503,000	5,534,0
Parks & recreation bonds:					
Series 2004	392,451	-	(19,522)	372,929	20,1
					=-,-
Series 2004B	4,815,000	-	(235,000)	4,580,000	245,0
Series 2004B Series 2008A	1,425,000	-	(235,000) (45,000)	1,380,000	245,0 45,0
		-	(235,000)		245,0 45,0 310,1
Series 2008A	1,425,000		(235,000) (45,000)	1,380,000	245,0 45,0
Series 2008A otal certificate of obligation bonds	1,425,000 6,632,451		(235,000) (45,000) (299,522)	1,380,000 6,332,929	245,0 45,0 310,1
Series 2008A total certificate of obligation bonds ales tax revenue bonds: Series 2000	1,425,000 6,632,451	1,945,000	(235,000) (45,000) (299,522)	1,380,000 6,332,929 101,222,541	245,(45,(310,) 8,615,(
Series 2008A otal certificate of obligation bonds ales tax revenue bonds:	1,425,000 6,632,451 107,703,622		(235,000) (45,000) (299,522) (8,426,081)	1,380,000 6,332,929 101,222,541	245,(45,(310,) 8,615,(
Series 2008A otal certificate of obligation bonds ales tax revenue bonds: Series 2000-A Series 2001	1,425,000 6,632,451 107,703,622 355,000		(235,000) (45,000) (299,522) (8,426,081) (355,000)	1,380,000 6,332,929 101,222,541	245,(45,(<u>310,1</u> 8,615,(155,(
Series 2008A otal certificate of obligation bonds ales tax revenue bonds: Series 2000 Series 2000-A	1,425,000 6,632,451 107,703,622 355,000 820,000		(235,000) (45,000) (299,522) (8,426,081) (355,000) (665,000)	1,380,000 6,332,929 101,222,541	245,(45,(310,1 8,615,(155,(355,(
Series 2008A otal certificate of obligation bonds ales tax revenue bonds: Series 2000 Series 2000-A Series 2001-A Series 2001-A Series 2002	1,425,000 6,632,451 107,703,622 355,000 820,000 8,795,000		(235,000) (45,000) (299,522) (8,426,081) (355,000) (665,000) (6,260,000)	1,380,000 6,332,929 101,222,541 155,000 2,535,000	245,(45,(310,1 8,615,(155,(355,(250,(
Series 2008A total certificate of obligation bonds ales tax revenue bonds: Series 2000-A Series 2001-A Series 2001-A	1,425,000 6,632,451 107,703,622 355,000 820,000 8,795,000 7,020,000	1,945.000	(235,000) (45,000) (299,522) (8,426,081) (355,000) (6,65,000) (6,260,000) (6,260,000)	1,380,000 6,332,929 101,222,541 155,000 2,535,000 760,000	245,(45,(310,1 8,615,(155,(355,(250,(155,
Series 2008A otal certificate of obligation bonds ales tax revenue bonds: Series 2000 Series 2000-A Series 2001 Series 2001 Series 2002 Series 2005 Series 2009	1,425,000 6,632,451 107,703,622 355,000 820,000 8,795,000 7,020,000 4,125,000 6,505,000		(235,000) (45,000) (299,522) (8,426,081) (355,000) (6,260,000) (6,260,000) (6,260,000) (50,000) (50,000)	1,380,000 6,332,929 101,222,541 155,000 2,535,000 760,000 3,975,000 6,455,000 13,390,000	245,(45,(310,1 8,615,(155,(355,(250,(155,(55,(
Series 2008A total certificate of obligation bonds ales tax revenue bonds: Series 2000 Series 2000-A Series 2001 Series 2001-A Series 2002 Series 2005 Series 2009	1,425,000 6,632,451 107,703,622 355,000 8,795,000 7,020,000 4,125,000		(235,000) (45,000) (299,522) (8,426,081) (355,000) (6,250,000) (6,260,000) (150,000)	1,380,000 6,332,929 101,222,541 155,000 2,535,000 760,000 3,975,000 6,455,000	245,(45,(310,1 8,615,(155,(355,(250,(155,
Series 2008A 'otal certificate of obligation bonds sales tax revenue bonds: Series 2000 Series 2000-A Series 2001-A Series 2002 Series 2002 Series 2009 'otal sales tax revenue bonds sales tax venue revenue bonds:	1,425,000 6,632,451 107,703,622 355,000 820,000 8,795,000 7,020,000 4,125,000 6,505,000		(235,000) (45,000) (299,522) (8,426,081) (355,000) (6,260,000) (6,260,000) (6,260,000) (50,000) (50,000)	1,380,000 6,332,929 101,222,541 155,000 2,535,000 760,000 3,975,000 6,455,000 13,390,000	245,(45,(310,1 8,615,(155,(355,(250,(155,(55,(
Series 2008A 'otal certificate of obligation bonds ales tax revenue bonds: Series 2000-A Series 2001-A Series 2001-A Series 2001-A Series 2002 Series 2005 Series 2009 'otal sales tax revenue bonds: Series 2007	1,425,000 6,632,451 107,703,622 355,000 8,795,000 7,020,000 4,125,000 6,505,000 27,620,000 14,540,000		(235,000) (45,000) (299,522) (8,426,081) (355,000) (6,260,000) (6,260,000) (6,260,000) (50,000) (50,000)	1,380,000 6,332,929 101,222,541 155,000 2,535,000 760,000 3,975,000 6,455,000 13,390,000 27,270,000	245,(45,(310,1 8,615,(355,(250,(155,(55,(970,(1,485,(
Series 2008A otal certificate of obligation bonds ales tax revenue bonds: Series 2000 Series 2001-A Series 2001-A Series 2001-A Series 2005 Series 2005 Series 2005 Series 2005 Series 2009 otal sales tax revenue bonds ales tax venue revenue bonds: Series 2007	1,425,000 6,632,451 107,703,622 355,000 8,795,000 7,020,000 4,125,000 6,505,000 - 27,620,000 14,540,000 3,000,000		(235,000) (45,000) (299,522) (8,426,081) (355,000) (6,260,000) (6,260,000) (150,000) (150,000) (13,740,000)	1,380,000 6,332,929 101,222,541 155,000 2,535,000 6,455,000 13,390,000 27,270,000 12,355,000 3,000,000	245,(45,(310,1 8,615,(155,(355,(355,(250,() 155,(55,(970,(1,485,(180,(
Series 2008A total certificate of obligation bonds ales tax revenue bonds: Series 2000 Series 2000-A Series 2001-A Series 2001-A Series 2005 Series 2005 Series 2005 Series 2005 sales tax revenue bonds ales tax venue revenue bonds: Series 2007 Series 2007	1,425,000 6,632,451 107,703,622 355,000 820,000 8,795,000 7,020,000 4,125,000 6,505,000 27,620,000 14,540,000 3,000,000 5,000,000		(235,000) (45,000) (299,522) (8,426,081) (355,000) (6,260,000) (6,260,000) (150,000) (13,740,000) (13,740,000) (2,185,000) -	1,380,000 6,332,929 101,222,541 155,000 2,535,000 6,455,000 13,390,000 27,270,000 12,355,000 3,000,000 5,000,000	245,(45,(310,) 8,615,(155,(355,(250,(155,(55,(970,(1,485,(180,() 635,(
Series 2008A otal certificate of obligation bonds ales tax revenue bonds: Series 2000 Series 2001-A Series 2001-A Series 2001-A Series 2005 Series 2005 Series 2005 Series 2005 Series 2009 otal sales tax revenue bonds ales tax venue revenue bonds: Series 2007	1,425,000 6,632,451 107,703,622 355,000 8,795,000 7,020,000 4,125,000 6,505,000 - 27,620,000 14,540,000 3,000,000		(235,000) (45,000) (299,522) (8,426,081) (355,000) (6,260,000) (6,260,000) (150,000) (150,000) (13,740,000)	1,380,000 6,332,929 101,222,541 155,000 2,535,000 6,455,000 13,390,000 27,270,000 12,355,000 3,000,000	245, 45, 310, 155, 355, 250, 155, 55, 970, 1,485, 180, 635,
Series 2008A otal certificate of obligation bonds ales tax revenue bonds: Series 2000 Series 2001-A Series 2001-A Series 2001-A Series 2002 Series 2005 Series 2005 Series 2005 Series 2005 Series 2007 Series 2008 Series 2007 Series 2008 Series 2008	1,425,000 6,632,451 107,703,622 355,000 8,795,000 7,020,000 4,125,000 6,505,000 27,620,000 14,540,000 3,000,000 16,850,000 54,800,000		(235,000) (45,000) (299,522) (8,426,081) (355,000) (655,000) (6,260,000) (150,000) (150,000) (13,740,000) (2,185,000) (4,965,000) (7,130,000)	1,380,000 6,332,929 101,222,541 155,000 2,535,000 6,455,000 13,390,000 27,270,000 12,355,000 3,000,000 11,885,000 47,670,000	245, 45, 310, 8,615, 155, 355, 250, 155, 55, 970, 1,485, 180, 635, 295, 1,445,
Series 2008A otal certificate of obligation bonds ales tax revenue bonds: Series 2000 Series 2001-A Series 2001-A Series 2001-A Series 2002 Series 2005 Series 2005 Series 2005 Series 2005 Series 2007 Series 2008 Series 2008	1,425,000 6,632,451 107,703,622 355,000 8,795,000 7,020,000 4,125,000 6,505,000 27,620,000 14,540,000 3,000,000 5,000,000 16,850,000		(235,000) (45,000) (299,522) (8,426,081) (355,000) (6,260,000) (6,260,000) (150,000) (13,740,000) (13,740,000) (2,185,000) (4,965,000)	1,380,000 6,332,929 101,222,541 155,000 2,535,000 3,975,000 6,455,000 13,390,000 27,270,000 12,355,000 3,000,000 5,000,000 11,885,000	245, 45, 310, 8,615, 155, 355, 250, 155, 55, 970, 1,485, 180, 635, 295, 1,445, 1,445, 1,445, 1,445, 1,445, 1,55, 1,45, 1,45, 1,45, 1,45, 1,4
Series 2008A total certificate of obligation bonds ales tax revenue bonds: Series 2000 Series 2000-A Series 2001-A Series 2001-A Series 2001-A Series 2002 Series 2005 Series 2005 Series 2005 Series 2007 Series 2008 Series 200	1,425,000 6,632,451 107,703,622 355,000 8,795,000 7,020,000 4,125,000 6,505,000 27,620,000 14,540,000 3,000,000 16,850,000 94,190,000 351,344		(235,000) (45,000) (299,522) (8,426,081) (355,000) (655,000) (6,260,000) (50,000) (150,000) (13,740,000) (13,740,000) (13,740,000) (14,280,000) (14,280,000) (57,530)	1,380,000 6,332,929 101,222,541 155,000 2,535,000 6,455,000 13,390,000 27,270,000 12,355,000 3,000,000 11,885,000 47,670,000 47,670,000 79,910,000	245, 45, 310, 8,615, 155, 355, 250, 155, 55, 970, 1,485, 180, 635, 295, 1,445, 1,445, 1,445, 1,445, 1,445, 1,55, 1,45, 1,45, 1,45, 1,45, 1,4
Series 2008A total certificate of obligation bonds ales tax revenue bonds: Series 2000 Series 2000-A Series 2001-A Series 2001-A Series 2002 Series 2005 Series 2005 Series 2009 total sales tax revenue bonds: ales tax venue revenue bonds: Series 2007 Series 2007 Series 2007 Series 2007 Series 2007 Series 2007 Series 2007 Series 2008 Series 2008 S	1,425,000 6,632,451 107,703,622 355,000 820,000 8,795,000 7,020,000 4,125,000 6,505,000 27,620,000 14,540,000 3,000,000 5,000,000 16,850,000 54,800,000 94,190,000 351,344 (119,197)		(235,000) (45,000) (299,522) (8,426,081) (355,000) (6,65,000) (6,260,000) (150,000) (150,000) (13,740,000) (13,740,000) (2,185,000) (7,130,000) (14,280,000) (37,530) (37,530)	1,380,000 6,332,929 101,222,541 155,000 2,535,000 6,455,000 13,390,000 27,270,000 12,355,000 3,000,000 11,885,000 47,670,000 79,910,000 79,910,000	245, 45, 310, 8,615, 155, 355, 250, 155, 55, 970, 1,485, 180, (635, 295, 1,445, 4,040,
Series 2008A otal certificate of obligation bonds ales tax revenue bonds: Series 2000 Series 2000-A Series 2001-A Series 2001-A Series 2002 Series 2005 Series 2009 otal sales tax revenue bonds ales tax venue revenue bonds: Series 2007 Series 2008 Series 2008 Seri	1,425,000 6,632,451 107,703,622 355,000 8,795,000 7,020,000 4,125,000 6,505,000 27,620,000 14,540,000 3,000,000 14,540,000 3,000,000 14,540,000 3,000,000 5,000,000 5,000,000 5,4800,000 94,190,000 351,344 (119,197) 12,455,737	- - - - - - - - - - - - - - - - - - -	(235,000) (45,000) (299,522) (8,426,081) (355,000) (655,000) (6,260,000) (50,000) (150,000) (13,740,000) (13,740,000) (13,740,000) (14,280,000) (14,280,000) (57,530)	1,380,000 6,332,929 101,222,541 155,000 2,535,000 760,000 3,975,000 6,455,000 13,390,000 27,270,000 12,355,000 3,000,000 11,885,000 47,670,000 47,670,000 79,910,000 330,754 (582,035) 12,882,553	245, 45, 310, 8,615, 155, 355, 250, 155, 55, 970, 1,485, 180, (635, 295, 1,445, 4,040,
Series 2008A total certificate of obligation bonds ales tax revenue bonds: Series 2000 Series 2000-A Series 2001-A Series 2001-A Series 2002 Series 2005 Series 2005 Series 2005 Series 2005 Series 2007 Series 2008 Series 2008	1,425,000 6,632,451 107,703,622 355,000 8,795,000 7,020,000 4,125,000 6,505,000 27,620,000 14,540,000 3,000,000 16,850,000 94,190,000 351,344 (119,197) 12,455,737 544,453		(235,000) (45,000) (299,522) (8,426,081) (355,000) (6,260,000) (6,260,000) (6,260,000) (150,000) (150,000) (13,740,000) (13,740,000) (2,185,000) (7,130,000) (14,280,000) (14,280,000) (57,530) 133,309 (4,816,655)	1,380,000 6,332,929 101,222,541 155,000 2,535,000 6,455,000 3,975,000 6,455,000 13,390,000 27,270,000 12,355,000 3,000,000 11,885,000 47,670,000 47,670,000 47,670,000 47,670,000 330,754 (582,035) 12,828,553 1,814,706	245, 45, 310, 155, 355, 250, 155, 55, 970, 1,485, 1,485, 1,445, 4,040, 4,884,
Series 2008A otal certificate of obligation bonds ales tax revenue bonds: Series 2000-A Series 2001-A Series 2001-A Series 2001-A Series 2002 Series 2005 Series 2005 Series 2009 otal sales tax revenue bonds: ales tax venue revenue bonds: Series 2007 Series 2008 Series 2008 S	1,425,000 6,632,451 107,703,622 355,000 8,795,000 7,020,000 4,125,000 6,505,000 27,620,000 14,540,000 3,000,000 14,540,000 3,000,000 14,540,000 3,000,000 5,000,000 5,000,000 5,4800,000 94,190,000 351,344 (119,197) 12,455,737	- - - - - - - - - - - - - - - - - - -	(235,000) (45,000) (299,522) (8,426,081) (355,000) (6,65,000) (6,260,000) (150,000) (150,000) (13,740,000) (13,740,000) (2,185,000) (7,130,000) (14,280,000) (37,530) (37,530)	1,380,000 6,332,929 101,222,541 155,000 2,535,000 760,000 3,975,000 6,455,000 13,390,000 27,270,000 12,355,000 3,000,000 11,885,000 47,670,000 47,670,000 79,910,000 330,754 (582,035) 12,882,553	245, 45, 310, 8,615, 155, 355, 250, 155, 55, 970, 1,485, 180,

The aggregate debt service payments through final year of maturity for the City's governmental general obligation bonds, certificates of obligation bonds, and sale tax revenue bonds are as follows:

Fiscal	 (General	Obligation Bon	ds		Certificates of Obligation Bonds						 TIF Certificates of Obligation Bonds						
Year	 Principal		Interest		Total		Principal		Interest		Total	 Principal		Interest		Total		
2011	\$ 6,113,861	\$	3,834,709	\$	9,948,570	\$	2,655,889	\$	2,138,117	\$	4,794,006	\$ 5,534,000	\$	3,161,859	\$	8,695,859		
2012	6,247,942		3,584,529		9,832,471		2,759,218		2,028,216		4,787,434	2,994,000		2,905,666		5,899,666		
2013	6,402,175		3,328,502		9,730,677		2,690,878		1,915,993		4,606,871	3,134,000		2,689,958		5,823,958		
2014	6,515,848		3,065,064		9,580,912		2,524,207		1,804,900		4,329,107	3,294,000		2,458,813		5,752,813		
2015	6,703,800		2,797,976		9,501,776		2,412,537		1,700,860		4,113,397	3,464,000		2,211,559		5,675,559		
2016	6,771,752		2,522,377		9,294,129		2,509,196		1,597,700		4,106,896	3,644,000		1,947,509		5,591,509		
2017	7,023,743		2,237,529		9,261,272		2,507,526		1,490,632		3,998,158	3,839,000		1,664,364		5,503,364		
2018	6,865,734		1,945,357		8,811,091		2,629,185		1,379,340		4,008,525	3,899,000		1,363,606		5,262,606		
2019	6,852,405		1,658,615		8,511,020		2,762,515		1,260,580		4,023,095	4,114,000		1,044,701		5,158,701		
2020	5,850,000		1,389,669		7,239,669		2,886,174		1,134,846		4,021,020	4,157,000		708,724		4,865,724		
2021	5,315,000		1,142,268		6,457,268		3,289,833		996,571		4,286,404	2,795,000		391,394		3,186,394		
2022	4,830,000		913,703		5,743,703		3,411,492		845,397		4,256,889	1,635,000		122,625		1,757,625		
2023	3,755,000		719,233		4,474,233		3,193,152		694,833		3,887,985	-		-		-		
2024	3,370,000		558,494		3,928,494		3,264,810		545,907		3,810,717	-		-		-		
2025	2,850,000		416,899		3,266,899		2,765,000		405,274		3,170,274	-		-		-		
2026	2,565,000		292,225		2,857,225		2,725,000		276,178		3,001,178	-		-		-		
2027	2,415,000		176,648		2,591,648		2,265,000		158,098		2,423,098	-		-		-		
2028	1,015,000		95,198		1,110,198		930,000		79,464		1,009,464	-		-		-		
2029	1,065,000		43,065		1,108,065		980,000		28,208		1,008,208	-		-		-		
2030	380,000		8,075		388,075		40,000		850		40,850	-		-		-		
	\$ 92,907,260	\$	30,730,135	\$	123,637,395	\$	49,201,612	\$	20,481,964	\$	69,683,576	\$ 42,503,000	\$	20,670,778	\$	63,173,778		

(1) Per this table (aggregate debt service payments):

Certificates of Obligation Bonds Parks/Cemetery Certificates of Obligation Bonds	\$ 49,201,612 9,517,929
	\$ 58,719,541
Per previous table (changes in governmental long-term debt):	
Certificates of Obligation Bonds	\$ 52,386,612
Parks and Recreation Certificates of Obligation Bonds	6,332,929
	\$ 58,719,541

	Parks/Cemet	tery C	ertificates of	Oblig	gation		Ven	ue Sa	les Tax Revenue	Bonds			Park V	enue S	ales Tax Revenu	e Bond	s	Total					
F	rincipal		Interest		Total		Principal		Interest		Total	F	Principal (1)		Interest		Total	_	Principal		Interest		Total
s	425,195	s	428.019	s	853,214	s	4.040.000	ŝ	2,850,201	\$	6.890.201	\$	970.000	s	1,092,554	\$	2,062,554	s	19,738,945	s	13,505,459	s	33.244.404
-	445,868	-	411.671	-	857,539	-	4,475,000	Ŧ	2,693,260	-	7,168,260	+	1,010,000	-	1,049,612	-	2,059,612	+	17.932.028	-	12,672,954	*	30,604,982
	462,214		393,780		855,994		4,950,000		2,502,155		7,452,155		1,235,000		1,004,216		2,239,216		18,874,267		11,834,604		30,708,871
	482,887		374,576		857,463		5,465,000		2,303,007		7,768,007		1,360,000		951,644		2,311,644		19,641,942		10,958,004		30,599,946
	503,561		354,189		857,750		6,020,000		2,085,315		8,105,315		1,425,000		894,948		2,319,948		20,528,898		10,044,847		30,573,745
	529,907		331,795		861,702		6,625,000		1,854,138		8,479,138		1,480,000		837,357		2,317,357		21,559,855		9,090,876		30,650,731
	550,580		307,390		857,970		7,250,000		1,586,651		8,836,651		1,550,000		778,976		2,328,976		22,720,849		8,065,542		30,786,391
	581,926		281,576		863,502		5,730,000		1,306,233		7,036,233		1,615,000		716,984		2,331,984		21,320,845		6,993,096		28,313,941
	602,599		254,461		857,060		6,350,000		1,122,165		7,472,165		1,680,000		652,218		2,332,218		22,361,519		5,992,740		28,354,259
	633,946		225,823		859,769		6,805,000		921,585		7,726,585		1,745,000		584,659		2,329,659		22,077,120		4,965,306		27,042,426
	665,292		195,506		860,798		7,465,000		701,698		8,166,698		1,830,000		509,995		2,339,995		21,360,125		3,937,432		25,297,557
	696,638		163,671		860,309		8,170,000		464,354		8,634,354		1,920,000		431,074		2,351,074		20,663,130		2,940,824		23,603,954
	722,985		130,025		853,010		6,565,000		204,533		6,769,533		2,005,000		351,518		2,356,518		16,241,137		2,100,142		18,341,279
	764,331		94,066		858,397		-		-		-		2,100,000		264,804		2,364,804		9,499,141		1,463,271		10,962,412
	315,000		67,383		382,383		-		-		-		2,195,000		174,203		2,369,203		8,125,000		1,063,759		9,188,759
	330,000		50,888		380,888		-		-		-		2,215,000		84,435		2,299,435		7,835,000		703,726		8,538,726
	340,000		33,637		373,637		-		-		-		935,000		19,685		954,685		5,955,000		388,068		6,343,068
	360,000		15,491		375,491		-		-		-		-		-				2,305,000		190,153		2,495,153
	105,000		3,080		108,080		-		-		-		-		-		-		2,150,000		74,353		2,224,353
	-		-		-		-		-		-		-		-		-		420,000		8,925		428,925
\$	9,517,929	\$	4,117,027	\$	13,634,956	\$	79,910,000	\$	20,595,295	\$	100,505,295	\$	27,270,000	\$	10,398,882	\$	37,668,882	\$	301,309,801	\$	106,994,081	\$	408,303,882

b) Business Type Activities long-Term Debt

Long-term debt in the business-type activities column of the government-wide financial statements consists of general obligation refunding bonds, water

and wastewater system revenue bonds, certificates of obligation bonds, a line of credit, accrued compensated absence, closure and post closure liability.

Debt is issued to fund improvements for the following activities: the water and wastewater system, the solid waste system, the golf courses and the airport.

The long-term debt for the business-type activities is summarized as follows:

	Interest Rate %	Year of Issue	Year of Maturity	Original Amount	Amount Outstanding
Water and wastewater					
Revenue bonds:					
Series 1998	4.3-5.0	1998	2019	3,575,000	\$ 2,090,000
Series 2002 Series 2002-A	4.5-5.0	2002	2022	4,100,000	2,915,000
	4.0-4.5	2002	2022	2,650,000	1,830,000
Series 2003 Series 2004	2.0-4.6 2.5-4.45	2003 2004	2023 2024	12,610,000 7,110,000	3,925,000 4,670,000
Series 2004 Series 2004-A	2.0-4.75	2004	2024	5,615,000	4,330,000
Series 2005	2.75-4.50	2004	2024	5,725,000	4,690,000
Series 2005-A	3.5-4.25	2005	2025	10,230,000	8,295,000
Series 2006	4.0-5.5	2005	2025	4,840,000	4,285,000
Series 2006-A	4.25-4.375	2006	2027	6,625,000	5,980,000
Series 2007	4.0-4.50	2007	2027	15,845,000	14,085,000
Series 2008	3.5-5.50	2009	2029	4,940,000	4,785,000
Series 2010	0.0-2.587	2010	2030	4,995,000	4,995,000
Total revenue bonds					66,875,000
Premiums/discounts, net					(3,043)
Compensated absences					213,702
Total water and wastewater long-term debt					67,085,659
Solid waste			NT/ *		
Closure and post closure liability	N/A	N/A	N/A	N/A	5,071,131
Compensated absences	N/A	N/A	N/A	N/A	77,297
Total solid waste long-term debt					5,148,428
Municipal airport					
General obligation bonds:	2.25.4.0	1000	2012	1 220 440	120.000
Series 1998B	3.25-4.9	1998	2012	1,238,648	120,000
Certificates of obligation bonds:	2.25.5.9	2004	2024	2 120 000	1 005 000
Series 2004A Compensated absences	2.25-5.0 N/A	2004 N/A	2024 N/A	2,120,000 N/A	1,905,000 26,673
Total municipal airport long-term debt					2,051,673
Municipal golf					
General obligation bonds:					
Series 2002	4.5-5.0	2002	2022	835,000	835,000
Series 2004A	2.0-4.75	2004	2024	3,510,000	2,790,000
Series 2007	4.0-4.50	2007	2019	1,482,000	1,482,000
Total general obligation bonds					5,107,000
Certificate of obligation bonds:					
Series 1998B	3.6-5.0	1998	2019	2,600,000	-
Series 2004	2.50-4.45	2004	2024	717,000	552,457
Series 2004B	2.0-4.75	2004	2024	1,215,000	940,000
Series 2006	4.0-5.50	2006	2026	153,750	140,000
Total certificate of obligation bonds					1,632,457
Premiums/discounts, net	N/A	N/A	N/A	N/A	6,019
Compensated absences	N/A	N/A	N/A	N/A	38,174
Total municipal golf long-term debt					6,783,650
Allocation from internal service funds					
Compensated absences Storm Water					35,356
Storm Water Compensated absences					14,463
Total business-type activities' long-term debt					\$ 81,083,873

(Does not include unamortized premiums, discounts, or deferred loss on refunding)

The changes in long-term debt for business type activities is summarized as follows:

	Balance October 1, 2009	Borrowings or Increase	Payments or Decrease	Balance September 30, 2010	Due Within One Year
Water and wastewater					
Revenue bonds:					
Series 1998	\$ 2,270,000	\$ -	\$ (180,000)	\$ 2,090,000	\$ 190,000
Series 2002	3,090,000	-	(175,000)	2,915,000	185,000
Series 2002-A	1,940,000	-	(110,000)	1,830,000	120,000
Series 2003	4,975,000	-	(1,050,000)	3,925,000	765,000
Series 2004	5,110,000	-	(440,000)	4,670,000	455,000
Series 2004-A	4,555,000	-	(225,000)	4,330,000	235,000
Series 2005	4,910,000	-	(220,000)	4,690,000	230,000
Series 2005-A	8,700,000	-	(405,000)	8,295,000	415,000
Series 2006	4,455,000	-	(170,000)	4,285,000	180,000
Series 2006-A	6,205,000	-	(225,000)	5,980,000	235,000
Series 2007	14,650,000	-	(565,000)	14,085,000	585,000
Series 2008	4,940,000	-	(155,000)	4,785,000	160,000
Series 2010	-	4,995,000	-	4,995,000	185,000
Total revenue bonds Premiums/discount, net	65,800,000	4,995,000	(3,920,000)	66,875,000	3,940,000
	(1,795) 216,650	256,141	(1,248) (259,089)	(3,043) 213,702	213,702
Compensated absences					
Total water and wastewater long-term debt	66,014,855	5,251,141	(4,180,337)	67,085,659	4,153,702
Solid waste					
Closure and post closure liability	4,798,404	272,727	-	5,071,131	-
Compensated absences	65,649	96,104	(84,456)	77,297	77,297
Total solid waste long-term debt	4,864,053	368,831	(84,456)	5,148,428	77,297
Municipal airport					
General obligation bonds:					
Series 1998-B	170,000	-	(50,000)	120,000	55,000
Certificates of Obligation					
Series 2004A	1,955,000	-	(50,000)	1,905,000	50,000
Compensated absences	31,049	14,807	(19,183)	26,673	17,117
Total municipal airport long-term debt	2,156,049	14,807	(119,183)	2,051,673	122,117
Municipal golf					
General obligation bonds:					
Series 2002	835,000	-	-	835,000	-
Series 2004A	2,920,000	-	(130,000)	2,790,000	130,000
Series 2007	1,482,000	-	-	1,482,000	105,399
Total general obligation bonds	5,237,000	-	(130,000)	5,107,000	235,399
Certificate of obligation bonds: Series 1998-A	125,000		(125,000)		
Series 2004	581,378	-	(125,000) (28,921)	552,457	29,917
Series 2004 Series 2004B	990,000	-	(50,000)	940,000	50,000
Series 2004B Series 2006	145,000	-	(5,000)	140,000	5,000
Total certificate of obligation bonds	1,841,378	-	(208,921)	1,632,457	84,917
Premiums/discount, net	6,373	-	(354)	6,019	- 29.174
Compensated absences	50,129	50,758	(62,713)	38,174	38,174
Total municipal golf long-term debt	7,134,880	50,758	(401,988)	6,783,650	358,490
Storm water			(21.55.7		
Compensated absences	12,615	23,084	(21,236)	14,463	14,463
Total business-type activities' long-term debt	\$ 80,182,452	\$ 5,708,621	\$ (4.807,200)	\$ 81.083.873	\$ 4,726,069

(Does not include unamortized premiums, discounts, or deferred loss on refunding)

(i) Water and Wastewater System Debt

In July 2010 the City issued \$4,995,000 in Water Wastewater System Revenue Bonds, Series 2010. The proceeds of the bonds were used to provide \$4,995,000 of capital funds, and to pay the cost of issuance.

Water and wastewater system long-term debt consists of general obligation refunding bonds, and revenue bonds, which are all being repaid with water and wastewater system revenues.

Although not required by state laws, City Council in the past has chosen to have the electorate vote to authorize revenue bond issuance. During the fiscal year ended September 30, 2005, the City issued the remaining authorized water and wastewater system revenue bonds. At this time the city plans to issue non- voted authorized revenue bonds in the future.

The following covenants are included in each of the various water and wastewater system revenue bond indenture ordinances:

- Net revenues (defined as gross revenues less expenses of operation and maintenance) are pledged for the payment of bond principal and interest.
- Additional water and wastewater system revenue bonds cannot be issued unless the "net earnings" (defined as gross revenues after deducting the expenses of operation and maintenance, excluding depreciation and certain other items specified in the ordinances) of the system for 12 consecutive months out of the 15 months prior to the date of such bonds is equal to at least 1.25 times the average annual requirements for the payment of principal and interest on the then outstanding bonds and any additional bonds then proposed to be issued.
- All revenues derived from the operations must be kept separate from other funds of the City.
- The amount required to meet interest and principal payments falling due on or before the next maturity dates of the bonds is to be paid into the water and wastewater system interest and redemption account during each year.

At September 30, 2010, the City was in compliance with these covenants.

Debt service to maturity on the City's outstanding water and wastewater system bond debt is summarized as follows:

Water and Wastewater System Revenue Bonds:

Fiscal Year	Principal	 Interest	,	Total
2011	\$ 3,940,000	\$ 2,662,858	\$	6,602,858
2012	3,860,000	2,522,211		6,382,211
2013	4,010,000	2,373,164		6,383,164
2014	3,850,000	2,223,847		6,073,847
2015	3,920,000	2,073,650		5,993,650
2016	3,720,000	1,923,099		5,643,099
2017	3,870,000	1,769,899		5,639,899
2018	4,050,000	1,606,724		5,656,724
2019	4,230,000	1,433,866		5,663,866
2020	4,130,000	1,258,276		5,388,276
2021	4,315,000	1,079,405		5,394,405
2022	4,510,000	889,719		5,399,719
2023	4,180,000	701,901		4,881,901
2024	4,130,000	522,234		4,652,234
2025	3,590,000	355,160		3,945,160
2026	2,575,000	221,466		2,796,466
2027	2,290,000	115,580		2,405,580
2028	675,000	51,795		726,795
2029	705,000	23,134		728,134
2030	325,000	4,204		329,204
Total	\$ 66,875,000	\$ 23,812,192	\$	90,687,192

According to the terms of the ordinance which authorized the sale of Water and Wastewater Revenue Bonds, the Water and Wastewater system will produce net revenues each year in an amount reasonably estimated to be not less than 1.25 times the average annual principal and interest requirements of the outstanding bonds. At September 30, 2010, compliance with this requirement can be demonstrated as follows:

Revenue (1)	\$	47,944,122
Operating expense (excluding depreciation):		
Water purchased		10,209,116
Sewage disposal contract		9,576,287
Other	_	16,255,046
Total expense (2)		36,040,449
Available for debt service	\$	11,903,673
Average annual principal and interest requirements, all water		
and wastewater revenue bonds at September 30, 2010	\$	4,534,360
Coverage of average annual requirements based on		
September 30, 2010 revenue available for debt service		2.63

(1) Includes operating revenues plus investment income and impact fees(2) Excludes depreciation expense.

(ii) Municipal Golf Course Long-Term Debt

Municipal Golf Course long-term debt consists of general obligation refunding bonds issued in 2004 and 2007, certificates of obligation bonds issued in 1993, 1998, 2004, 2006 and 2007 used to finance the construction of the Tangle Ridge Golf Course, improvements to other municipal golf courses and accrued compensated absences. The long-term debt are currently being repaid from the Debt Service Fund.

Debt service to maturity of outstanding bonds are summarized as follows:

Fiscal Year	 Principal		Interest	Total		
2011	\$ 235,399	\$	217,493	\$	452,892	
2012	257,058		209,568		466,626	
2013	267,825		200,702		468,527	
2014	314,152		190,586		504,738	
2015	331,200		179,356		510,556	
2016	343,248		167,481		510,729	
2017	356,257		154,976		511,233	
2018	374,266		141,622		515,888	
2019	397,595		118,426		516,021	
2020	405,000		93,044		498,044	
2021	425,000		74,369		499,369	
2022	445,000		54,794		499,794	
2023	465,000		34,028		499,028	
2024	490,000		11,637		501,637	
Total	\$ 5,107,000	\$	1,848,082	\$	6,955,082	

General Obligation Bonds:

Certificate of Obligation Bonds:

Fiscal Year	I	Principal		Interest	Total		
2011	\$	84,916	\$	68,017	\$	152,933	
2012		90,914		64,844		155,758	
2013		92,908		61,198		154,106	
2014		93,905		57,387		151,292	
2015		99,904		53,473		153,377	
2016		106,897		49,187		156,084	
2017		112,894		44,479		157,373	
2018		114,889		39,592		154,481	
2019		120,886		34,520		155,406	
2020		127,880		29,136		157,016	
2021		129,875		23,515		153,390	
2022		136,869		17,646		154,515	
2023		143,864		11,360		155,224	
2024		150,858		4,613		155,471	
2025		10,000		900		10,900	
2026		15,000		338		15,338	
Total	\$	1,632,459	\$	560,205	\$	2,192,664	

(iii) Municipal Airport Long-Term Debt

Municipal Airport Fund long-term debt consists 1998 general obligation refunding bonds, 2004 Certificates of Obligations and accrued compensated absences. The long-term debt is being repaid solely from airport revenues.

Debt service to maturity on outstanding bonds is summarized as follows:

General Obligation Bonds:

Fiscal Year	I	Principal	I	nterest	Total		
2011 2012	\$	55,000 65,000	\$	5,825 3,185	\$	60,825 68,185	
Total	\$	120,000	\$	9,010	\$	129,010	

Certificate of Obligation Bonds:

Fiscal Year	Principal	Interest		Total
2011	\$ 50,000	\$	88,248	\$ 138,248
2012	45,000		86,291	131,291
2013	115,000		83,035	198,035
2014	120,000		78,260	198,260
2015	125,000		72,972	197,972
2016	130,000		67,072	197,072
2017	140,000		60,660	200,660
2018	145,000		53,891	198,891
2019	150,000		46,979	196,979
2020	160,000		39,710	199,710
2021	170,000		31,830	201,830
2022	175,000		23,375	198,375
2023	185,000		14,375	199,375
2024	195,000		4,875	199,875
Total	\$ 1,905,000	\$	751,573	\$ 2,656,573

(c) Grand Prairie Housing Finance Corporation Long-Term Debt

The HFC has a general obligation note payable to a bank which was used to construct the Cotton Creek and Willow Tree Learning Center. The note bears a rate of 7% and is payable in equal monthly installments of \$19,380 through July 1, 2027.

In December, 2003, the HFC issued Independent Senior Living Center Revenue Bonds for \$13,890,000 to finance the construction and operations of its planned Senior Living Center facility. The bonds bear interest rates from 7.5% to 7.75% and are payable semi-annually with interest only through July 1, 2008. The bonds are non-recourse liabilities collateralized solely by the land and construction in progress, less the accrued interest.

A summary of long-term debt activity during the fiscal year ended December 31, 2009 follows:

	Beginning Balance	A	dditions	Ľ	Deletions	Ad	justments	Ending Balance
Note payable	\$ 2,410,402	\$	-	\$	(64,131)	\$	(2,000)	\$ 2,344,271
Line of Credit	-		153,306		-		-	153,306
Revenue bonds	13,810,000		-		-		-	13,810,000
Developer loan	1,004,144		41,760		-		-	 1,045,904
Total	\$ 17,224,546	\$	195,066	\$	(64,131)	\$	(2,000)	\$ 17,353,481

Future maturities of the debt are as follows:

Fiscal Year Ending	 Note Payable				Revenue Bonds				
December 31	 Principal Interest				Principal		Interest		
2010	\$ 70,680	\$	161,879	\$	-	\$	-		
2011	75,791		156,769		215,000		1,011,788		
2012	80,824		151,736		230,000		995,288		
2013	87,133		145,427		245,000		977,850		
2014	93,431		139,129		265,000		959,100		
2015-2019	578,778		584,022		1,665,000		4,457,853		
2020-2024	820,491		342,309		2,425,000		3,697,806		
2025-2029	537,143		63,542		3,560,000		2,574,744		
2030-2034	 -		-		4,575,000		930,969		
Total	\$ 2,344,271	\$	1,744,813	\$	13,180,000	\$	15,605,398		

The above schedule does not agree with the financial statements as it does not include the \$630,000 in principal forgiven as discussed in the following subsequent event.

Subsequent event to HFC:

In July of 2010, the Organization successfully completed a reissuance of the 2003 Independent Senior Living Center Revenue Bonds curing the default that existed related to the bonds. The effect of the reissuance is that a gain will be recognized in the financial statements in 2010 of approximately \$2,080,000 related to forgiven principal and interest.

Conduit Debt - Mortgage Revenue Bonds

The HFC issues Single Family and Multi-Family Mortgage Revenue Bonds. The proceeds of the bonds are placed in trust to be used for the origination of qualifying single- or multi-family mortgages or to refund, at any time, bonds previously issued by HFC. The bonds are to be paid only from the funds placed in trust, and these funds can be used only for purposes specified in the bond indenture. HFC is liable to the bondholders only to the extent of the related revenues and assets pledged under the indenture. Therefore, these transactions are accounted for as conduit debt, and the principal amount of the bonds outstanding and assets held by the trustee are not reflected on the face of the financial statements.

At December 31, 2009, outstanding conduit debt was as follows:

Bond Series	Original Issue Amount	Outstanding Amount
2001 Single-Family Mortgage Revenue Bonds 2003 Senior Living Center	\$ 14,160,000 13,810,000	\$ 1,861,222 13,810,000
2004B Single-Family Mortgage Revenue & Refunding Bonds	7,500,000	3,851,557
	Total	\$ 19,522,779

3) Closure and Post Closure Liability

State and federal laws and regulations require the City to place a final cover on its landfill site when it stops accepting waste and to perform certain maintenance and monitoring functions at the site for 30 years after closure. Although closure and post closure care costs will be paid only near or after the date that the landfills stop accepting waste, the City reports a portion of these closure and post closure care costs as an operating expense in each period based on landfill capacity used as of each balance sheet date. The City follows the provisions of GASB Statement No. 18 Accounting for Municipal Solid Waste Landfill Closure and Post closure Care Costs. Accordingly, the City has recorded a closure and post closure care liability of \$5,071,131 in the Solid Waste Fund. The total liability represents the cumulative amount reported to date based on the use of 34.69% of the estimated capacity of the landfill.

The City will recognize the remaining estimated cost of closure and post closure care of \$9,693,166 as the remaining estimated capacity is filled. The City expects to close the landfill in year 2064. Actual cost may be higher or lower due to inflation, changes in technology or changes in regulations.

c. Fund Equity and Net Assets

1) <u>Reserved Fund Balance</u>

Reservations of fund equity show amounts that are not available for expenditure or are legally restricted for specific uses. The purpose for each reserve is indicated by the account title on the face of the balance sheet for the governmental fund financial statements.

2) <u>Designated Fund Balance</u>

Designations of fund equity are used to show the amounts within unreserved fund balance for governmental funds which are intended to be used for specific purposes and reflect tentative managerial plans, but are not legally restricted.

3) Net Assets: Invested in Capital Assets, Net of Related Debt

This component of net assets is reported in the proprietary fund financial statements and in the government-wide financial statements and represents the difference between capital assets less both the accumulated depreciation and the outstanding balance of debt, excluding unspent proceeds, that is directly attributable to the acquisition, construction or improvement of these capital assets.

4) Net Assets: Restricted for Debt Service

This component of net assets is reported in the proprietary fund financial statements and in the government-wide financial statements and represents the difference between assets and liabilities of the debt service funds that consists of assets with constraints placed on their use by the bond covenants.

5) Net Assets: Unrestricted

This component of net assets is reported in the proprietary fund financial statements and in the government-wide financial statements and represents the difference between assets and liabilities that is not reported in Net Assets Invested in Capital Assets, Net of Related Debt or Net Assets restricted for specific purposes.

d. Interfund Transactions

The composition of interfund balances as of September 30, 2010, is as follows:

1) Interfund Receivables/Payables

Outstanding balances between funds result mainly from the time lag between the dates that (1) interfund goods and services are provided or reimbursable expenditures occur, (2) transactions are recorded in the accounting system, and (3) payments between funds are made.

	Due from Other Funds			0	Due to ther Funds
General Fund	\$	1,000,000.00	:	\$	-
Other Special Revenue Funds		-			1,000,000.00
	\$	1,000,000.00		\$	1,000,000.00

The General Fund receivable represents cash provided to Other Special Revenue Funds for temporary funding of reimbursement – basis grants.

2) Interfund Transfers

The following is a summary of interfund transfers which were made for normal operations of the city:

_	Transfers In											
		General Fund	(Crime Tax	2	Section 8	In	Street		Debt Service	orm Water Utility	Nonmajor Governmental Funds
Transfers out:												
General Fund	\$	-	\$	-	\$	-	\$	-	\$	-	\$ -	\$ 12,529,436
Crime Tax		-		-		-		-		-	-	-
Section 8		-		-		-		-		50,000	-	386,477
Street Improvements		-		-		-		-		-	-	228,760
Debt Service		-		-		-		-		-	-	-
Nonmajor												
Governmental Funds		1,652,799		2,188,061		494,639		8,537,802		197,240	31,416	30,159,791
Internal Service Funds		-		-		-		-		-	-	-
Water/wastewater		-		-		-		-		-	-	1,322,885
Solid Waste		-		-		-		-		-	-	377,059
Nonmajor												
Enterprise Funds		-		-		-		-		-	 -	1,900,000
Total	\$	1,652,799	\$	2,188,061	\$	494,639	\$	8,537,802	\$	247,240	\$ 31,416	\$ 46,904,408

-	Transfers In								
	Water Munic Wastewater Go		Internal Service Funds	Solid Waste	Municipal Airport	Total			
Transfers out:									
General Fund	\$ -	\$ -	\$ -	\$ -	\$ -	\$ 12,529,436			
Crime Tax	-	-	-	-	-	-			
Section 8	-	-	-	-	-	436,477			
Street Improvements	-	-	-	-	-	228,760			
Debt Service	-	636,406	-	-	-	636,406			
Nonmajor									
Governmental Funds	3,305,586	671,899	190,519	218,655	277,994	47,926,401			
Internal Service Funds	-	-	-	-	-	-			
Water/wastewater	14,596,611	-	-	-	-	15,919,496			
Solid Waste	-	-	-	1,834,023	-	2,211,082			
Nonmajor									
Enterprise Funds					1,450,571	3,350,571			
Total	\$ 17,902,197	\$ 1,308,305	\$ 190,519	\$ 2,052,678	\$ 1,728,565	\$ 83,238,629			

Transfers are used to (1) move revenues from the fund with collection authorization to the debt service fund as debt service principal and interest payments become due, (2) move restricted amounts from borrowings to the debt service fund to establish mandatory reserve accounts, (3) move unrestricted revenues to finance various programs that the government must account for in other funds in accordance with budgetary authorizations, including amounts provided as subsidies or matching funds for various grant programs, and (4) move capital assets from one fund to another.

3) Cost Reimbursements

The cost of the City's central general and administrative services is allocated to the designated special revenue and enterprise funds. These costs are reported as interfund services provided and used rather than interfund transactions, and are treated as revenue in the General Fund and expense in the other funds. Interfund services provided and used are "arms-length" transactions between departments or funds that would be treated as revenues, expenditures or expenses if they were with an external organization. The distinguishing aspect of interfund services provided and used are that each department or fund both gives and receives consideration.

Total reimbursement for "indirect cost" to the General Fund is considered general and administrative revenue. Amounts from other funds are included in general and administrative expenses. Significant cost reimbursements made during the year were as follows:

Fund	Amount			
Water and Wastewater Funds	\$	2,935,709		
Solid Waste Funds		310,301		
Section 8 Housing Grant Fund		172,103		
Storm Water Funds		69,820		
Other Nonmajor Governmental Funds		186,454		
Total to General Fund	\$	3,674,387		

4) Franchise Fees

The City's enterprises which use the public right-of-way funds pay franchise fees to the General Fund as if they were organizations separate from the City. These fees are not taxes, but are compensation to the City for the use of the City's water lines, sewer lines, etc. These payments, 4% of gross revenues, are reported as interfund services provided and used rather than interfund transactions, and are treated as revenue (reported as franchise fees) in the General Fund and expense in the enterprise funds. Such fees paid during the year were:

Fund	 Amount			
Water and Wastewater Funds	\$ 1,770,765			
Solid Waste Funds	301,868			
Storm Water Funds	 187,424			
Total	\$ 2,260,057			

5) Payments in Lieu of Property Taxes

Two of the City's enterprise funds, the Water and Wastewater Fund and Solid Waste Fund, make payments in lieu of property taxes to the Street Maintenance Fund, which is included in "Other Governmental Funds", to provide funding for street repairs. The payments are calculated by applying the City's property tax rate to the net book value of the enterprise funds' fixed assets. Since the calculation methodology is not the same as that applied to similar activities in the private sector in several respects, the payments are recorded as transfers out rather than as an operating expense. Payments made during the year were as follows:

Fund	Amount	
Water and Wastewater Funds	\$	1,161,400
Solid Waste Funds		77,059
Total	\$	1,238,459

e. Leases

On September 15, 1995, the Sports Corporation and LSJC entered into a lease agreement. On October 23, 2002, Lone Star, LSJC, and MEC Lone Star, L.P. ("MEC") entered into an asset purchase agreement whereby MEC agreed to purchase substantially all of the racing assets of Lone Star and LSJC. The Master Agreement between the Sports Corporation, Lone Star, and LSJC was terminated. Lone Star and LSJC assigned to MEC all of their rights and obligations under the lease and certain ancillary agreements with the Sports Corporation. The agreement states that upon completion of the project, MEC will lease the facility for a period of 30 years. The lease became effective April 1997 and meets the requirements for accounting as a direct financing lease. The future base rent payments under the lease are as follows:

Year	Amount	
2011	\$	1,452,000
2012		1,560,900
2013		1,597,200
2014		1,597,200
2015		1,597,200
Thereafter		21,152,784
		28,957,284
Less interest		13,366,514
Net present value	\$	15,590,770

Additional contingent rentals are due monthly based upon 1% of gross revenues from the operation of the track for each month plus an amount equal to the cumulative net retainage from the live races and the simulcast races multiplied by the following percentage:

Cumulative Net Retainages	Percentage
\$0 to less than \$20 million	1%
\$20 million to less than \$40 million	3%
\$40 million to less than \$60 million	5%
\$60 million or more	7%

The lease has been accounted for as a capital lease. However, only the base rent payments are determinable and are included in the lease payments receivable at the net present value of future rent payments. The remaining portion of the Facility is recorded as estimated unguaranteed residual value of the lease. Its fair value is estimated to be approximately equal to the differences between the original cost plus capitalized improvements of the Facility, net of what accumulated depreciation would be, and the fixed lease payments receivable. Therefore, this amount is being amortized over the life of the lease (30 years). Amortization for the year ended September 30, 2010 was \$3,395,444. Additional contingent rentals are recorded as revenue when received. During the year ended September 30, 2010, the Corporation incurred additional costs for improvements to the leased facilities of \$31,244 and received contribution revenue of \$31,244, for a total addition to the cost of the facility of \$62,488. This amount increased the unguaranteed residual value of the lease.

Management believes that there have not been events which impaired the residual value of the lease.

The capital lease is being amortized using the interest method over the 30-year life of the lease. The Corporation has recorded lease rental and interest for the year ended September 30, 2010 as follows:

	2010	
Nominal interest on the lease	\$	1,454,400
Amortization of the lease		(211,635)
Net interest		1,242,765
Contingent rentals received (includes rent for simulcast		
facility prior to completion of project)		252,254
Total lease rental and interest	\$	1,495,019

4. CONTRACTS, COMMITMENTS AND CONTINGENT LIABILITIES

a. Federal Grants

The City participates in a number of state and federally assisted grant programs. These programs are subject to program compliance audits by the grantors or their representatives.

Any liability for reimbursement which may arise as the result of these audits is not believed to be material.

b. Litigation

The City and Sports Corporation are contingently liable in respect of lawsuits and claims in the ordinary course of operations which, in the opinion of management, will not have material adverse effect on the combined financial statements.

c. Water Intake Facility Contract

The City entered into a contract with the Trinity River Authority ("TRA") whereby TRA agreed to sell revenue bonds, and, to construct and operate water treatment, transmission and storage facilities necessary to supply treated water to several area cities. The City has also agreed contractually to pay TRA annually an amount sufficient to pay it's pro rata share of the operation and maintenance expenses of the facilities and related debt service of its bonds. The project is not treated as a joint venture by the City since the project is managed and unilaterally controlled by TRA, the City has no equity interest in the project, and the City is not obligated for the repayment of TRA bonds.

d. Water Purchase Contracts

According to the terms of a take-or-pay contract between the City and TRA, the City is entitled to 10.56% of the raw water yield of Lake Joe Pool which yields 15.1 million gallons of water a day. The City is paying for its prorated share of the project over a 50-year amortization period, 10 years from the date the reservoir gates were closed in January 1986. It is estimated that the City's total liability will be approximately \$7,032,000.

A contract with the City of Fort Worth, effective until the year 2031, permits the City to purchase up to 2.5 million gallons of treated water daily.

The City has a 30-year contract with the City of Dallas, which expires in 2012, for the purchase of water. Grand Prairie currently takes up to 33.8 million gallons a day, and pays a fixed demand charge plus a volume charge. The demand charge is based on current maximum demand or the highest demand established during the five preceding years whichever is greater. Thus, even if the City were to stop purchasing water from Dallas, its obligation to pay the demand charge (\$187,263 per million gallons per day) would extend for five years. The maximum may be increased in future years as needed. Grand Prairie has two intake points for City of Dallas water with a contractual right obligating the City of Dallas to meet Grand Prairie's needs. Existing pipelines will provide up to 55 million gallons per day.

e. Wastewater Treatment Contract

The City has a 50 year contract with TRA, which will expire in 2023, for wastewater treatment. The City is billed for its prorated share of total wastewater costs, which was 11.26% during fiscal year 2010. The City must pay its prorated share of the debt service

related to wastewater treatment facilities until the debt matures whether it contributes to flow or not.

f. Master and Other Agreements

The Sports Corporation, Lone Star and Lone Star Jockey Club Development Corp. ("LSJC") entered into an agreement (the "Master Agreement") to design and develop a pari-mutuel horse racetrack (the "Facility"). On October 23, 2002, Lone Star, LSJC, and MEC Lone Star, L.P. ("MEC") entered into an asset purchase agreement whereby MEC agreed to purchase substantially all of the racing assets of Lone Star and LSJC. The Master Agreement between the Sports Corporation, Lone Star, and LSJC was terminated. Lone Star and LSJC assigned to MEC all of their rights and obligations under the lease and certain ancillary agreements with the Sports Corporation. MEC Lone Star currently holds the license to operate the "Class 1" racetrack.

On March 5, 2009, Magna Entertainment Corp (MEC) the parent company of MEC Lone Star Park LP filed for bankruptcy under Chapter 11 federal bankruptcy protection. Subsequently on September 14, 2009 Lone Star filed for bankruptcy protection. Since the bankruptcy filing, Lone Star has been current on all rent payments with the exception of \$5,289 of additional rent that is due the Corporation for September 2009.

On October 23, 2009, an auction for Lone Star was conducted with Global Gaming LSP, LLC (a wholly owned subsidiary of the Chickasaw Nation) winning the auction for \$47 million. Global Gaming is in the process of obtaining a license from the Texas Racing Commission. Once the licensing process is completed, the sale of MEC Lone Star will be completed.

Under the terms of the purchase agreement Global Gaming has agreed to assume the lease agreement between Lone Star and the Corporation. Until then MEC Lone Star will operate under the Chapter 11 bankruptcy protection with DIP financing provided by MEC, Inc. The licensing process is not expected to be completed until sometime in mid 2011.

The City and Texas NextStage, LP ("NextStage") entered into agreements (Development Agreement, Lease Agreements and other ancillary agreements) on January 10, 2001, to design, develop and construct a performance hall (the "Performance Hall"). Construction of the Performance Hall began in July 2000 and was completed in February 2001. Under the agreements, the City purchased the Performance Hall from NextStage for \$15 million with the proceeds from the \$17.9 million TIF tax and tax increment certificate of obligation bond issue in fiscal year 2001. NextStage initially leased the Performance Hall from the City under a 21-year lease. Effective September 18, 2002, Anschutz Texas, L. P. assumed the lease obligations of NextStage and became lessee and operator of the Performance Hall. The lease between the City and Anschutz Texas, L. P. expires January 23, 2023. Monthly lease payments from the lessee of the Performance Hall are used to pay debt service on bonds issued by the City for the purchase of the Performance Hall.

Baseball Stadium Agreements - The Citizens of Grand Prairie approved a 1/8 cent sales tax to build a minor league professional baseball stadium. The City of Grand Prairie (City) and

Grand Prairie Professional Baseball, LP (GPPB) entered into an agreement on June 26, 2007 to develop, construct and operate a minor league professional baseball stadium. This was accomplished through the use of development, lease and sublease agreements. Construction began in July, 2007 and was completed in May of 2008.

Ground Lease - The City entered into a lease agreement with the Sports Corporation for the land on which the stadium was built. The lease runs through June 25, 2036 with an annual base rent of \$50,000.

Stadium Sublease-GPPB and the City entered into a sublease agreement for GPPB to operate the baseball stadium facility. GPPB pays monthly rent of \$16,667 of which one-fourth is for lease of land and three-fourths is for lease of improvements. Additional rent is paid annually and due March 31 of each year. The following schedule determines the additional rent level: 0% of adjusted net income between \$0-\$399,999; 25% of adjusted net income between \$400,000-800,000 and 50% of adjusted net income over \$800,000. This lease agreement expires the earlier of May 15, 2028 or termination of underlying lease.

Subsequent Event for the baseball stadium – On March 15, 2011, City Council unanimously approved the assignment and transfer for the lease of the baseball stadium from GPPB to ISB, Inc.

g. Construction Commitments

The City has several approved outstanding major capital projects as of September 30, 2010. The City's total committed but unexpended expenditures for such authorized capital projects at year-end approximates \$42,956,835. Funding for these contracts will be received through various capital projects funds and enterprise funds.

5. SEGMENT INFORMATION FOR ENTERPRISE FUNDS

The City maintains five enterprise funds for water and wastewater, golf, solid waste, airport and storm water utility activities. Segment information for the non-major enterprise fund with outstanding revenue-backed certificates of obligation debt is as follows:

	I	Municipal Airport	
Condensed statement of net assets:		· mport	
Current assets	\$	2,180,555	
Capital assets		9,108,134	
Total assets		11,288,689	
Current liabilities		452,820	
Long-term liabilities		1,929,556	
Total liabilities		2,382,376	
Net assets invested in capital assets, net of related debt		7,083,134	
Unrestricted net assets		1,823,179	
Total net assets	\$	8,906,313	
Condensed statement of revenue, expense and changes in net assets:			
Sales to customers	\$	1,773,061	
Other revenue		142,120	
Total operating revenue		1,915,181	
Depreciation		422,127	
Other operating expenses		1,491,410	
Total operating expenses		1,913,537	
Investment income		17,034	
Sale of capital assets		(14,549)	
Interest expense		(98,734)	
Total nonoperating revenue (expense)		(96,249)	
Income (loss) before transfers		(94,605)	
Transfers in		1,728,565	
Transfers out		(1,450,571)	
Change in net assets		183,389	
Net assets at the beginning of the year		8,722,924	
Net assets at the end of the year	\$	8,906,313	
Condensed statement of cash flows:			
Net cash provided (used) by:			
Operating activities	\$	425,592	
Noncapital financing activities		277,994	
Capital and related financing activities		(1,978,778)	
Investing activities		1,532,512	
Beginning cash and cash equivalent balances		1,118,927	
Ending cash and cash equivalent balances	\$	1,376,247	

6. SUBSEQUENT EVENTS

On January 18, 2011, the City Council issued:

- \$14,930,000 General Obligation Refunding & Improvement Bonds, Series 2011. The proceeds are to be used to fund \$695,000 of fire and street improvements, and to refund \$14,290,000 General Obligation and Certificate of Obligation Bonds.
- \$6,305,000 Combination Tax & Revenue Certificate of Obligation Bonds, Series 2011. The proceeds are to be used to fund fire and street improvements.
- \$8,940,000 Water & Wastewater System Revenue Refunding Bonds, Series 2011. The proceeds are to be used to refund \$9,500,000 Water & Wastewater System Revenue Bonds.

APPENDIX C

FORMS OF BOND COUNSEL'S OPINIONS

(The Bonds, followed by the Certificates)

(This Page Intentionally Blank)



2200 Ross Avenue, Suite 2800 • Dallas, Texas 75201-2784 *Telephone: 214 855 8000 • Facsimile: 214 855 8200*

[Closing Date]

IN REGARD to the authorization and issuance of the "City of Grand Prairie, Texas, General Obligation Refunding and Improvement Bonds, Series 2011A," dated November 1, 2011, in the principal amount of \$30,115,000 (the "Bonds"), we have examined into their issuance by the City of Grand Prairie, Texas (the "City") solely to express legal opinions as to the validity of the Bonds, the defeasance and discharge of the City's outstanding obligations being refunded by the Bonds and the exclusion of the interest on the Bonds from gross income for federal income tax purposes, and for no other purpose. We have not been requested to investigate or verify, and we neither expressly nor by implication render herein any opinion concerning, the financial condition or capabilities of the City, the disclosure of any financial or statistical information or data pertaining to the City and used in the sale of the Bonds, or the sufficiency of the security for or the value or marketability of the Bonds.

THE BONDS are issued in fully registered form only and in denominations of \$5,000 or any integral multiple thereof (within a maturity). The Bonds mature on February 15 and August 15 in each of the years specified in the ordinance adopted by the City Council of the City authorizing the issuance of the Bonds (the "Ordinance"), unless redeemed prior to maturity in accordance with the terms stated on the Bonds. The Bonds accrue interest from the date, at the rates, and in the manner and interest is payable on the dates, all as provided in the Ordinance.

IN RENDERING THE OPINIONS herein we have examined and rely upon (i) original or certified copies of the proceedings of the City in connection with the issuance of the Bonds, including the Ordinance, the Special Escrow Agreement (the "Escrow Agreement") between the City and The Bank of New York Mellon Trust Company, N.A. (the "Escrow Agent") and a special report of Grant Thornton LLP, Certified Public Accountants (the "Accountants"), (ii) certifications and opinions of officers of the City relating to the expected use and investment of proceeds of the sale of the Bonds and certain other funds of the City and to certain other facts within the knowledge and control of the City, and (iii) such other documentation, including an examination of the Bond executed and delivered initially by the City (which we found to be in due form and properly executed), and such matters of law as we deem relevant to the matters discussed below. In such examinations, we have assumed the authenticity of all documents submitted to us as originals, the conformity to original copies of all documents submitted to us as certified copies and information contained in such certificates.

BASED ON OUR EXAMINATIONS, IT IS OUR OPINION that, under the applicable laws of the United States of America and the State of Texas in force and effect on the date hereof:

1. The Bonds have been duly authorized by the City and, when issued in compliance with the provisions of the Ordinance, are valid, legally binding and enforceable obligations of the City payable from the proceeds of an ad valorem tax levied, within the limitations prescribed by law, upon all taxable property in the City, except to the extent that the enforceability thereof may be affected by bankruptcy, insolvency, reorganization, moratorium, or other similar laws affecting creditors' rights or the exercise of judicial discretion in accordance with the general principles of equity.

95222423.1/11108403

Page 2 of Legal Opinion of Fulbright & Jaworski L.L.P.

Re: "City of Grand Prairie, Texas, General Obligation Refunding and Improvement Bonds, Series 2011A"

2. The Escrow Agreement has been duly authorized, executed and delivered and is a binding and enforceable agreement in accordance with its terms and the outstanding obligations refunded, discharged, paid and retired with the proceeds of the Bonds have been defeased and are regarded as being outstanding only for the purpose of receiving payment from the funds held in a fund with the Escrow Agent, pursuant to the Escrow Agreement and in accordance with the provisions of V.T.C.A., Government Code, Chapter 1207, as amended. In rendering this opinion, we have relied upon the special report of the Accountants as to the sufficiency of cash and investments deposited with the Escrow Agent pursuant to the Escrow Agreement for the purposes of paying the outstanding obligations refunded and to be retired with the proceeds of the Bonds and the interest thereon.

3. Pursuant to section 103 of the Internal Revenue Code of 1986, as amended to the date hereof (the "Code"), and existing regulations, published rulings, and court decisions thereunder, and assuming continuing compliance after the date hereof by the City with the provisions of the Ordinance relating to sections 141 through 150 of the Code, interest on the Bonds for federal income tax purposes (a) will be excludable from the gross income, as defined in section 61 of the Code, of the owners thereof, and (b) will not be included in computing the alternative minimum taxable income of individuals or, except as hereinafter described, corporations. Interest on the Bonds owned by a corporation will be included in such corporations, other than an S corporation, a qualified mutual fund, a real estate mortgage investment conduit, a real estate investment trust, or a financial asset securitization investment trust ("FASIT"). A corporation's alternative minimum taxable income is the basis on which the alternative minimum tax imposed by section 55 of the Code will be computed.

WE EXPRESS NO OPINION with respect to any other federal, state, or local tax consequences under present law or any proposed legislation resulting from the receipt or accrual of interest on, or the acquisition or disposition of, the Bonds. Ownership of tax-exempt obligations such as the Bonds may result in collateral federal tax consequences to, among others, financial institutions, life insurance companies, property and casualty insurance companies, certain foreign corporations doing business in the United States, S corporations with subchapter C earnings and profits, owners of an interest in a FASIT, individual recipients of Social Security or Railroad Retirement Benefits, individuals otherwise qualifying for the earned income tax credit, and taxpayers who may be deemed to have incurred or continued indebtedness to purchase or carry, or who have paid or incurred certain expenses allocable to, tax-exempt obligations.

OUR OPINIONS ARE BASED on existing law, which is subject to change. Such opinions are further based on our knowledge of facts as of the date hereof. We assume no duty to update or supplement our opinions to reflect any facts or circumstances that may thereafter come to our attention or to reflect any changes in any law that may thereafter occur or become effective. Moreover, our opinions are not a guarantee of result and are not binding on the Internal Revenue Service; rather, such opinions represent our legal judgment based upon our review of existing law that we deem relevant to such opinions and in reliance upon the representations and covenants referenced above.



2200 Ross Avenue, Suite 2800 • Dallas, Texas 75201-2784 *Telephone: 214 855 8000 • Facsimile: 214 855 8200*

[Closing Date]

IN REGARD to the authorization and issuance of the "City of Grand Prairie, Texas, Combination Tax and Revenue Certificates of Obligation, Series 2011A," dated November 1, 2011, in the principal amount of \$7,430,000 (the "Certificates"), we have examined into their issuance by the City of Grand Prairie, Texas (the "City") solely to express legal opinions as to the validity of the Certificates and the exclusion of the interest on the Certificates from gross income for federal income tax purposes, and for no other purpose. We have not been requested to investigate or verify, and we neither expressly nor by implication render herein any opinion concerning, the financial condition or capabilities of the City, the disclosure of any financial or statistical information or data pertaining to the City and used in the sale of the Certificates, or the sufficiency of the security for or the value or marketability of the Certificates.

THE CERTIFICATES are issued in fully registered form only and in denominations of \$5,000 or any integral multiple thereof (within a maturity). The Certificates mature on February 15 in each of the years specified in the ordinance adopted by the City Council of the City authorizing the issuance of the Certificates (the "Ordinance"), unless redeemed prior to maturity in accordance with the terms stated on the Certificates. The Certificates accrue interest from the date, at the rates, and in the manner and interest is payable on the dates, all as provided in the Ordinance.

IN RENDERING THE OPINIONS herein we have examined and rely upon (i) original or certified copies of the proceedings of the City in connection with the issuance of the Certificates, including the Ordinance, (ii) certifications and opinions of officers of the City relating to the expected use and investment of proceeds of the sale of the Certificates and certain other funds of the City and to certain other facts within the knowledge and control of the City, and (iii) such other documentation, including an examination of the Certificate executed and delivered initially by the City (which we found to be in due form and properly executed), and such matters of law as we deem relevant to the matters discussed below. In such examinations, we have assumed the authenticity of all documents submitted to us as originals, the conformity to original copies of all documents submitted to us as certified copies and the accuracy of the statements and information contained in such certificates.

BASED ON OUR EXAMINATIONS, IT IS OUR OPINION that, under the applicable laws of the United States of America and the State of Texas in force and effect on the date hereof:

1. The Certificates have been duly authorized by the City and, when issued in compliance with the provisions of the Ordinance, are valid, legally binding and enforceable obligations of the City, payable from an ad valorem tax levied, within the limits prescribed by law, upon all taxable property in the City, and are additionally payable from and secured by a limited pledge of the Net Revenues (as defined in the Ordinance) of the City's Waterworks and Sewer System in the manner and to the extent provided in the Ordinance, except to the extent that the enforceability thereof may be Page 2 of Legal Opinion of Fulbright & Jaworski L.L.P.

Re: "City of Grand Prairie, Texas, Combination Tax and Revenue Certificates of Obligation, Series 2011A"

affected by bankruptcy, insolvency, reorganization, moratorium, or other similar laws affecting creditors' rights or the exercise of judicial discretion in accordance with the general principles of equity.

2. Pursuant to section 103 of the Internal Revenue Code of 1986, as amended to the date hereof (the "Code"), and existing regulations, published rulings, and court decisions thereunder, and assuming continuing compliance after the date hereof by the City with the provisions of the Ordinance relating to sections 141 through 150 of the Code, interest on the Certificates for federal income tax purposes (a) will be excludable from the gross income, as defined in section 61 of the Code, of the owners thereof, and (b) will not be included in computing the alternative minimum taxable income of individuals or, except as hereinafter described, corporations. Interest on the Certificates owned by a corporation will be included in such corporation's adjusted current earnings for purposes of calculating the alternative minimum taxable income of such corporations, other than an S corporation, a qualified mutual fund, a real estate mortgage investment conduit, a real estate investment trust, or a financial asset securitization investment trust ("FASIT"). A corporation's alternative minimum taxable income is the basis on which the alternative minimum tax imposed by section 55 of the Code will be computed.

WE EXPRESS NO OPINION with respect to any other federal, state, or local tax consequences under present law or any proposed legislation resulting from the receipt or accrual of interest on, or the acquisition or disposition of, the Certificates. Ownership of tax-exempt obligations such as the Certificates may result in collateral federal tax consequences to, among others, financial institutions, life insurance companies, property and casualty insurance companies, certain foreign corporations doing business in the United States, S corporations with subchapter C earnings and profits, owners of an interest in a FASIT, individual recipients of Social Security or Railroad Retirement Benefits, individuals otherwise qualifying for the earned income tax credit, and taxpayers who may be deemed to have incurred or continued indebtedness to purchase or carry, or who have paid or incurred certain expenses allocable to, tax-exempt obligations.

OUR OPINIONS ARE BASED on existing law, which is subject to change. Such opinions are further based on our knowledge of facts as of the date hereof. We assume no duty to update or supplement our opinions to reflect any facts or circumstances that may thereafter come to our attention or to reflect any changes in any law that may thereafter occur or become effective. Moreover, our opinions are not a guarantee of result and are not binding on the Internal Revenue Service; rather, such opinions represent our legal judgment based upon our review of existing law that we deem relevant to such opinions and in reliance upon the representations and covenants referenced above.

Financial Advisory Services Provided By

